

VEDANTA LIMITED RR Donnelley ProFile 11.6 HKR nakpj0ma 23-Jun-2015 08:48 EST 942837 TX 1 1*

HTM IFV

Page 1 of 1

UNITED STATES SECURITIES AND EXCHANGE COMMISSION

SNG

FORM 6-K

Washington, D.C. 20549

Form 6-K

Report of Foreign Private Issuer Pursuant to Rule 13a-16 or 15d-16 of the Securities Exchange Act of 1934

For the month of June 2015

Commission File 001 — 33175

Vedanta Limited (formerly Sesa Sterlite Limited)

(Exact name of registrant as specified in the charter)

Sesa Ghor 20, EDC Complex, Patto Panaji, Goa – 403 001, India (Address of principal executive offices)

Indicate by check mark whether the registrant files or will file annual reports under cover Form 20-F or Form 40-F.			
Form 20-F	×	Form 40-F □	
Indicate by check mark if the registrant is submitting the Form 6-K in paper as permitted by Regulation S-T Rule 101(b)(1): □			
Indicate by check mark if the registrant is submitting the Form 6-K in paper as permitted by Regulation S-T Rule 101(b)(7): □			



 VEDANTA LIMITED
 RR Donnelley ProFile
 hkrdoc1 11.6
 HKR nakpj0ma
 23-Jun-2015 08:48 EST
 942837 TX 2
 1*

 FORM 6-K
 SNG
 HTM IFV
 0C

Page 1 of 1

Table of Contents

Vedanta Limited

Other Events

Sesa Sterlite Limited (the Company) distributed the Company's Annual Report to Shareholders for the fiscal year ended March 31, 2015 (the Annual Report).

Exhibits

99.1 Annual Report to Shareholders for the fiscal year ended March 31, 2015.



 VEDANTA LIMITED
 RR Donnelley ProFile
 \$\frac{965214AM023466}{11.6.19}\$ HKR fooed0sg
 26-Jun-2015 08:16 EST
 942837 TX 3
 2*

 FORM 6-K
 SNG
 HTM ESS
 00

Page 1 of 1

Pursuant to the requirements of the Securities Exchange Act of 1934, the registrant has duly caused this report to be signed on its behalf by the undersigned, thereunto duly authorized.

Date: June 26, 2015

VEDANTA LIMITED

By: /s/ Rajiv Choubey Name: Rajiv Choubey Title: Company Secretary



VEDANTA LIMITED 23-Jun-2015 19:18 EST 942837 EX99_1 1 RR Donnelley ProFile HKR molir0ma hkrdoc1 11.6.19 HTM ESS 00 Page 1 of 1 FORM 6-K 00 SNG

Exhibit 99.1

We are Vedanta

Vedanta Limited Annual Report 2014-15



VEDANTA LIMITED RR Donnelley ProFile hkrdoc1 11.6.19 HKR barcj0ma 24-Jun-2015 01:38 EST 942837 EX99_1 2 5
FORM 6-K SNG HTM ESS 0

Page 1 of 1

Vedanta Limited (formerly Sesa Sterlite Ltd. / Sesa Goa Ltd.) is a global diversified natural resources company with operations across zinc, lead, silver, oil & gas, iron ore, copper, aluminium and commercial power.

The name change from Sesa Sterlite Limited to Vedanta Limited positions us as a united and aligned identity, strengthening the linkage between our global businesses and communities.

The refreshed logo signifies Vedanta's approach to the triple bottom line that focuses on People, Planet and Prosperity. A leaf, an unmistakable 'symbol of life', which has now been included in the Vedanta globe and the new colour 'green', symbolise Vedanta's ethical credentials. The colour 'blue', reflects Vedanta's distinct virtues of integrity and professionalism.

Our assets

O&G Oil & Gas

- Cairn India is one of India's largest private sector oil and gas companies
- Interest in seven blocks in India, and one each in Sri Lanka and South Africa
- Contributes ~27% of India's domestic crude oil production

ZLS Zinc-Lead-Silver

- Zinc operations in India, Namibia, South Africa and Ireland
- India's largest and world's second largest zinc miner
- Operators of the world's largest zinc mine at Rampura Agucha, India
- One of the largest silver producers globally with an annual capacity of 16 moz

Fe Iron Ore

- Operations in India and Liberia
- Goa iron ore exported and Karnataka iron ore sold domestically
- Large iron ore deposit in Liberia

Cu Copper

- Smelting and mining operations across India and Australia
- Largest custom copper smelter and copper rod producer in India

Al Aluminium

- The largest aluminium producer in India with a capacity of 2.3 mtpa
- Strategically located large-scale assets with integrated power from captive power plants in Indian states of Chhattisgarh and Odisha

Pwr Power

- 3.2 GW of commercial power generation capacity
- Largest supercritical unit in India operational at Talwandi Sabo power plant
- One of the largest producers of wind power in India



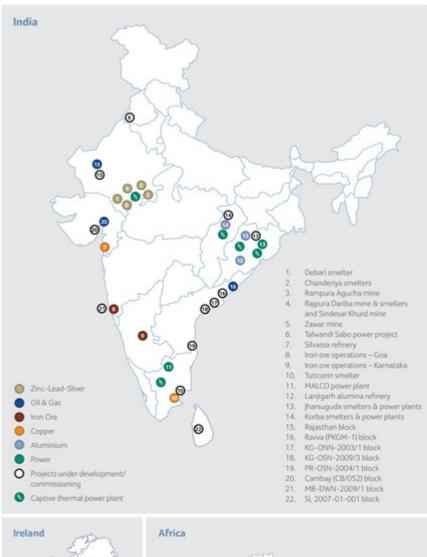
VEDANTA LIMITED 24-Jun-2015 01:38 EST RR Donnelley ProFile hkrdoc1 11.6.19 HKR barcj0ma 942837 EX99 FORM 6-K stamp006 SNG

HTM ESS 00

Page 1 of 1

260

Our presence









Contents

Company	Overview
Company	Overview

Vedanta at a Glance	2
FY 2014-15 in Review	4
Essential to Transforming India	6
Chairman's Statement	10
Chief Executive Officer's Statement	12
Business Model	14
Strategic Framework	16
Key Performance Indicators	18
Profiles of the Board of Directors	20
Profiles of the Executive Committee	22
Management Review	
Market Overview	24
Management Discussion and Analysis	24 26
Financial Review	46
Principal Risks and Uncertainties	48
Sustainability Development Review	56
Business Responsibility Report	59
1 3 1	
Statutory Reports	
• •	74
Statutory Reports Directors' Report Report on Corporate Governance	74 116
Directors' Report	
Directors' Report Report on Corporate Governance Financial Statements	
Directors' Report Report on Corporate Governance Financial Statements Standalone	116
Directors' Report Report on Corporate Governance Financial Statements Standalone Independent Auditors' Report	116
Directors' Report Report on Corporate Governance Financial Statements Standalone Independent Auditors' Report Balance Sheet	116 139 142
Directors' Report Report on Corporate Governance Financial Statements Standalone Independent Auditors' Report Balance Sheet Statement of Profit and Loss	116 139 142 143
Directors' Report Report on Corporate Governance Financial Statements Standalone Independent Auditors' Report Balance Sheet	139 142 143 144
Directors' Report Report on Corporate Governance Financial Statements Standalone Independent Auditors' Report Balance Sheet Statement of Profit and Loss Cash Flow Statement Notes	116 139 142 143
Directors' Report Report on Corporate Governance Financial Statements Standalone Independent Auditors' Report Balance Sheet Statement of Profit and Loss Cash Flow Statement Notes Consolidated	139 142 143 144 146
Directors' Report Report on Corporate Governance Financial Statements Standalone Independent Auditors' Report Balance Sheet Statement of Profit and Loss Cash Flow Statement Notes Consolidated Independent Auditors' Report	139 142 143 144 146
Directors' Report Report on Corporate Governance Financial Statements Standalone Independent Auditors' Report Balance Sheet Statement of Profit and Loss Cash Flow Statement Notes Consolidated Independent Auditors' Report Balance Sheet	139 142 143 144 146
Directors' Report Report on Corporate Governance Financial Statements Standalone Independent Auditors' Report Balance Sheet Statement of Profit and Loss Cash Flow Statement Notes Consolidated Independent Auditors' Report Balance Sheet Statement of Profit and Loss Statement Auditors' Report Statement of Profit and Loss	139 142 143 144 146 194 200 201
Directors' Report Report on Corporate Governance Financial Statements Standalone Independent Auditors' Report Balance Sheet Statement of Profit and Loss Cash Flow Statement Notes Consolidated Independent Auditors' Report Balance Sheet	139 142 143 144 146

Online annual report ar2015.vedantalimited.com

Salient features of Financial

Statement of Subsidiaries/ Associated/Joint Ventures



VEDANTA LIMITED 23-Jun-2015 23:09 EST 942837 EX99_1 4 RR Donnelley ProFile hkrdoc1 11.6.19 HKR ferne0ma HTM ESS 00 Page 1 of 1 FORM 6-K SNG

Vedanta Limited (formerly known as Sesa Sterlite Ltd. / Sesa Goa Ltd.)

Annual Report 2014-15

Vedanta at a Glance

~27% contribution to India's Crude oil	O&G	ZLS
production	Oil & Gas	Zinc-Lead-Silver
78%	see page 30-32	see page 33-36
market share in India's Zinc industry	Businesses	Businesses
48%	Cairn India	Zinc India (HZL) Zinc International
market share in India's Aluminium	Production volume	
industry	212 kboepd	Production volume 887 kt
34%	EBITDA	312 kt
market share in India's Copper industry	₹ 8,659 Crore	EBITDA
	Cost curve position	₹ 7,258 Crore
_	1st Quartile	₹ 1,082 Crore
₹ 171 Cr		Contamo a siting
invested in social initiatives	R&R Life	Cost curve position 1st Quartile
	15+ years	2nd Quartile
69,000		(
employees (direct and indirect)		R&R Life
		25+ years
₹ 27,900 Cr		20+ years
paid to the exchequer		



VEDANTA LIMITED 942837 EX99_1 5 RR Donnelley ProFile HKR aquim0ma 24-Jun-2015 08:41 EST hkrdoc1 11.6.19 FORM 6-K rupee10 HTM ESS 00 Page 1 of 1 SNG

Company Overview Management Review Statutory Financial We are Vedanta Reports Statements

Vedanta Limited

Listed on BSE, NSE, NYSE (ADRs)

Fe	Cu	Al	Pwr
Iron Ore	Copper	Aluminium	Power
see page 37-38	see page 39-40	see page 41-43	see page 44-45
Businesses India Iron Ore Operations and Liberia Iron Ore Project	Businesses Tuticorin smelter, India Copper Mines of Tasmania (under care and	Businesses BALCO Jharsuguda and Korba Smelters, Lanjigarh Alumina Refinery	Businesses MALCO, HZL Wind Power, Jharsuguda and Talwandi Sabo Power Plants
Production volume ¹ 0.6 mt	maintenance) Production volume	Production volume Aluminium 877 kt	Power sales 9,859 million Kwh
EBITDA ₹ 135 Crore	Copper Cathodes 362 kt	Alumina 977 kt EBITDA	EBITDA ₹ 873 Crore
Cost curve position 1st Quartile	EBITDA ₹ 1,636 Crore	₹ 2,517 Crore	873 Crore
R&R Life ² 20+ years	Cost curve position 2nd Quartile	Cost curve position 2nd Quartile	
 Production at Karnataka suspended until December 2013 and suspended for the full financial year at Goa. Excluding Liberia. 			



 VEDANTA LIMITED
 RR Donnelley ProFile
 hkrdoc1 11.6.19
 HKR barcj0ma
 24-Jun-2015 04:18 EST
 942837 EX99_1 6
 6

 FORM 6-K
 SNG
 rupee8
 HTM ESS
 0

Dana 1 of 1

age 1 of 1

Vedanta Limited (formerly known as Sesa Sterlite Ltd. / Sesa Goa Ltd.)

Annual Report 2014-15

FY 2014-15 in Review

Vedanta has produced a robust set of results in a volatile market and the fundamentals of our business remain strong.

Group highlights

Financial Highlights

- Revenue at ₹73,364 Crore
- EBITDA at ₹ 22,226 Crore; EBITDA margin of 41%
- Attributable pre-exceptional PAT at ₹ 5,060 Crore
- Gross debt reduced by ₹2,814 Crore during the year, Cash & Cash equivalents of over ₹46,200 Crore
- Free Cash Flow post capex of ₹ 3,425 Crore
- Contribution of ₹27,900 Crore to the Indian exchequer during the year, in the form of taxes, duties, royalties and profit petroleum
- Exceptional items includes a one-time non cash impairment charge of ₹ 19,956 Crore largely relating to Cairn India acquisition goodwill and the Sri Lanka Block on account of a steep fall in crude oil prices
- Final dividend of ₹ 2.35 per share, taking the total dividend to ₹ 4.10 per share

Business Highlights

- Record full-year mined metal production at Zinc India; better positioned for underground transition
- Copper India: Record production
- Record full year Aluminium and Alumina production; started new Jharsuguda-II and Korba-II smelters
- Recommenced Iron ore production at Karnataka; final approval awaited at Goa; record annual production of Pig Iron
- Iron ore export duty in India reduced from 30% to 10% for less than 58% Fe iron ore, effective from June 1, 2015
- Oil & Gas production normalised after the planned shutdown in Q2 FY 2014-15



VEDANTA LIMITEDRR Donnelley ProFilehkrdoc1
11.6.19HKR aquim0ma24-Jun-2015 08:41 EST942837 EX99_1 713FORM 6-KSNGrupee12HTM ESS00
Page 1 of 1

We are Vedanta	Company Management Statutory Financial Overview Review Reports Statements
₹73,364 Cr Revenue	My vision for the future is to continue to strive hard to fulfil Vedanta's potential and contribute to the growth of the world's
₹ 22,226 Cr EBITDA	largest democratic nation, economically, socially and sustainably. We are working with our employees, communities, Government of India and the State governments to support India's exponential growth. The election of a new government
66% Copper equivalent growth expected in the near term	in India has indeed had a positive impact on the business environment we operate in and we are enthused by the transformation we are witnessing. I am sure the country will benefit from the progressive reforms being proposed by the government.
2.8 Mn People have benefited through community development programmes	Navin Agarwal, Chairman

Awards

Vedanta Limited declared the Best Diversified Exporter at ECGC - Dun & Bradstreet Awards. Public Relations Council of India (PRCI) conferred multiple awards to Cairn India at the 9th Global Communication Conclave 2015, including the Crystal Award for In House Magazine, Crystal Award for the Creative Logo of the year, Bronze Award for various corporate publications and the Bronze Award for the 'Fuel for Change' corporate advertising campaign. PRCI also inducted Mr. Arun Arora, Head Communications in the prestigious Hall of Fame Group.

Times of India awarded Hindustan Zinc social media campaigns Khushi, Sakhi and Maryadaa the 'SAP ACE 2014 Award'.



24-Jun-2015 04:01 EST 942837 EX99 **VEDANTA LIMITED** RR Donnelley ProFile HKR pf_rend FORM 6-K

SNG

HTM ESS

Page 1 of 1

Vedanta Limited (formerly known as Sesa Sterlite Ltd. / Sesa Goa Ltd.)

Annual Report 2014-15

Essential to Transforming India

In 2014, the Indian Government launched a major national campaign, 'Make in India', to encourage companies to manufacture in India. The initiative is focused on 25 sectors of the economy and aims to create jobs and enhance skills.

Fe Iron Ore

Iron ore, a key ingredient in steel making, is expected to benefit from increased demand in India as a result of higher consumption of consumer durables and the Government's target to increase steel production to 300 mt by 2025 to match India's growing infrastructure needs. Vedanta has a large iron ore mine in Goa and Karnataka and a pig iron plant in Goa. It is a major supplier to the domestic market with the Goa iron ore mine also serving the Chinese and Japanese export markets.

see page 37-38

391mt

reserves and resources in Goa and Karnataka

Al Aluminium

Due to Aluminium's light weight and low cost, the metal is increasingly used in residences, buildings, automobiles and appliances. Aluminium demand is increasing in India boosted by increased investment in infrastructure, power and transportation. In addition to aluminium ingots, Vedanta also produces a wide range of value-added products and aluminium alloys with huge potential in aerospace and defence industries.

see page 41-43

A record

1mt

produced at Vedanta's Alumina refinery



VEDANTA LIMITED RR Donnelley ProFile HKR aquim0ma 24-Jun-2015 08:41 EST 942837 EX99_1 9 hkrdoc1 11.6.19 FORM 6-K HTM ESS SNG 00 Page 1 of 1 Company Management Statutory Financial We are Vedanta Overview Review Reports Statements **Pwr Power** The availability of power in India is increasing, but demand outstrips supply leading to a substantial power shortage. Around 280 million people in India do not have electricity connections and the Government aims to supply power to all homes by 2019. Vedanta is one of India's largest private sector power generators. see page 44-45

8.7GW

Power generation capacity at Vedanta



 VEDANTA LIMITED
 RR Donnelley ProFile
 hkrdoc1 11.6.19
 HKR pf_rend
 24-Jun-2015 03:51 EST
 942837 EX99_1 10
 8

 FORM 6-K
 SNG
 HTM ESS
 0

Page 1 of 1

Vedanta Limited (formerly known as Sesa Sterlite Ltd. / Sesa Goa Ltd.)

Annual Report 2014-15

Essential to Transforming India

The new Indian Government has a mandate for economic growth and job creation. As a local resources company Vedanta can play a key role in supporting these reforms.

ZLS Zinc-Lead-Silver

Galvanising accounts for more than 75% of zinc demand in India. The Indian Government's focus on infrastructure projects, such as upgrading railway stations, building new airports and roads; developing 100 smart cities; rural electrification projects and investment in transmission corridors will all boost the country's zinc requirements. Vedanta is the leading producer of zinc in India with a 78% share of the domestic market.

see page 33-36

78% market share in India



VEDANTA LIMITEDRR Donnelley ProFilehkrdoc1 11.6.19HKR aquim0ma24-Jun-2015 08:41 EST942837 EX99_1 118FORM 6-KSNGHTM ESS0

Page 1 of 1

We are VedantaCompany OverviewManagement OverviewStatutory ReportsFinancial Reports

O&G Oil & Gas

Oil and Gas contribute to approximately 37% of India's primary energy consumption and the demand continues to rise, with ~77% of requirement being imported. Vedanta operated ~27% of India's domestic crude oil production in FY 2014-15 and is well-positioned to reduce the country's energy import burden.

see page 30-32

27%

of India's domestic crude oil produced by Vedanta

Cu Copper

Copper demand in India is expected to grow at 9 - 10%, ahead of economic growth in India. Vedanta can contribute by ensuring the availability of the right quality of copper to the manufacturing sector. Currently, Vedanta not only serves over 800 small and medium enterprises (SMEs) in the downstream industry for the critical electrical sector, but is also the major supplier of copper to the country's defence sector.

see page 39-40

800SMEs

in India are supplied copper by Vedanta



VEDANTA LIMITEDRR Donnelley ProFilehkrdoc1 11.6.19HKR pf_rend24-Jun-2015 03:51 EST942837 EX99_1 1212FORM 6-KSNGrupee10HTM ESS0

Page 1 of 1

Vedanta Limited (formerly known as Sesa Sterlite Ltd. / Sesa Goa Ltd.)

Annual Report 2014-15

Chairman's Statement

At Vedanta, creating sustainable, long-term value for our stakeholders is through our core assets; our people.

Dear Shareholders,

Vedanta has grown at a rapid pace in the last decade and is poised to maintain industry-leading growth rates as our capacities in Aluminium, Power, Iron ore, Zinc and Silver ramp up. Our commitment is to deliver excellence and create greater value for all our stakeholders, while our strategic priorities remain unchanged. Reflecting on another productive year, we are well-positioned to capitalise on India's abundant natural resource opportunities.

The sector witnessed a challenging and volatile year with unprecedented decline in prices of oil and iron ore, though zinc and aluminium prices were relatively more resilient. The substantial drop in oil prices during the year has led to a one-time, non-cash impairment charge of acquisition goodwill largely relating to the oil and gas business of ₹ 19,956 Crore. This is reflecting the reality of oil prices today and doesn't affect our strategy in anyway. Our diversified portfolio of businesses continues to remain fundamentally strong and structurally low cost. The Company has implemented a series of cost-effective measures to maintain financial strength, while preserving a strong resource position and a portfolio of assets with attractive long-term growth prospects.

Vedanta's strategy has been to vastly enhance India's existing resources and to invest in exploration to drive long-term value with technological advancements and its world-class team of professionals.

We continue to take significant steps to further augment the rich heritage of Vedanta and strategically position our operations to facilitate economic growth of our communities. Sesa Sterlite Limited renamed Vedanta Limited, is a significant step to align the group identity, strengthening the linkage between our global businesses, stakeholders and communities.

My vision for the future is to continue to strive hard to fulfil Vedanta's potential and contribute to the growth of the world's largest democratic nation, economically, socially and sustainably. We are working with our employees, communities, Government of India and the State governments to support India's exponential growth.

The election of a new government in India has indeed had a positive impact on the business environment we operate in and we are enthused by the transformation we are witnessing under the leadership of Hon'ble Prime Minister Shri Narendra Modi. I am sure the country will benefit from the progressive reforms being proposed by the Government.



24-Jun-2015 08:41 EST **VEDANTA LIMITED** RR Donnelley ProFile HKR aguim0ma FORM 6-K

SNG

Management Statutory Company Financial We are Vedanta Overview Review Reports Statements

In FY 2014-15, Vedanta contributed ₹27,900 Crore, making us one of the largest corporate contributors to the Indian exchequer. Vedanta is also one of the largest employers in India and empowers and supports the communities it operates in, through its CSR activities.

We believe that the destinies of India and Vedanta are closely interwoven. India has been steadily strengthening its position on the global map with a promise of socio-economic development. So has Vedanta with its ability and commitment to develop India's richly-endowed natural resources that can fuel the country's future growth and raise the living standards of its 1.2 billion people.

At Vedanta, creating sustainable, long-term value for our stakeholders is through our core assets; our people. We have a global team of professionals, and they collectively drive excellence, led by our newly appointed CEO, Tom Albanese. Tom has held leadership roles in global organisations and his dedication, knowledge and leadership is an inspiration to his peers in the mining industry. I am confident of his role in consolidating our strengths and creating more opportunities for a sustainable value.

While we made substantial progress in improving safety in the Group this year, I am saddened that we still experienced five fatalities. Our efforts to deliver our core value of Zero Harm remain a key priority. Our commitment to Zero Harm environment is extended to the communities in which we have our operations. We are also focused to do more than what the law mandates to sustain our 'Licence to operate'.

Vedanta as a caring organisation emphasises on extensive community engagements. We are committed to complete transparency. Our principles of community dialogue and mutual respect entail taking prior informed consent to access natural resources. Our community investment is ₹ 171 Crore this year, providing support for schools, hospitals, health centres and farmers hence, benefiting about 2.8 million people globally.

We recognise that diversity is a social and business imperative. We are committed to increase our gender diversity by setting a target of 15% women in key executive roles and workforce, building on the strong management team, with diverse backgrounds we have today.

Ms. Anuraddha Dutt was recently welcomed to the Vedanta Board as a Non-Executive Director. Through her commitment and passion for law, she has earned a reputation as a prominent member of the legal community in India. Her appointment will bring in diversity in thought, knowledge and perspective to further help the Board in discharging its responsibility and meeting the expectations of our stakeholders. She is the second woman member inducted into the Vedanta Board.

In 2014, we lost our board member, Mr. Gurudas Kamat. Mr. Kamat was a valued and respected member of the team, contributing significantly to the Company as a board member. We will greatly miss his guidance and wisdom.

And finally, I would like to thank our energetic and hardworking Vedanta team - I am amazed at what we have achieved over the past years and their contribution is immense. Together we have created a value-based and empowered organisation that is well-positioned for the next stage of its growth. I'd also like to acknowledge all my fellow directors for their sound guidance and contribution.

Let me conclude by sharing Shakespeare's quote, "It is not in the stars to hold our destiny but in ourselves".

So let's build our destiny and let's build our nation, together.

Navin Agarwal Chairman

Our diversified portfolio of businesses continues to remain fundamentally strong and structurally low cost



 VEDANTA LIMITED
 RR Donnelley ProFile
 hkrdoc1 11.6.19
 HKR pf_rend
 24-Jun-2015 04:04 EST
 942837 EX99_1 14
 0

 FORM 6-K
 SNG
 HTM ESS
 0

Page 1 of 1

Vedanta Limited (formerly known as Sesa Sterlite Ltd. / Sesa Goa Ltd.)

Annual Report 2014-15

Chief Executive's Statement

Maintaining our licence to operate is at the heart of our strategy.

We have continued to focus on improving our operational performance and enhancing production, delivering record volumes of zinc, copper and aluminium, and generating positive free cash flow in the volatile commodity markets. Safety remains a top priority and although fatalities have dropped, more remains to be done.

At the end of my first year as Chief Executive, I am pleased with the progress we have made against the key operational priorities I set last year and the continued momentum of the Company towards its strategic objectives, against the backdrop of volatile global commodity markets.

Progress against operational priorities

The highlights for the year include the ramping up of our world-class aluminium assets to record production levels, following approximate US\$ 8 billion investment programme in the last few years. We are now well positioned for an accelerated growth in 2016 with progressive ramp up of the new smelters at Korba and Jharsuguda. The total mined metal production for zinc and lead also hit a historic high, supported by strong performance of the Rampura Agucha mine, which is the largest and one of the lowest cost zinc mines in the world. The year also saw significant progress being made in development of underground mines at Rampura Agucha and Sindesar Khurd (SK). Our oil and gas business delivered a robust performance in Rajasthan as expected and strong contributions came from offshore assets. The business will now reap the benefits from the high impact Enhanced Oil Recovery (EOR) project. Looking ahead, increasing gas production in the Raageshwari Deep Gas field and development at Barmer Hill, will continue to provide us with growth options.

Our copper smelter in India recorded the highest-ever production and the best-in-class operational efficiencies during the year. It was however disappointing that iron ore mining at Goa did not resume last year, though this has had less of a material impact due to decline in the iron ore prices globally. We have made some progress on this front during the year. Mining in Karnataka resumed in February 2015 and we have been allocated interim capacity of 5.5 mt of saleable ore in Goa, where mining is expected to recommence post the monsoon season, after receipt of the remaining approvals from the Government. Export duty has been reduced to 10% for lower grade iron ore products; this is an encouraging move towards resumption of mining operation, though at current low seaborne prices, we have a lot of work to do to ensure our costs are below our net realised prices.



VEDANTA LIMITEDRR Donnelley ProFilehkrdoc1
11.6.19HKR aquim0ma24-Jun-2015 08:41 EST942837 EX99_1 1514FORM 6-KSNGrupee10HTM ESS00

Page 1 of 2

We are VedantaCompany OverviewManagement OverviewStatutory ReportsFinancial Reports

Market environment

The volatility of global commodity prices has dampened our financial results, particularly the lower oil prices, and this has slowed down the pace of our deleveraging programme. That said, I was pleased to see reduction in our gross debt despite lower oil prices.

Recognising the current commodity environment, we are implementing a series of initiatives to reduce capital and operating costs across all our businesses, to maintain financial strength and a strong balance sheet.

Despite today's volatile and weak commodity markets, looking forward we see demand and supply rebalancing with more robust pricing as a consequence. China's slowdown is moving to a more sustainable level of growth and Vedanta's position as low cost operator of long-life mines will serve it well, as global demand returns to more normal levels.

As a non-Indian, I had the privilege of being in India during the election campaign and I continue to have great expectations that the new government will get India's economy up and running, in contrast to the slowdown in China and stagnation in Europe. We are seeing progress on coal and energy polices and clarity on iron ore mining, which is encouraging for the sector. The step towards auction of coal blocks, which we participated in, is a critical part of the journey to make India self-sufficient in coal. Today, India is one of the largest importers of coal, despite its huge reserves, and coal must be a key feature of the Government's energy strategy.

Licence to operate

Safety has been a key priority at Vedanta as it is a weak link in our otherwise robust sustainability programme. The best businesses are the safest businesses and there has been a marked improvement in our results this year. Although I am encouraged by our progress, I am saddened by our five fatalities and there remains much more to do on our journey towards our 'Zero Harm' target. We are focused on raising the levels of safety consciousness across the Group and ensuring that we invest more in safety management alongside raising standards, expectations and accountabilities.

This year we have made great strides in water and energy management with various improvement initiatives including enhanced operating efficiencies resulting in large water and energy savings.

Maintaining our licence to operate is at the heart of the Group's strategy and essential for our access to resources, people and capital. I am a firm believer that being a responsible miner is critical to a sustainable future and our corporate social responsibility (CSR) programme must be world-class.

Our long-term success is partly attributable to our core facilities; people, performance and innovation are all equally important.

It is critical to our success that we have the highest quality of workforce and I have been incredibly impressed by the professional capability and leadership ability demonstrated by our employees - from our recent graduates to our senior executives. We have set up an innovation task force as part of our drive to encourage innovation across our business units. This includes the engineers within the Group and will extend to universities and other avenues. We have also invigorated the initiatives for developing high potential talents through "ACT UP" and Leaders Connect Programmes, to create leadership succession in all levels across the organisation.

Progress against strategic priorities

Our key strategic priorities remain unchanged. We have ramped up production and optimised opex and capex across our businesses and reduced gross debt by ₹ 2,814 Crore in FY 2014-15. We continue to focus on optimising our assets, maintaining positive free cash flows, efficiently refinancing upcoming maturities and deliver on our priority of deleveraging. The long-life nature of our resource base underpins our track record of adding more to our reserves and resources (R&R) than we extract and we continue to use our exploration skills to expand the potential of our ore bodies and petroleum reservoirs going forward.

I acknowledge shareholder feedback that we need to simplify Vedanta's group structure and we intend to put greater focus on this in the coming year to make Vedanta easier to understand and more attractive to invest in.

Looking forward

There is much to do on the operational front in FY 2015-16; to move aluminium above its current operating level of 38% of capacity, secure a local source of bauxite for our refineries and smelters, restart iron ore mining in Goa, and ensure our oil and gas business is positioned for robust performance notwithstanding weak oil prices. We need to continue strengthening our balance sheet through further deleveraging and delivering a simpler corporate structure.

We will continue to have relentless focus on costs alongside rising capacity utilisation thus driving value growth. Looking forward over the next few years, we expect the worst of the sector oversupply to be behind us and Vedanta will be well positioned to take advantage of future growth in India and globally, as a premier developer and innovator of choice. This will position the Company and its shareholders for a long period of profitable value creation.



VEDANTA LIMITED 24-Jun-2015 08:41 EST RR Donnelley ProFile hkrdoc1 11.6.19 HKR aquim0ma 942837 EX99 1 15 FORM 6-K SNG HTM ESS

Page 2 of 2

In my first year as CEO, I have been struck by the sheer breadth and depth of our community development initiatives. We have very strong CSR programmes around child care, health and education, water, sanitation, livelihood and the empowerment of women. The sector is now increasingly seeing ethics and integrity overlapping with the sustainable development agenda, and so we have added Strategic Communication as a fourth pillar to our sustainability model, to ensure transparent dialogue with our stakeholders. It is our intent to match our strong CSR efforts with an equally strong community engagement programme. This includes our commitment to only operate with the consent of local community.

Tom Albanese Chief Executive Officer



VEDANTA LIMITEDRR Donnelley ProFilehkrdoc1 11.6.19HKR albaa1ma24-Jun-2015 11:36 EST942837 EX99_1 1614FORM 6-KSNGHTM ESS0

Page 1 of 1

Vedanta Limited (formerly known as Sesa Sterlite Ltd. / Sesa Goa Ltd.)

Annual Report 2014-15

Business Model

What we do and how we add value

Vedanta operates across the value chain, undertaking exploration, asset development, extraction, processing and value addition with a primary focus on upstream operations. We capitalise on our strategic capabilities to create value for all our stakeholders: our shareholders; our employees; our customers and the communities where we operate.

We focus on maximising returns from our long-life, low cost, scalable assets where we are now delivering strong free cash flows from a well-invested asset base. We are committed to sustainable development in all aspects of our business with a well-developed sustainability framework, which underpins everything that we do.

	Exploration & Appraisal	Asset Development
Value Generation	We invest in growing our existing assets and have an excellent track record of extending mine and reservoir life wherever possible.	We develop world-class assets investing in latest technologies, productivity and focusing on continuous improvement to optimise cost and enhance access to markets.
Licence to Operate	We invest in local infrastructure and water supplies to the benefit of local businesses and communities.	Growing our assets generates direct and indirect employment through sourcing of local labour, goods and services.



VEDANTA LIMITED 24-Jun-2015 08:41 EST 942837 EX99_1 17 RR Donnelley ProFile hkrdoc1 11.6.19 HKR aquim0ma FORM 6-K 00

SNG

HTM ESS 00 Page 1 of 1

Management Review Statutory Reports Company Overview Financial We are Vedanta Statements

Extraction	Processing & Value addition	End of Life restoration
We operate low cost mines and oil and gas fields leveraging our diverse portfolio to optimise production across commodity cycles, and capitalise on our strong position in India and our proximity to emerging markets.	We focus on operational excellence and high asset utilisation to deliver top quartile cost performance and strong cash flow, selectively converting some of our primary metals into higher margin products, such as sheets, rods, bars, rolled products in our aluminium, copper and zinc businesses.	We manage our long-life mines and assets to deliver value across the life cycle and return them back to a natural state after the end of their useful life.
Moving into full production generates value for all stakeholders: • We provide personal development, training and healthcare for employees • We invest in community initiatives around our assets • We initiate environment projects to minimise the impact of our operations and		We work closely with local communities and regional governments to rehabilitate our mines and restore the natural habitat.
 increase bio-diversity We develop close relationships with customers and suppliers We generate a consistent dividend stream for shareholders and significant tax contributions to host governments 		



 VEDANTA LIMITED
 RR Donnelley ProFile
 hkrdoc1 11.8.19
 HKR pf_rend
 24-Jun-2015 04:04 EST
 942837 EX99_1 18
 10*

 FORM 6-K
 SNG
 stamp021a stamp021a stamp021b stamp0 stamp0 stamp0 stamp0 stamp0 stamp0 stamp0 stamp0
 HTM ESS
 OC

Page 1 of 1

Vedanta Limited (formerly known as Sesa Sterlite Ltd. / Sesa Goa Ltd.)

Annual Report 2014-15

Strategic Framework

Our strategy

To deliver growth, long-term value and sustainable development through our diversified portfolio of large, long-life, low-cost assets.

Progress against our strategic priorities

Strategic priorities

Production growth across portfolio with focus on returns

What we said we would do

- Commence and stabilise production from aluminium and power assets
- Commence production from BALCO coal block
- Resume iron ore operations at Goa
- Continue focus on securing coal and bauxite
- Provide a safe way to resume copper mining at Australia
- Increase silver production
- Work towards transitioning open pits to underground mining at Zinc India and taking the mined metal capacity to 1.2 mtpa of zinc-lead metal by FY 2016-17

Reduce gearing from increasing free cash flow



Deleverage balance sheet with increase in free cash flow (FCF) after project capex

Continue to add R&R in our existing portfolio to drive long-term value



- Achieve reserve replacement of 150% in the next three years at Rajasthan Oil and Gas
- Continue focus on exploration at all our mines

Simplify group structure



- Realise synergies of Sesa Sterlite merger
- Pursue buyout of HZL and BALCO minority interests

Protect and preserve our licence to operate



- Focus on eliminating fatalities
- Target to reduce LTIFR (operations and projects) to 0.51
- All sites to review their needs and impact assessments and SEPs by FY 2015-16
- Ensure 100% coverage of Human Rights and Code of Conduct training for all new hires
- Structured community development programme



HKR aquim0ma **VEDANTA LIMITED** RR Donnelley ProFile 24-Jun-2015 08:41 EST hkrdoc1 11.6.19 942837 EX99 1 19 FORM 6-K SNG HTM ESS

Page 1 of 1

Company Management Statutory Financial Review We are Vedanta Overview Reports Statements

What we have done

- Achieved record annual production in alumina, aluminium and at Copper – India and Zinc – India
- Started idle aluminium smelting capacity progressively by ramping up 84 and 82 pots in Korba and Jharsuguda, respectively
- Restarted iron ore operations in Karnataka
- Secured coal blocks for BALCO in auctions
- Gross debt reduced by ₹2,814 Crore in FY 2014-15
- Optimising capex and opex across businesses
- Zinc India: Net R&R addition of 10 mt
- Oil and gas: Gross 2P reserve addition of 16 million boe
- Gamsberg 250 kt project approved and commenced
- Achieved synergies from Sesa Sterlite merger
- Realised synergies of US\$ 50 million in operating costs and procurement in FY 2014-15
- Decline in fatal accidents and LTIFR
- Achieved water and energy saving targets
- Around three million beneficiaries of our community initiatives

Focus areas

- Achieve full capacity across businesses
- Aluminium & Power: Ramp-up pots; secure domestic bauxite and coal; commence production from Chotia coal block
- Zinc-India: Ramp-up of Rampura Agucha underground and Sindesar Khurd mines
- Oil & Gas: Ramp-up EOR at Mangala; increase gas production
- **Iron ore:** Commence operations at Goa
- Maintain positive FCF despite current market volatility
- Renew efforts to reduce net gearing in the medium term from current higher levels post impairments
- Efficiently refinance upcoming maturities
- Optimise oil exploration activities, while preserving growth options
- Leverage expertise of central mining exploration group
- Identify next generation of resources at Barmer Hill and satellite fields
- Phased development of Gamsberg
- Pursue further simplification
- Realise US\$ 1.3 billion of procurement and marketing synergies over 4 years
- Achieve Zero Harm environment
- Implement biodiversity management plans at all sites
- Proactive engagement with local communities prior to accessing resources



 VEDANTA LIMITED
 RR Donnelley ProFile
 hkrdoc1 11.6.19
 HKR pf_rend
 24-Jun-2015 04:04 EST
 942837 EX99_1 20
 97

 FORM 6-K
 SNG
 stamp023
 HTM ESS
 00

Page 1 of 1

Vedanta Limited (formerly known as Sesa Sterlite Ltd. / Sesa Goa Ltd.)

Annual Report 2014-15

Key Performance Indicators

Vedanta has identified the key performance indicators that it believes are useful in assessing how well the Group is performing against its strategic aims. They encompass both financial non-financial measures.









VEDANTA LIMITEDRR Donnelley ProFilehkrdoc1 11.6.19HKR aquim0ma24-Jun-2015 08:41 EST942837 EX99_1 218FORM 6-KSNGrupee10HTM ESS0

Page 1 of 2

We are VedantaCompany OverviewManagement OverviewStatutory ReportsFinancial Statements

Revenue

Revenue represents the value of goods provided to third parties during the year.

Cash, cash equivalent and liquid investments

Cash, cash equivalent and liquid investments represents the most liquid assets found within the asset portion of the Company's balance sheet. Cash equivalents are assets that are readily convertible into cash.

EBITDA

Earnings before Interest, Taxes, Depreciation and Amortisation (EBITDA) are a factor of volumes, prices and cost of production. This measure is calculated by adjusting operating profit for special items and adding depreciation and amortisation.

Revenue (₹ in Crore)

FY 2014-15 73,364 FY 2013-14 72,591

Revenue for the year remained strong, up by 1% at ₹ 73,364 Crore. Higher volumes in Copper India, aluminium ramp up at Korba, commissioning of Unit I at TSPL and iron ore sales from Karnataka partially offset due to weaker commodity prices in the latter half of the year

Cash, Cash Equivalent and Liquid Investments (₹ in Crore)

FY 2014-15	46,212
FY 2013-14	50.797

The Company continued to have a strong cash, cash equivalents and liquid investments mostly invested in debt related mutual funds, bank deposits and bonds.

EBITDA (₹ in Crore)

FY 2014-15	22,226
FY 2013-14	25,603

EBITDA for the full year was ₹ 22,226 Crore, a decline of 13% due to lower volumes, increased exploration costs, lower prices and higher profit petroleum in the Oil & Gas segment. This was supplemented by lower volumes during H1 FY 2014-15 and higher costs of production on account of increase in royalty rates and coal prices. Weaker oil prices were significantly offset by stronger Zinc and Aluminium prices during the year.



VEDANTA LIMITEDRR Donnelley ProFilehkrdoc1 11.6.19HKR aquim0ma24-Jun-2015 08:41 EST942837 EX99_1 218*FORM 6-KSNGrupee10HTM ESS00

age 2 of 2

ROCE

This is calculated on the basis of operating profit before special items and net of tax as a ratio of capital invested in operations as at the balance sheet date, and excludes investment in project capital work in progress and exploration assets. The objective is to consistently earn a post tax return above the weighted average cost of capital.

EPS (Earning per share before exceptional items)

This represents net profit attributable to equity shareholders and it stated before exceptional items and their attributable tax and minority interest impacts.

Dividend per share

Dividend per share is the total of the final dividend recommended by the Board in relation to the year and interim dividend paid out during the year.

ROCE (%)

FY 2014-15	16
FY 2013-14	17

EPS (₹)

FY 2014-15	17.07
FY 2013-14	17.44

Dividend per Share (₹)

FY	2014-15	4.10
FY	2013-14	3.25

LTIFR

The Lost Time Injury Frequency Rate (LTIFR) is the number of lost-time injuries per million man-hours worked. This includes our employees and contractors working in our operations and projects.

Women workforce

The percentage of women in the total permanent employee workforce.

CSR footprint

Total number of beneficiaries through our community development programmes across all our operations.

LTIFR

FY 2014-15	0.41
FY 2013-14	0.42

Women workforce (%)

FY 2014-15	8.5
FY 2013-14	8.3

CSR Footprint (million beneficiaries)

FY 2014-15	2.8
FY 2013-14	3.4



24-Jun-2015 03:49 EST 942837 EX99 1 22 **VEDANTA LIMITED** RR Donnelley ProFile HKR pf rend FORM 6-K SNG HTM ESS

Vedanta Limited (formerly known as Sesa Sterlite Ltd. / Sesa Goa Ltd.)

Annual Report 2014-15

Board of Directors

Navin Agarwal

Executive Chairman

Background and experience

Mr. Navin Agarwal, is the Executive Chairman of Vedanta Ltd. and Cairn India Ltd., and Deputy Executive Chairman of Vedanta Resources Plc. Mr. Agarwal plays a key role in developing the strategic thinking and governance framework of the Vedanta Group, and provides leadership for its long-term planning, business development and capital planning. He has been part of the Group for the last 33 vears since its inception, and has been instrumental in shaping and executing the strategy of the Group, as it has grown through a combination of inorganic and organic growth, executing projects of global scale.

Naresh Chandra

Independent Non-executive Director

Background and experience

Mr. Naresh Chandra has served as India's Ambassador to the USA and Cabinet Secretary to the Government of India. Mr. Chandra is a post graduate (MSc. in Mathematics) from Allahabad University and a retired IAS officer. Mr. Chandra has held various senior positions, such as Chairman of the Indian Government Committee on Corporate Governance, Senior Advisor to the Prime Minister, Governor of Gujarat and Chief Secretary to the Government of Rajasthan. A reputed administrator and diplomat. Mr. Chandra serves as an Independent Director on the Boards of a number of companies. He was also awarded Padma Vibhushan by Hon'ble President of India in 2007.

Ravi Kant

Independent Non-executive Director

Background and experience

Mr. Ravi Kant is the former Managing Director of Tata Motors Ltd. He joined Tata Motors in 1999, and has been associated with Jaguar Land Rover, Tata Daewoo Commercial Vehicles, Korea and Tata Motors, Thailand. Prior to joining Tata Motors Ltd., Mr. Ravi Kant was Director, Phillips India Limited looking after Consumer Electronics. He is the Chairman of TAL Manufacturing Solutions Ltd. and Tata Advanced Materials Ltd. and is on the Board of Tata Industries. He is the Chairman of the Indian Institute of Management, Rohtak and is on the Governing Board of National Institute of Design. Ahmedabad. He is on the Board of CGIO, Singapore. He is a member of the **International Business** Leadership Forum, London. Mr. Ravi Kant had his education at Mayo College, Ajmer; Indian Institute of Technology, Kharagpur and Aston University, Birmingham, UK from where he did his Masters in Management in Industry. He was conferred with an Honorary D.Sc. by the Aston University, in Birmingham in July 2008. He is an Honorary Industrial Professor at the University of Warwick, UK.

Lalita Gupte

Independent Non-executive Director

Background and experience

Ms. Lalita D. Gupte is the former Joint Managing Director of ICICI Bank, and currently Chairperson of ICICI Venture Funds Management Company Limited. Mrs. Gupte joined the Board of ICICI Ltd. in 1994 as Executive Director and remained on the Board including as Joint Managing Director till 2002 when it merged with ICICI Bank. She was the Joint Managing Director of ICICI Bank from 2002 – 2006. Ms. Gupte has more than three decades of experience in the financial sector and has held various leadership positions in areas of Corporate and Retail Banking, Strategy, Resources and International Banking and other areas. Ms. Gupte is presently on the Board of Alstom, Bharat Forge Limited, Godrej Properties Ltd., India Infradebt Ltd. and Kirloskar Brothers Ltd. Ms. Gupte holds a Bachelor's Degree in Economics and a Master's degree in Business Management. She did her advanced management programme from INSEAD.



VEDANTA LIMITED RR Donnelley ProFile 24-Jun-2015 08:41 EST 942837 EX99 1 23 HKR aguim0ma FORM 6-K SNG HTM ESS

Page 1 of 1

We are Vedanta

Company Overview Management Review

Statutory Reports

Financial Statements

Anuradha Dutt

Independent Non-executive Director

Background and experience

Ms. Anuradha Dutt is an eminent lawyer and a prominent member of the legal fraternity. She is one of the founding partners of the law firm M/s Menon Dunmorrsett and has made significant contributions to the laws and policies of India through her zealous representation of clients in landmark cases. She has over 30 years of experience. Her expertise is in corporate, commercial and tax litigation matters of national and international prominence. Ms. Dutt earned her LLM from Columbia University, India and her undergraduate degree in BA (Honours) History from St. Stephens College, Delhi University. Beyond the field of law Ms. Dutt has played a vital role in bringing women's cricket to national and international prominence.

Tom Albanese

Chief Executive Officer **Background** and experience

Mr. Tom Albanese was formerly the Chief Executive of Rio Tinto from May 2007 to January 2013. Rio Tinto is the second largest global diversified mining company. He was appointed a member of the Rio Tinto Board in March 2006. Mr. Albanese joined Rio Tinto in 1993 when the company acquired Nerco, where he was Chief Operating Officer. After joining Rio Tinto, he held a series of management positions before being appointed Chief Executive of the Industrial Minerals group in 2000, after which he became Chief Executive of the Copper group and head of Exploration in 2004. In July 2006, Mr. Albanese was appointed Director, Group Resources. He is also on the Board of Directors of Franco Nevada Corporation which he joined in August 2013, a Torontobased gold-focused royalty and metal streaming company with assets around the world. In 2009, Mr. Albanese joined the Board of Visitors for the Fugua School of Business at Duke University in North Carolina. Mr. Albanese holds a Bachelor's degree in Mineral Economics and a

Master's in Mining Engineering from the University of Alaska. D. D. Jalan

Chief Financial Officer Background and experience

Mr. D. D. Jalan is the Chief Financial Officer and a Whole-time Director of Vedanta Ltd. He is a fellow member of the Institute of Chartered Accountants of India. Mr. Jalan has over 36 years of experience in finance, accounts, audit, taxation, secretarial and legal. Besides profit centre responsibility of independent business he has worked in leadership positions within companies in the engineering, mining and nonferrous sector.

Tarun Jain

Whole-time Director **Background and experience**

Mr. Jain joined Sterlite in 1984 and has nearly 30 years of experience in corporate finance, accounts, audit, taxation and company secretarial practice. He is responsible for operations at Vedanta Ltd. including corporate finance, corporate strategy, business development and mergers and acquisitions. Mr. Jain is a graduate of the Institute of Cost and Works Accountants of India and a fellow of the Institute of Chartered Accountants of India and the Institute of Company Secretaries of India.



VEDANTA LIMITEDRR Donnelley ProFilehkrdoc1 11.6.19HKR barcj0ma24-Jun-2015 05:13 EST942837 EX99_1 246FORM 6-KSNGHTM ESS0

Page 1 of 2

Vedanta Limited (formerly known as Sesa Sterlite Ltd. / Sesa Goa Ltd.)

Annual Report 2014-15

Executive Committee

The Executive Committee oversees the implementation of the Group's strategic initiatives which are set by the Board. It is led by Mr. Albanese and comprises of the Executive Chairman and the following members of senior management:

Tarun Jain

Director of Finance and Whole-time Director, Vedanta Limited

Mr. Jain joined Vedanta in 1984 and has over 30 years of executive experience in finance, accountancy, audit, taxation and corporate governance. He is responsible for corporate finance, business development and mergers and acquisitions at Vedanta. Mr. Jain is a graduate of the Institute of Cost and Works Accountants of India and a fellow of the Institute of Chartered Accountants of India and the Institute of Company Secretaries of India.

D. D. Jalan

Chief Financial Officer and Whole-time Director, Vedanta Limited

Mr. Jalan has over 36 years of senior management experience covering business improvement, corporate finance, accountancy, audit, taxation and legal matters. Prior to joining Sesa Sterlite in 2001, he was Executive Joint President of Birla Copper at the Aditya Birla Group. He is a fellow of the Institute of Chartered Accountants of India.

Mayank Ashar

Managing Director and Chief Executive Officer of Cairn India Limited ('Cairn India')

Mr. Ashar was appointed as the Managing Director and Chief Executive Officer of Cairn India in November 2014. He has a wealth of experience spanning over 36 years in the international oil & gas industry. He has previously held various senior management and top leadership roles in global organisations such as British Petroleum, Petro-Canada and Suncor Energy and was formerly the Chief Executive Officer and President of Irving Oil Limited. During his

Roma Balwani

President - Group Communications, Sustainability and Corporate Social Responsibility

Ms. Balwani was appointed as President -Group Communications, Sustainability and Corporate Social Responsibility in April 2014. She has a rich and diverse experience with a career spanning over 30 years at Mahindra & Mahindra and Aptech. Prior to joining the Group, she was Chief Communications Officer at Mahindra & Mahindra Limited. Ms. Balwani has received several prestigious communications related accolades and was the first Indian to receive the SABRE Award for outstanding individual achievement. She is a member of the global advisory committee of the World Communication Forum at Davos, the PR Committee of the Bombay Chamber of Commerce and Industry and the Association of Business Communicators of India.

Mukesh Bhavnani

Group Legal Counsel and Chief Compliance Officer

Mr. Bhavnani was appointed as Group Legal Counsel and Head of Compliance in April 2015. Prior to joining the Group, he was Group General Counsel and Company Secretary at Bharti Enterprises. He has over 37 years of senior management experience in legal, compliance, company secretarial and corporate affairs within organisations including Essar Group, Sony Entertainment, Max New York Life and Coca Cola India.

Dilip Golani

Director, Management Assurance and Information Technology

Mr. Golani currently heads the Group's Management Assurance function, a position he had also previously held from April 2000 to July 2004. Mr. Golani has over 25 years of experience and previously headed the Sales and Marketing function at Hindustan Zinc and the Group Performance Management function from August 2004 to November 2005. Prior to joining the Group in April 2000, Mr. Golani was responsible for managing the Operations and Marketing functions for one of the export



VEDANTA LIMITED RR Donnelley ProFile 11.6.19 HKR barcj0ma 24-Jun-2015 05:13 EST 942837 EX99_1 24 6

SNG

HTM ESS 0 Page 2 of 2

career, Mr. Ashar has helped to deliver industry-leading business results and demonstrated expertise in driving strategic growth, delivering operational efficiency and executing large, complex capital intensive projects. In recognition of his operational excellence and large scale project management leadership in the oil sands with Suncor Energy, Mr. Ashar was named as the Operations Executive of the Year by the Canadian Business Magazine in 2003. He has a masters in engineering and an MBA from the University of Toronto, Canada.

FORM 6-K

businesses of Unilever India. Mr. Golani has a degree in mechanical engineering and a post graduate degree in industrial engineering and management.



VEDANTA LIMITED RR Donnelley ProFile 24-Jun-2015 08:47 EST HKR aguim0ma 942837 EX99 1 25 FORM 6-K SNG

Page 1 of 2

Company Management Statutory Financial Overview We are Vedanta Review Reports Statements

Akhilesh Joshi

Chief Executive Officer and Whole-time Director, Hindustan Zinc Ltd. ('HZL')

Mr. Joshi joined Hindustan Zinc Ltd. in 1976 and was appointed as Chief Executive Officer and Whole-time Director of HZL in February 2012. In October 2008, he became Chief Operating Officer and Whole-time Director of HZL. Prior to this, he was the Senior Vice President (Mines), responsible for the overall operations at all mining units. Mr. Joshi has a Mining Engineering degree from MBM Engineering College, Jodhpur and a Post Graduate Diploma in Economic Evaluation of Mining Projects from School of Mines, Paris. He also has a first class Mine Manager's Certificate of Competency. He has received several prestigious awards for his outstanding contribution in the field of mining technology and non-ferrous metal sector in India.

Rajagopal Kishore Kumar

Chief Executive Officer, Iron Ore

Mr. Kumar joined the Group in April 2003 and has held various executive roles including Chief Executive Officer of Sterlite Copper from 2007 to 2008, Chief Executive Officer of KCM from 2008 to 2011, Chief Executive Officer of Zinc International from 2011-2013 and Chief Executive Officer, Africa (Base Metals) from 2013 to 2015. He was appointed as Chief Executive Officer of the Group's Iron Ore businesses with effect from February 2, 2015 and is leading the revival of profitable. low cost iron ore mining operations in Goa and Karnataka, as well as developing the Liberian Project. Mr. Kumar has nearly 30 years of experience and expertise in accountancy, commerce, marketing, supply chain management, mergers and acquisitions and human capital development. Prior to joining the Group, Mr. Kumar worked at Hindustan Lever Limited for 12 years.

Rajesh Padmanabhan

President and Group Chief Human Resources Officer

Mr. Padmanabhan joined the Group in June 2014 to spearhead the Group's Human Resources function. His responsibilities include driving the Group's people strategy

human resources in companies like Patni Computer Systems, The Oberoi Group, Essel Propack and the ICICI group in a variety of roles. He has a double masters in finance and human resources from the University of Mumbai.

Abhijit Pati

Chief Executive Officer, Aluminium

Mr. Pati was appointed as Chief Executive Officer of the Group's Aluminum business in March 2015 and is responsible for the Jharsuguda Smelters, Lanjigarh Alumina and BALCO. He joined the Group in 2008 and with his wealth of knowledge over 26 years in the industry, it has been a significant driver of Jharsuguda's growth. Mr. Pati is a graduate chemical engineer from University of Calcutta and holds an MBA from IMI Delhi.

Sushil Kumar Roongta

Managing Director of Aluminium & Power

Mr. Roongta is currently responsible for Vedanta's Aluminium and Power business. Prior to joining the Group, Mr. Roongta worked with the Steel Authority of India for almost four decades, before being appointed as its Commercial Director in 2004 and later as Chairman of its board in August 2006. He is also an independent director on the boards of Neyveli Lignite Corporation Limited, Shipping Corporation of India Limited, Jubilant Industries Limited, Hindustan Petroleum Corporation Limited and ACC Limited. Mr. Roongta has a bachelor's degree in engineering and a post graduate diploma in business management in International Trade.

Mr. Roongta is due to retire from the Group in June 2015 following a long and successful career and Mr. Abhijit Pati will take over as CEO of Aluminium.

M. Siddiqi

Group Director, Projects

Mr. Siddigi joined the Group in 1991 and rising through several operational roles, he led the set up of the Group's large Aluminium and Power projects including BALCO smelters and captive power plants. He also



VEDANTA LIMITEDRR Donnelley ProFilehkrdoc1 11.6.19HKR aquim0ma24-Jun-2015 08:47 EST942837 EX99_1 2512*FORM 6-KSNGHTM ESS00

Page 2 of 2

and transformation, leadership building, talent management, capability building, total rewards and performance management. Prior to joining the Group, he was the Chief Human Resources Officer for Cappemini India since 2010. Mr. Padmanabhan has over three decades of global industry experience in

finance, systems and

played a key role in setting up the Copper smelter at Tuticorin. Prior to his appointment as Group Director of Projects he was chief executive officer of the Group's Aluminium division. Prior to joining the Group, Mr. Siddiqi held senior positions in Hindustan Copper Limited. He has over 38 years of industry experience. Mr. Siddiqi has a mechanical engineering degree from the Indian Institute of Technology, New Delhi and a PG Diploma in Management from AIMA, New Delhi.



VEDANTA LIMITED RR Donnelley ProFile $\frac{hkrdoc1}{11.6.19}$ HKR barcj0ma 24-Jun-2015 04:47 EST 942837 EX99_1 26 6

FORM 6-K SNG HTM ESS OC

Page 1 of 2

Vedanta Limited (formerly known as Sesa Sterlite Ltd. / Sesa Goa Ltd.)

Annual Report 2014-15

Market Overview

Aluminium demand from India is growing strongly, spurred by large infrastructure investments. Government programmes such as 'Make in India' and 'Electricity and Housing' for all, will drive increasing demand from the electrical sector.

Global Economy

Global gross domestic product (GDP) increased by 2.6% in 2014, according to World Bank Global Prospect Report 2015. There was a notable divergence in performance, however, between the world's major economies. The US started off weakly but the economy recovered through the spring and summer. The Chinese economy had a stronger start and slowed in the second half of the year, and growth dipped slightly below the government's 7.5% target. Europe's growth remained weak in 2014, and The European Central Bank announced significant easing measures in the summer. Activity remained fragile in emerging economies.

According to the World Bank Global Prospects Report 2015, global growth is expected to rise moderately, to 3% in 2015 and average about 3.3% through 2017. High income countries are likely to see growth of 2.2% in 2015-17, up from 1.8% in 2014, on the back of gradually recovering labour markets, ebbing fiscal consolidation, and still-low financing costs. In developing countries, as the domestic headwinds that held back growth in 2014 ease and the recovery in high-income countries slowly strengthens, growth is projected to gradually accelerate, rising from 4.4% in 2015 and 5.4% in 2017. Lower oil prices will contribute to diverging prospects for oil exporting and importing countries, particularly in 2015.

Indian Economy

As the world economy faces subdued conditions and uncertainties, the Indian economy is poised to accelerate. Growth is expected to rebound given political certainty, positive policy measures, low commodity prices and improved business confidence.

Internally, the decisive outcome of the national elections buoyed sentiment and boosted expectations of major economic reforms. The Government has already initiated reforms including - diesel price deregulation, natural gas price reforms, steps towards more flexible labour markets and reforms in the coal, mining and telecommunication sector. In addition, the launch of the 'Make in India' campaign has further boosted sentiment.

The focus on infrastructure investment, aided by a focus on certain industries with significant impact on the overall economic growth, will drive demand for aluminium, zinc, copper and iron ore.

As a large net importer of crude oil, the decline in crude prices has a positive impact in India. Going forward, this could improve growth prospects and ease inflation pressures increasing disposable incomes for consumers, lower input costs for energy-intensive sectors and lower current account deficit, among others.



24-Jun-2015 04:47 EST RR Donnelley ProFile hkrdoc1 11.6.19 HKR barcj0ma 942837 EX99 1 26

VEDANTA LIMITED FORM 6-K SNG HTM ESS

Page 2 of 2

The IMF Survey in March 2015 estimates that real GDP growth will rise to 7.2% in 2014-15, and continue at that level in 2015-16, as a result of the revival in industrial and investment activity.

The Indian Government is now focused on improving the business climate and reviving manufacturing growth, with the target of improving India's ranking in the World Bank's Ease of Doing Business survey. Initiation of economic reforms and renewed optimism, together with low crude oil prices, augurs well for the Indian economy.

Zinc

The global demand for zinc increased by 4.3% in 2014 to 13,881kt. Refined zinc production growth declined from 3.9% to 3.3% in 2014, highlighting the widening gap between the global zinc demand and its supply. Combined with reductions in LME stocks, this resulted in moderate price rises during the year. Global zinc consumption is expected to grow steadily by around 4-5% in the coming years and the closure of some large mines such as Century and Lisheen, will create further shortage in supply. New mines and upcoming projects such as Vedanta's Gamsberg project, will help offset the gap to an extent.



VEDANTA LIMITEDRR Donnelley ProFilehkrdoc1 11.6.19HKR aquim0ma24-Jun-2015 08:41 EST942837 EX99_1 2710FORM 6-KSNGHTM ESS0

Page 1 of 2

We are VedantaCompany OverviewManagement OverviewStatutory ReportsFinancial Statements

The outlook for demand in India remains positive with CAGR of around 6 - 8%, driven by a strong galvanising sector which accounts for 75% of demand. With a 78% share of the Indian market and a high quality rating for its LME registered brands, HZL is well-positioned to take advantage of these positive developments.

Lead

During 2014, global lead demand increased to 11,621 kt a growth of 3.7%, while primary refined lead production growth was 4.9%. Chinese demand which accounted for about 45% of Global Lead demand in 2014, grew by 4.5% in 2014 compared to 6.6% in 2013.

In 2015, we expect a continued increase in demand, led by the Chinese expansion in automotive output and construction of mobile phone base stations, requiring lead-acid batteries for power backup. Amid falling fuel prices and interest rates, as well as Government promotion for foreign investments, India is expected to be among the world's top four auto-producers, leading to a substantial increase in lead consumption in the country.

Copper

World copper consumption is estimated to have totalled 22.6 mt in 2014, 8% higher than 2013, despite slowing economic growth in key emerging economies. China remained the main driver of world copper consumption in 2014 accounting for 46% of the world's refined copper consumption.

The availability of copper concentrates increased during the year following the resumption of Indonesian exports and new mines, such as Caserones and Sierra Gorda starting production and TC/RCs improved considerably over the year.

World refined production is forecast to increase by 4.8% to 23.5 mt in 2015, with moderating growth rates in China thereafter leading to growth in demand softening to 3.9%. Vedanta is one of the major exporters to China and also holds the highest market share in India where demand is expected to grow at 6-8%. With its LME registered copper, Vedanta is well positioned to meet increasing demand for refined copper in India's critical electrical sector.

Aluminium

Global aluminium consumption rose by 7.6% to 54 mt in 2014, primarily driven by China, which leads in supply as well as demand. Worldwide aluminium supply is outpacing demand, with subsequent pressure on pricing and premiums. In 2014, LME aluminium cash prices remained almost flat at US\$ 1,866 but high LME stocks and lead time for delivery led to higher metal premiums.

Aluminium demand from India is growing strongly, spurred by large infrastructure investments. Government programmes such as 'Make in India' and 'Electricity and Housing' for all, will drive increased demand from the electrical power; transport and construction industries there are opportunities for downstream industry in India to develop value added products, including alloys for defence and automobile applications. Vedanta's portfolio is focused more on the value added products and demand for its rods, billets and rolled products is likely to increase substantially.

Iron Ore

The global iron ore trade is estimated to have increased 9% in 2014 to 1.3 billion tonnes supported by increases in supply from Australia and Brazil. Record iron ore production in 2014, combined with weak demand fundamentals in China, put pressure on prices which dropped by 47% during the calendar year.

This reflected the market shift into oversupply with high stocks building in Chinese ports in addition to resilient domestic production. For 2015, lacklustre Chinese steel consumption growth is likely to dampen prices and the major miners are turning their focus to cutting production costs and increasing productivity.

In India, demand for steel is forecast to rise as the Indian Ministry of Steel plans to increase steel production to 300 mt by 2025 and investment in new capacity is under way leading to a projected growth rate in demand for steel of 5.3%. As Vedanta iron ore mines come back into production, it will help service the projected demand growth.

Oil & Gas

Following three years of relative stability and averaging around US\$ 100 per barrel, oil prices have fallen sharply since mid 2014, a result of supply side pressure. New supply sources, notably from North America, have added to this imbalance. For 2014, oil demand grew by just 0.7% vis-à-vis 2013 when it grew at 1.4%. However, 2015 is forecasted to see growth of 1.2%.

The Indian oil and gas market is characterised by very high dependence on oil & gas imports, importing over 75% of its domestic requirements. Petroleum imports constitute more than 35% of India's total gross imports, leading the Government of India to drive for increased domestic production to reduce the energy import burden of the country by at least 10% per annum, until 2022. As one of the largest crude oil producers in India, Vedanta is well positioned to support this vision.



VEDANTA LIMITEDRR Donnelley ProFilehkrdoc1 11.6.19HKR aquim0ma24-Jun-2015 08:41 EST942837 EX99_1 2710FORM 6-KSNGHTM ESS0

Page 2 of 2

Looking forward, primary aluminium demand is forecast to grow by 5% per annum up to 2020, driven by the transport sector and substitutions in favour of aluminium, but the release of LME inventories and consistently high production in China will keep prices soft over the coming year.

Vedanta's market position

Vedanta is positioned well with a diversified spread across many commodity classes, enabling it to adjust to economic cycles and offset market downturns. The Government of India's vision of higher domestic production to reduce India's dependence on imports and the 'Make in India' programme are expected to accelerate demand in the Indian metal market, creating a positive environment for Vedanta in its domestic market in the near term and globally in the medium term.



VEDANTA LIMITEDRR Donnelley ProFilehkrdoc1 11.6.19HKR barcj0ma24-Jun-2015 04:48 EST942837 EX99_1 287FORM 6-KSNGHTM ESS0

Page 1 of 1

Vedanta Limited (formerly known as Sesa Sterlite Ltd. / Sesa Goa Ltd.)

Annual Report 2014-15

Management Discussion and Analysis

Vedanta Ltd., a diversified natural resources company has a portfolio of large, world-class, low-cost, scalable assets, located in proximity to high growth markets.

The shareholders of the Company approved the name change of the Company through Postal Ballot, results of which were announced on March 30, 2015. The name change to Vedanta Limited was effective post issue of 'Fresh Certificate of Incorporation' issued by the Registrar of Companies, Goa, Ministry of Corporate Affairs (MCA), Govt. of India. The name change aligns the Company's identity with that of its parent, Vedanta Resources Plc, and provides a unified branding for the Vedanta group, as a diversified natural resources company. The name change is a significant milestone, which reflects Vedanta's continued commitment to strengthen the linkage between its businesses, communities and stakeholders.

The change in the name of the Company will have no impact on the divisions and subsidiaries of the Company.

Vedanta Ltd., a diversified nature resources company has a portfolio of large, world-class, low-cost, scalable assets, located in proximity to high growth markets. The Company operates in the Oil & Gas, Zinc, Lead, Silver, Copper, Iron Ore, Aluminium and Commercial Power sectors and has a presence across four continents.

The Company's zinc business in India 29.54% is owned by Government of India and operated by Hindustan Zinc Limited (HZL) in which it has a 64.9% interest. HZL's operations include five lead-zinc mines, four zinc smelters, two lead smelters, one lead-zinc smelter, seven sulphuric acid plants, a silver refinery and six captive power plants at Rajasthan in Northwest India. Besides, there are one zinc ingot melting and casting plant at Haridwar and one silver refinery, one zinc ingot melting and casting plant at Pantnagar in Uttarakhand, North India.

The Company's zinc international business comprises the Skorpion mine and refinery in Namibia operated through THL Zinc Namibia Holdings (Proprietary) Limited (Skorpion), the Lisheen mine in Ireland operated through Vedanta Lisheen Holdings Limited (Lisheen) and Black Mountain Mining (Proprietary) Limited (BMM), whose assets include the Black Mountain mine and the Gamsberg mine project (at development stage) located in South Africa. The Company has 100% interest in Skorpion, 74% interest in BMM and 100% interest in Lisheen.

The Company's oil and gas business is owned and operated by Cairn India Limited (Cairn) in which it has 59.9% interest. Cairn has a diversified asset base with nine blocks, one at Rajasthan, India, two on the west coast of the country, four on the east coast, one in Sri Lanka and one in South Africa.



VEDANTA LIMITEDRR Donnelley ProFilehkrdoc1 11.6.19HKR aquim0ma24-Jun-2015 08:41 EST942837 EX99_1 299FORM 6-KSNGHTM ESS0

Page 1 of 1

We are VedantaCompany OverviewManagement OverviewStatutory ReviewFinancial Reports

The Company's iron ore business is wholly owned by Vedanta Ltd. and Sesa Resources Limited and consists of exploration, mining and processing of iron ore, pig iron and metallurgical coke and power generation. The mining operations are carried out at the Codli group and the Sonshi group of mines in Goa; the Narrain mines at Karnataka, a Met Coke and a Pig Iron plant at Goa. The iron ore business also has a power plant at Goa in India for captive use. The Company's iron ore business also comprises Western Cluster Limited ('WCL') in Liberia, which has iron assets and is wholly owned. WCL's assets include development rights to western cluster.

The Company's copper business is owned and operated by Vedanta Ltd., copper mines of Tasmania Pty Ltd ('CMT'), Australia and Fujairah Gold FZE in the UAE. Its custom smelting assets include a copper smelter, a refinery, a phosphoric acid plant, a sulphuric acid plant, a copper rod plant and two captive power plants at Tuticorin in Southern India, and a refinery and two copper rod plants at Silvassa in Western India. In addition, the Company owns and operates the Mt. Lyell copper mine in Tasmania, Australia through its subsidiary, CMT, which provides a small percentage of the copper concentrate requirements, and a precious metal refinery and copper rod plant in Fujairah through its subsidiary Fujairah Gold FZC.

The Company's aluminium business is owned and operated by Vedanta Ltd. and Bharat Aluminium Company Limited (BALCO) in which it has a 51% interest and balance is owned by Government of India. Vedanta Ltd. aluminium operations include a refinery and a 90 MW captive power plant at Lanjigarh and a smelter and a 1,215 MW captive power plant at Jharsuguda, both at Odisha in Eastern India. BALCO's operations include two bauxite mines, two power plants (of which one is used to produce power for captive consumption), and refining, smelting and fabrication facilities in Central India. 1200 MW power plant is under construction.

The Company's power business is owned and operated by Vedanta Ltd. and Talwandi Sabo Power Limited (TSPL), a wholly owned subsidiary of the Vedanta Ltd., which are engaged in the power generation business. Vedanta Ltd. power operations include 2,400 MW (four units of 600 MW each) thermal coal-based commercial power facility at Jharsuguda with all four units currently operational, albeit at a lower PLF. TSPL had signed a power purchase agreement with the Punjab State Power Corporation Limited (PSPCL) for the establishment of 1,980 MW (three units of 660 MW each) thermal coalbased commercial power facilities and one unit of 660 MW is operational while the second unit is under trial run and the third unit will be synchronised in FY 2015-16. The power business also includes 274 MW of wind power plants commissioned by HZL, 270 MW power plant at BALCO's Korba facility and 100 MW power plant at MALCO Energy Limited situated at Mettur Dam in Tamil Nadu in Southern India.

The Company's other activities include operation of its Vizag General Cargo Berth Private Limited ('VGCB') in which the Company owns a 100% interest. The Vizag port project includes the mechanisation of coal handling facilities and upgradation of general cargo berth for handling coal at the outer harbour of Visakhapatnam port on India's east coast.

Production Growth and Operational Excellence

FY 2015-16 was a year in which we achieved record production across several assets due to our focus on asset optimisation.

Zinc India had a record production in line with the mine plan of the Rampura Agucha mine and the mine development rates also improved, better positioning it for transition to underground mining. Initial work on expansion of the Rampura Agucha open pit life to FY 2019-20 was commenced and this will de-risk mined metal volumes, as we transition to underground mining.

The Company operates in the Oil & Gas, Zinc, Lead, Silver, Copper, Iron Ore, Aluminium and Commercial Power sectors and has a presence across four continents.



 VEDANTA LIMITED
 RR Donnelley ProFile
 hkrdoc1 11.6.19
 HKR pf_rend
 24-Jun-2015 03:51 EST
 942837 EX99_1 30
 6

 FORM 6-K
 SNG
 HTM ESS
 0

Page 1 of 2

Vedanta Limited (formerly known as Sesa Sterlite Ltd. / Sesa Goa Ltd.)

Annual Report 2014-15

Management Discussion and Analysis

We made progress in securing raw material for our Alumina refinery, with the Government of Odisha granting Prospecting Licenses (PLs) for three laterite deposits.

At Zinc International, while the Lisheen mine will reach the end of its life in the middle of FY 2015-16 the Skorpion mine life is being extended by two years from FY 2016-17 to FY 2018-19 by deepening the current open pit. The 250 ktpa Gamsberg project capex has been re-phased and we expect to break ground in FY 2015-16 with the first ore production in FY 2017-18.

The Aluminium and Alumina plants also produced record volumes as we started the new Jharsuguda-II and Korba-II smelters during the year. The BALCO 1,200 MW power plant also started ramp up after receipt of the approvals in Q3 FY 2014-15.

We also made progress in securing raw material for our Alumina refinery, with the Government of Odisha granting Prospecting Licenses (PLs) for three laterite deposits. The exploration work at these deposits is in progress and we expect to start production in FY 2015-16 after receipt of the Mining Leases (ML). The expansion of the Lanjigarh Alumina refinery has reached final stages of approval and Environmental Clearance is expected soon.

Oil & Gas production normalised post the shutdown at the Mangala Processing Terminal (MPT) in Q2 FY 2014-15. The offshore fields at Ravva and Cambay saw strong production growth. In the Rajasthan block, the Aishwariya field achieved production of 30,000 boepd in the third quarter and the Barmer Hill and Satellite fields, though in early stages of development, achieved an exit production rate of 5,000 boepd. We also completed the first polymer injection in Mangala for the Enhanced Oil Recovery programme, debottlenecked MPT's fluid handling capacity and completed the Mangala EOR pilot spending about US\$ 1.1 billion of capex. The Management Committee has approved the Raageshwari Deep Gas Field Development Plan for 100 million standard cubic feet per day (mmscfd) production and the work on execution, planning and contracting is underway.

Iron ore production recommenced at Karnataka with a production cap of 2.3 mtpa and the restart of production at Goa is awaiting final approvals. Recently, we have been granted an interim capacity of 5.5 mtpa of saleable ore at Goa. The export duty on low grade iron ore (< 58% Fe) has been reduced from 30% to 10% effective June 1, 2015, a step in the right direction to enable the Goa iron ore mines to restart operations in this cycle of depressed iron ore prices.

At the Talwandi Sabo power plant, the first 660 MW unit has started commercial power generation with other unit under trial runs. The 1,980 MW power plant is expected to ramp up fully during FY 2015-16, significantly increasing our commercial power volumes.

In September 2014, the Supreme Court of India passed a judgment cancelling 214 coal block allocations since 1993, which included one coal block allocated to us for BALCO. This block was at advanced stages of approvals but had not commenced mining. In Q4 FY 2014-15, the cancelled coal blocks were auctioned by the Government, and BALCO emerged as the highest bidder for two operating coal mines (Chotia Block with reserves of 15.5 mt and production capacity of 1mtpa; and Gare Palma IV/1 Block with reserves of 44 mt and production capacity of 6 mtpa). We plan to commence coal production at the Chotia mine in the FY 2015-16 after transfer of the mining lease and other approvals awaited from the Government. BALCO is seeking a court judgement regarding the Government's denial of its winning bid for the Gare Palma IV/1 block, which was well above the reserve price and the matter is sub-judice.

Enactment of the Mines and Minerals (Development and Regulation) Amendment Act, 2015 provides continuity to our mining leases and brings transparency to the granting of future mineral concessions via auctions. However, it can further increase contribution to the Government by up to 100% of current Royalties through contributions to the District Mineral Foundation (DMF). Royalty rates for zinc and lead in India are at 10% and 14.5% respectively, which are amongst the highest



 VEDANTA LIMITED
 RR Donnelley ProFile
 11.6.19
 HKR pf_rend
 24-Jun-2015 03:51 EST
 942837 EX99_1 30
 6*

 FORM 6-K
 SNG
 HTM ESS
 0C

Page 2 of 2

in the world and are much higher compared to other base metals. We are therefore hopeful that the Government will rationalise the contribution to DMF in its notification.



VEDANTA LIMITEDRR Donnelley ProFilehkrdoc1
11.6.19HKR aquim0ma24-Jun-2015 08:41 EST942837 EX99_1 319FORM 6-KSNGHTM ESS00

Page 1 of 1

We are VedantaCompany OverviewManagement OverviewStatutory ReportsFinancial Reports

Our subsidiary, Cairn India, completed a US\$ 200 million buyback programme, purchasing 2% of its equity in India, consequently leading to an increase in our ownership. The process for divestment of the Government's stake in HZL and BALCO continues, and the valuers visited the plants last year. The process has been slower than expected but we have noted that the Government has included this divestment in its budget for fiscal year 2016.

We will continue to evaluate various options to further simplify the group structure for the benefit of all stakeholders.

Add Reserves and Resources

During the year at Zinc India, gross addition of 19.4 mt were made to reserves and resources (R&R), prior to a depletion of 9.4 mt, adding further to R&R. Total R&R at March 31, 2015 were 375.1 mt containing 35.3 mt of zinc-lead metal and 970 moz of silver. Overall mine life continues to be 25+ years.

Despite a dramatic decrease in oil price during the year, Cairn managed to add gross 2P reserves of approximately 16 million barrels of oil equivalent. Completing the testing of the drilled HIIP and Prospective 2C and seismic activity will be among the primary focus areas for exploration in fiscal 2016 with the objective to eventually add to our contingent resource inventory.

To bring synergy and improve the overall exploration efforts across the Group, we have formed a Central Exploration Group. The mandate of this group is to deal with Exploration as a strategic subject and to streamline drilling activities and exploration processes and to keep the Exploration function abreast of the latest trends in exploration methodology and technology.

Group Simplification

The scheme of amalgamation of Goa Energy Limited with the Company has been approved by the Honorable High Court of Bombay at Goa bench vide its order dated March 12, 2015. The scheme became effective on March 24, 2015 with the appointed date of April 1, 2014.

The scheme of amalgamation of Sterlite Infra Limited with the Company has been approved by the Honorable High Court of Madras vide its order dated March 25, 2015. The scheme became effective on April 8, 2015 with the appointed date of April 1, 2014.

Both the above Schemes have been given effect to in the quarter ended March 31, 2015. Consequently, the results for the quarter and year ended March 31, 2015, and the figures in respect of earnings per share, are not comparable with previous/comparable periods presented.

Iron ore production recommenced at Karnataka with a production cap of 2.3 mtpa and the restart of production at Goa is awaiting final approvals.



 VEDANTA LIMITED
 RR Donnelley ProFile
 11.6.19
 HKR pf_rend
 24-Jun-2015 03:51 EST
 942837 EX99_1 32
 8'

 FORM 6-K
 SNG
 HTM ESS
 00

age 1 of 1

Vedanta Limited (formerly known as Sesa Sterlite Ltd. / Sesa Goa Ltd.)

Annual Report 2014-15

Management Discussion and Analysis

Operational highlights during the year comprise:

- Oil and gas full year production lower due to planned maintenance shutdown in Q2 FY 2014-15;
- Record full year production of mined metal at Zinc India, H2 records 21% growth;
- Q4 and full year production at Zinc International impacted by fire incident at Skorpion;
- Iron ore production starts at Karnataka and final approval awaited at Goa; record annual production of pig iron;
- Strong performance leading to record annual copper cathode production at Tuticorin smelter;
- Record full year
 Aluminium production;
 new Jharsuguda-II and
 Korba-II smelters
 ramping-up well; and
- Record full year production at Lanjigarh Alumina refinery.

Oil & Gas

Production Performance

	Unit	FY 2014-15	FY 2013-14	% Change
Gross Production	boepd	211,671	218,651	$\overline{(3)}$
Rajasthan	boepd	175,144	181,530	(4)
Ravva	boepd	25,989	27,386	(5)
Cambay	boepd	10,538	9,735	8
Oil	bopd	204,761	209,378	(2)
Gas	mmscfd	41	56	(26)
Net production- WI	boepd	132,663	137,127	(3)
Oil	bopd	130,050	134,116	(3)
Gas	mmscfd	16	18	(13)
Gross Production	mboe	77.3	79.8	(3)
WI production	mboe	48.4	50.1	(3)

Operations

Average gross production for FY 2014-15 was 211,671 barrels of oil equivalent per day (boepd), 3% lower than the previous year. This was largely on account of planned maintenance activity at Mangala Processing Terminal at Rajasthan, higher-than-expected water cuts at Bhagyam in Rajasthan and suspension of gas sales at Ravva for around three months. This was partially offset by higher production at Cambay and better performance of the Mangala field in Rajasthan. In the Rajasthan block, the Aishwariya field crossed a production threshold of 30,000 boepd in Q3 FY 2014-15.

Both offshore assets have performed exceptionally during the year. The Ravva block achieved over 30,000 bopd in Q4 FY 2014-15 after three and

a half years, driven by successful application of 4D seismic technology, better-than-expected results from the infill drilling programme and the contribution from the RE-6 exploration well. Production at Cambay grew 8% year-on-year, driven by successful well interventions and well ramp-up.

Gas development in the Raageshwari Deep Gas (RDG) field in Rajasthan continues to be a priority. Management Committee approval has been received on the RDG Field Development Plan for 100 million standard cubic feet per day (mmscfd) production and work on execution, planning and contracting is underway. In FY 2014-15, RDG gas production was 16 mmscfd and is expected to increase to 25 mmscfd during FY 2015-16.



VEDANTA LIMITEDRR Donnelley ProFilehkrdoc1 11.6.19HKR aquim0ma24-Jun-2015 08:41 EST942837 EX99_1 3311FORM 6-KSNGrupee10 rupee8HTM ESS0

Page 1 of 2

We are VedantaCompany OverviewManagement OverviewStatutory ReviewFinancial Reports

	FY 2014-15	FY 2013-14	% Change
Average Brent Prices – US\$/barrel	85.4	107.6	(21)

Crude oil prices fell sharply in the second half of FY 2014-15 as a result of growing supply, a lower demand outlook and OPEC's decision to maintain production levels. Average Brent prices for the year were lower by 21% at US\$ 85.4/bbl, as compared to FY 2013-14.

Financial Performance

		(in ₹ Crore, except as stated)		
	FY 2014-15	FY 2013-14*	% Change	
Revenue	14,645	18,762	(22)	
EBITDA	8,659	13,877	(38)	
EBITDA Margin	59%	74%		

* Proforma adjusted.

For FY 2014-15, net-revenue of ₹ 14,645 Crore was reported which was lower by 22% YoY. This decline was primarily due to a 20% lower rate of realisation and 3% lower volumes but was also partially offset by a 1.2% depreciation of average rupee rate YoY. The Brent averaged US\$ 85.4/bbl in FY 2014-15, driven by demand/supply imbalances. The result of this was lower oil realisation at US\$ 76.8/bbl for FY 2014-15. Rajasthan crude realisation for the year was at US\$ 76.4/bbl, Ravva was at US\$ 82.5/bbl and Cambay at US\$ 81.9/bbl.

EBITDA is lower by 38% compared to FY 2013-14, largely as a result of 12% higher operating expenses and a higher exploration charge of ₹ 1.098 Crore due to write off of ₹ 260 Crore on account of the HPHT well RX-11 in Ravva, ₹111 Crore on account of Nagayalanka-NW-1z well in KG Onshore and ₹ 99 Crore on account of write off of dry wells in Rajasthan. The balance exploration charge was mainly on account of write off of seismic and study costs. Cairn India remains focused on strengthening operating efficiency to improve overall costs. Operating cost at Rajasthan for FY 2014-15 ended at US\$ 5.8/boe, higher than FY 2013-14 on account of higher processing costs, increased well maintenance activities and lower production.

Projects

In line with global peers, we have revised capex for FY 2015-16 from US\$ 1.2 billion to US\$ 0.5 billion, while deferring the rest. Of this around 45% has been allocated to core fields, 40% to growth projects and remaining 15% for exploration. Further, we will undertake projects

In the core fields, our focus continues to be completing the polymer flood EOR project at Mangala, continued infill drilling in our onshore fields and sustenance projects at Mangala Port Terminal.

The Management Committee approved the Raageshwari Deep Gas FDP for 100 mmscfd and contracting for this project is currently underway. The two key packages for this project will be the pipeline and the gas terminal EPCs. Likewise, an application has been submitted to PNGRB regarding the authorisation of a pipeline under their policy for Tie-in Provisions. The Terminal EPC is presently in the tendering process and the gas project is expected to be completed by the end of FY 2016-17 subject to regulatory approvals.

Exploration & Development

Since the re-commencement of exploration in the Rajasthan block in March 2013, across FY 2013-14 and FY 2014-15, Cairn India has made 12 new discoveries and has drilled and tested 1.5 billion boe of in-place hydrocarbons with an additional 0.8 billion boe drilled but yet to be tested. Additionally, Cairn has Discovered 2C of 183 million boe in Rajasthan since resumption of exploration. An additional 166 million boe of Prospective 2C has been drilled and awaits testing.

In FY 2014-15, Cairn delivered the largest Exploration and Appraisal programme in its history, with 12 exploration and 22 appraisal

Both offshore assets have performed exceptionally during the year. The Ravva block achieved over 30,000 bopd in Q4 FY 2014-15 and production at Cambay grew 8% year-on-year.

Production upside in the near-term will come from other growth projects where we retain the flexibility and agility to switch on projects as they clear investment thresholds as oil prices improve.



VEDANTA LIMITEDRR Donnelley ProFilehkrdoc1 11.6.19HKR aquim0ma24-Jun-2015 08:41 EST942837 EX99_1 3311FORM 6-KSNGrupee10 rupee8HTM ESS0

Page 2 of 2

that are economically viable at current oil prices, while actively re-engineering projects and renegotiating contracts to improve viability. We have spent US\$ 1.1 billion in FY 2014-15 out of the announced programme of US\$ 3 billion, thus retaining the flexibility to invest the remaining US\$ 1.4 billion in the future as oil prices improve and more projects clear investment thresholds.

wells drilled; totalling 34 wells during the year. Of the exploration wells drilled in the year, 9 encountered hydrocarbons. In FY 2014-15, 6 additional discoveries were announced taking the total number of discoveries since resumption of exploration to 12.



 VEDANTA LIMITED
 RR Donnelley ProFile
 hkrdoc1 11.6.19
 HKR pf_rend
 24-Jun-2015 03:51 EST
 942837 EX99_1 34
 4

 FORM 6-K
 SNG
 HTM ESS
 0

Page 1 of 1

Vedanta Limited (formerly known as Sesa Sterlite Ltd. / Sesa Goa Ltd.)

Annual Report 2014-15

Management Discussion and Analysis

We will prioritise capital allocation for low-risk, high-potential prospects. We plan to invest in appraisal, testing and seismic activity across our assets.

During the next financial year, activity will continue to be focused upon appraisal of the Raageshwari Deep Gas Field and the key oil discoveries at DP, NL and V&V, with the objective of progressing these discoveries to development. Future programmes will also focus upon identification of additional prospects that will act to replenish the inventory of exploration prospects.

At the KG offshore block, detailed planning for the exploration drilling campaign is underway and drilling is anticipated in the first half of FY 2015-16. In South Africa, the group continues to interpret the 3D and 2D seismic data across its block and add to Prospective inventory with parallel discussions on going with our joint venture partner on contractual terms. In Sri Lanka, whilst the group has taken a non cash impairment charge, it will continue to seek solutions and options to farm out the interests.

Outlook

Despite the partial deferral of capex, we expect production volumes to increase in FY 2015-16 driven by our planned investment in the polymer flood at Mangala, the infill drilling across the Mangala Bhagyam and Aishwariya fields, infrastructure de-bottlenecking and sustenance projects.

Additionally, production upside in the nearterm will come from other growth projects where we retain the flexibility and agility to switch on projects as they clear investment thresholds as oil prices improve.

In Exploration, Cairn India will prioritise capital allocation for low-risk, high-potential prospects. Cairn India plans to spend around 15% of next year's capex on appraisal, testing and seismic activity across our assets.

Strategic Priorities

- Rajasthan development;
- Sustaining production at MBA fields through EOR, drilling campaign and facilities upgrade;
- Target world-class recovery and next generation of resources at Barmer Hill;
- Leverage gas potential through step-wise development ramp-up;
- Increase recovery from mature assets through infill drilling, technology adoption and development of satellite fields;
- Continue exploration and appraisal programme across the portfolio, focusing on Rajasthan; and
- Pursue extension of Production Sharing Contracts.



VEDANTA LIMITEDRR Donnelley ProFilehkrdoc1
11.6.19HKR aquim0ma24-Jun-2015 08:41 EST942837 EX99_1 3512'FORM 6-KSNGHTM ESS00

Page 1 of 1

We are VedantaCompany OverviewManagement OverviewStatutory ReportsFinancial Statements

Zinc-Lead-Silver (India)

Production Performance

	FY 2014-15	FY 2013-14	% Change
Production (kt)			
Total Mined metal	887	880	1
Zinc	774	770	1
Lead	113	110	3
Zinc Refined metal- Total	734	749	(2)
Integrated	721	743	(3)
Custom	13	6	_
Lead Refined metal- Total(1)	127	123	4
Integrated	105	111	(5)
Custom	22	12	_
Saleable Silver-Total			
(in tonnes) (2)	328	350	(6)
Integrated	266	301	(11)
Custom	62	49	<u> </u>

Mined metal production for the full year was 887,000 tonnes, marginally higher from a year ago and a new annual record.

- (1) Excluding captive consumption of 8 kt v/s 7 kt in FY 2014-15 v/s FY 2013-14.
- (2) Excluding captive consumption of 40.2 MT v/s 38.3 MT in FY 2014-15 vs. FY 2013-14.

Operations

Mined metal production for the full year was 887,000 tonnes, marginally higher from a year ago and a new annual record, with production in the second half of FY 2014-15 higher than the first half. This increase is in line with forecasts for the Rampura Agucha and Sindesar Khurd mines, and driven by higher ore production.

Integrated refined zinc, lead and silver metal production reduced by 3%, 5% and 11% respectively over FY 2013-14 due to lower mined metal production in the first half and temporarily lower silver grades at the Sindesar Khurd mine. However, higher mined metal production volumes over the second half of FY 2014-15 added to the mined metal inventory, a large part of which will be consumed in FY 2015-16.

(In US\$/T)	FY 2014-15	FY 2013-14	% Change
Average Zinc LME cash			
settlement prices	2,177	1,909	14
Average Lead LME cash			
settlement prices	2,021	2,092	(3)
Average Silver Prices US\$/ounce	18.1	21.4	(15)



VEDANTA LIMITEDRR Donnelley ProFilehkrdoc1 11.6.19HKR pf_rend24-Jun-2015 04:05 EST942837 EX99_1 3612FORM 6-KSNGrupee10HTM ESS0

Page 1 of 2

Vedanta Limited (formerly known as Sesa Sterlite Ltd. / Sesa Goa Ltd.)

Annual Report 2014-15

Management Discussion and Analysis

For the full year, revenues increased by 9% to ₹ 14,413 Crore primarily on account of higher zinc LME and sulphuric acid realisation.

Despite a weaker start, the prices moved higher driven by improving demand. LME zinc prices averaged US\$ 2,177 per tonne compared to US\$ 1,909 per tonne in the same period in FY 2013-14, an increase of 14%. Lead average prices were weak by 3% on the back of marginal higher supply and lower demand. Average silver prices reduced significantly by 15%.

Unit Costs

	FY 2014-15	FY 2013-14	% Change
Unit costs (1)			
Zinc (US\$ per tonne)	1,095	998	10
Zinc (Other than Royalty)			
(US\$/tonne)	870	837	4
Zinc (Other than Royalty)(₹/tonne)	53,200	50,700	5

 COP for the earlier period has changed due to reallocation of administrative expenses between zinc & lead.

The unit cost of zinc production was 5% higher at ₹ 53,200 per tonne as compared to the last year. The increase was primarily on account of long term wage agreement and higher landed coal cost, partly offset by higher acid realisation and lower diesel cost. Zinc cost with royalty increased as royalty rates were increased from 8.4% to 10% and lead royalty increased from 12.7% to 14.5%, w.e.f. September 1, 2014. Royalty rates for zinc and lead in India are the highest in the world and much higher compared to other base metals. In addition, an amount equal to 35% of royalty was provided w.e.f. January 12, 2015 for District Mineral Fund (DMF) (33%) and National Mineral Exploration Trust(NEMT) (2%), even as notification for (DMF) contribution under the Mines & Minerals Development & Regulation Act (MMDRA) Act is awaited.

Financial Performance

		(in ₹ Crore, ex	(cept as stated)
	FY 2014-15	FY 2013-14	% Change
Revenue	14,413	13,281	9
EBITDA	7,258	6,804	7
EBITDA Margin (%)	50%	51%	_

For the full year, revenues increased by 9% to ₹ 14,413 Crore primarily on account of higher zinc LME and sulphuric acid realisation, partly offset by lower silver prices and lower zinc & silver sales.

EBITDA for FY 2014-15 increased by 7% to ₹7,258 Crore, compared with ₹6,804 Crore during FY 2013-14. This increase was mainly contributed by higher Zinc LME prices and premium, partially offset by reduction in Lead and silver prices, lower metal sales volumes and higher CoP with increase royalty rates.

Projects

HZL is in the midst of a transition from open cast to underground mining. Historically, open cast mining has accounted for about 80% of total MIC production, which in future will be replaced by underground mines. It will gradually taper off production from open cast and by FY 2020-21, all production will be from the underground mines. The announced expansion of Rampura Agucha open pit will extend open pit life giving a sufficient cushion for underground transition. The ultimate open pit depth will go down by 50 metres to 420 metres, with preparatory work having started in Q4 FY 2014-15. Underground expansion is progressing well, and for FY 2015-16,



VEDANTA LIMITEDRR Donnelley ProFilehkrdoc1 11.6.19HKR pf_rend24-Jun-2015 04:05 EST942837 EX99_1 3612FORM 6-KSNGrupee10HTM ESS0

Page 2 of 2

significant progress is expected in terms of mine development and ore production.

HZL is enhancing its ore production capacity in Sindesar Khurd by 50%, from 2 mt to 3 mt. The shaft sinking project at Sindesar Khurd is ahead of schedule with the main shaft sinking almost complete; having reached the depth of over 1 km of the planned depth of 1.05 km. Development of associated infrastructure is also progressing well and production from the shaft is planned to commence ahead of schedule, in the latter half of 2018.

The progress of the underground shaft project at Rampura Agucha is behind schedule and has reached a depth of 650 metres of the planned depth of 950 metres. With the planned extension of the open cast mine, overall production from Rampura Agucha is expected to remain on track.



VEDANTA LIMITEDRR Donnelley ProFilehkrdoc1 11.6.19HKR aquim0ma24-Jun-2015 08:41 EST942837 EX99_1 3714FORM 6-KSNGHTM ESS0

Page 1 of 2

We are VedantaCompany OverviewManagement OverviewStatutory ReportsFinancial Reports

Exploration

During the year, gross additions of 19.4 mt were made to reserves and resources (R&R), prior to a depletion of 9.4 mt. Total R&R at March 31, 2015 were 375.1 mt, containing 35.3 mt of zinc-lead metal and 970 moz of silver. Overall mine life continues to be over 25 years.

Outlook

Significant progress is expected in terms of mine development and ore production from the underground mine projects. Rampura Agucha will continue to provide the majority of mined metal in FY 2015-16, although overall production from this mine will be less than in FY 2014-15. The gap in production will be made up primarily by higher volumes from Sindesar Khurd.

In FY 2015-16, mined metal production is expected to be higher from FY 2014-15, while integrated refined metal production, including silver, will be significantly higher as the company will process the available mined metal inventory from previous year.

The cost of production excluding royalty is expected to remain stable. There would be an additional outflow towards District Mineral Fund and National Mineral Exploration Trust in accordance with the MMDRA Act 2015 as mentioned above.

Strategic Priorities

- Progress on brownfield expansion of mines to achieve 1.2 mtpa of mined zinc-lead;
- Managing the transition from open-pit to underground mining at Rampura Agucha;
- Ramping up silver production volumes;
- Rampura Agucha open cast mine life extension;
- Asset optimisation and operational efficiencies to maintain cost leadership;
- Continue focus on adding reserves and resources through exploration.

Significant progress is expected in terms of mine development and ore production from the underground mine projects.

Zinc-Lead (Zinc International)

Production Performance

	FY 2014-15	FY 2013-14	% Change
Total Production (kt)	312	364	(14)
Production– Mined metal (kt)			
BMM	59	67	(12)
Lisheen	150	172	(13)
Skorpion (Refined metal)	102	125	(18)

Mined metal output for FY 2014-15 was 14% lower compared with FY 2013-14, primarily due to lower production at Lisheen by 22,000 tonnes, unplanned disruptions at Skorpion and lower ore grades.

The Lisheen mine, which is near the end of its life, is expected to cease production in mid FY 2015-16. At Skorpion, production was lower by 23,000 tonnes. This was primarily due to a fire incident in the cell house, resulting in the refinery shutting-down during January 2015 for 23 days, followed by a gradual ramp-up. The production loss was due to lower Zinc Feed grade (FY 2014-15: 8.7% vs. FY 2013-14: 9.6%).

The production at BMM was 12% down due to lower ore grades and the change in mining methods.

Unit Costs



VEDANTA LIMITEDRR Donnelley ProFilehkrdoc1 11.6.19HKR aquim0ma24-Jun-2015 08:41 EST942837 EX99_1 3714'FORM 6-KSNGHTM ESS00

Page 2 of 2

	FY 2014-15	FY 2013-14	% Change
Zinc (US\$ per tonne) CoP	1,382	1,167	19

The unit cost of production increased to US\$ 1,382 per tonne, up from US\$ 1,167 per tonne in FY 2013-14. This was mainly driven by reduced volumes, and increasing treatment and refining charges. Due to unplanned disruptions, maintenance expenses were higher, resulting in increased CoP.



VEDANTA LIMITEDRR Donnelley ProFilehkrdoc1 11.6.19HKR batof0ma24-Jun-2015 05:08 EST942837 EX99_1 386FORM 6-KSNGrupee10HTM ESS0

Page 1 of 1

Vedanta Limited (formerly known as Sesa Sterlite Ltd. / Sesa Goa Ltd.)

Annual Report 2014-15

Management Discussion and Analysis

At Skorpion, plans are in place to extend mine life with a new Life Of Mine Plan which is being extended from FY 2016-17 to FY 2018-19.

Financial Performance

		(in ₹ Crore, ex	ccept as stated)
	FY 2014-15	FY 2013-14	% Change
Revenue	3,606	4,015	(10)
EBITDA	1,082	1,282	(16)
EBITDA Margin	30%	32%	

EBITDA reduced by 16% to ₹ 1,082 Crore for FY 2014-15 due to lower volumes and higher cost, partially offset by higher zinc prices.

Projects

Gamsberg Phase 1 will partially replace the loss of production from Lisheen and restore production to over 300 ktpa. Project execution is in the final stages of planning. Capex has been re-phased in line with the Group strategy of optimising capex and focusing on critical pre-stripping and associated activities. The first ore production is planned for FY 2017-18, and the ramp-up to full production will be in line with the revised capex profile.

Outlook

In FY 2015-16 production volumes as expected to be c.220-230 kt.

Cost of production is expected to remain be in the range of c. US\$ 1,450/tonne to US\$ 1,500/tonne, as the mines go deeper.

The Lisheen mine is scheduled for closure in mid FY 2015-16.

At Skorpion, plans are in place to extend mine life from FY 2016-17 to FY 2018-19. This is being achieved by deepening of the current open pit to access additional reserves. Mine production will end in FY 2018-19 and oxide ore processing will continue until FY 2019-20 from stockpile.

At BMM, near-mine resource potential remains high. The Company is taking a focused approach to improve confidence in other deposits within the mining license, to firm up its plan for the next 5 years.

Strategic Priorities

- Execution of the Gamsberg project in a phased manner;
- Extending the mine life at Skorpion; and
- Smooth closure of the Lisheen mine.



VEDANTA LIMITEDRR Donnelley ProFilehkrdoc1 11.6.19HKR aquim0ma24-Jun-2015 08:41 EST942837 EX99_1 398'FORM 6-KSNGHTM ESS00

Page 1 of 1

We are VedantaCompany OverviewManagement ReviewStatutory ReportsFinancial Statements

Iron Ore

Production Performance

	FY 2014-15	FY 2013-14	% Change(3)
Production			
Saleable ore (mt)	0.6	1.5	(59)
Goa	_	_	
Karnataka	0.6	1.5	(59)
Pig iron(kt)	611	510	20
Sales			
Iron ore (mt)	1.2	0.0	
Goa	_	_	
Karnataka	1.2	0.0	
Pig iron (kt)	605	544	11

Production of pig iron ramped up from 510 kt in FY 2013-14 to a record production of 611 kt.

Operations

At Karnataka, production recommenced on February 28, 2015, following receipt of all requisite clearances and approvals, at an annual capacity of 2.29 mtpa. About 0.3 mt of saleable ore was produced during the quarter and the sales are expected to resume through e-auctions in Q1 FY 2015-16.

During Q4 FY 2014-15, the Ministry of Environment and Forest revoked its earlier order which had kept the environment clearances for iron ore mines in Goa in abeyance. We have been allocated an interim annual mining quantity of 5.5 mt of saleable ore. Mining is expected to commence after the monsoon season, following the expected receipt of the remaining approvals from the Government.

With effect from June 1, 2015, the export duty on low grade iron ore (< 58% Fe) has been reduced from 30% to 10% and it will enable the Goan iron ore prices to have improved prospects in this cycle of depressed iron ore prices.

Production of pig iron ramped up from 510 kt in FY 2013-14 to a record production of 611 kt. In March 2015, further de-bottlenecking of the pig iron plant was completed resulting in an increase in capacity from 625 kt to 700 kt.

Iron ore spot prices averaged US\$ 67.5 (FOB) for 62% Fe grade a tonne over FY 2014-15 and price pressures intensified as the year progressed.



 VEDANTA LIMITED
 RR Donnelley ProFile
 hkrdoc1 11.6.19
 HKR pf_rend
 24-Jun-2015 04:05 EST
 942837 EX99_1 40
 4

 FORM 6-K
 SNG
 rupee10
 HTM ESS
 0

Page 1 of 1

Vedanta Limited (formerly known as Sesa Sterlite Ltd. / Sesa Goa Ltd.)

Annual Report 2014-15

Management Discussion and Analysis

Approval for commencing production at 5.5 mt of saleable ore capacity received and we expect to resume operations post monsoons in Goa.

Financial Performance

		(in ₹ Crore, e	xcept as stated)
	FY 2014-15	FY 2013-14	% Change
Revenue	1,997	1,662	20
EBITDA	135	(230)	
EBITDA Margin	7%	(14%)	_

EBITDA in FY 2014-15 increased at ₹ 135 Crore, compared with a loss of ₹ (230) Crore in the previous year, due to sales volumes from Karnataka as well as better margins from the pig iron business.

The pace of the Liberia project execution has been impacted by the 'Ebola virus' situation for most of the year. The Company expects to progress exploration and commission a feasibility study in early FY 2016-17.

Outlook

Approval for commencing production at 5.5 mt of saleable ore capacity received and we expect to resume operations post monsoons in Goa. An aggressive cost-reduction agenda is being implemented to effectively counter low price environment.

Strategic Priorities

- Ramping-up Karnataka mines to its capacity;
- Resuming mining operations in Goa and recommencing exports;
- Work with Government for removal/revision of mining capacity; and
- Complete feasibility work at Western Cluster.



VEDANTA LIMITEDRR Donnelley ProFilehkrdoc1 11.6.19HKR aquim0ma24-Jun-2015 08:41 EST942837 EX99_1 419*FORM 6-KSNGHTM ESS0C

Page 1 of 1

We are VedantaCompany OverviewManagement OverviewStatutory ReportsFinancial Statements

Copper - India / Australia

Production Performance

	FY 2014-15	FY 2013-14	% Change
Production (kt)			
India – Cathode	362	294	23
Australia – Mined metal content	0	18	_

Full year copper cathode production at Tuticorin was a record at 362,000 tonnes, despite the 23 day planned maintenance shutdown in Q1 FY 2014-15.

Operations

Full year copper cathode production at Tuticorin was a record at 362,000 tonnes, despite the 23-day planned maintenance shutdown in Q1 FY 2014-15. The 160 MW power plant at Tuticorin continued to operate at a high Plant Load Factor of 86%.

Copper mine at Australia remains under care and maintenance and we continue to evaluate various options for restart.

	FY 2014-15	FY 2013-14	% Change
Average LME cash settlement prices (US\$			
per tonne)	6,558	7,103	(8)
Realised TCs/RCs (US cents per lb)	21.4	16.6	29

Average LME copper price fell by 8% while treatment and refining charges (TCs/RCs) increased by 29% compared to FY 2013-14.

Unit Costs

	FY 2014-15	FY 2013-14	% Change
Unit conversion costs (CoP) – (US cents per			
lb)	4.2	9.7	(57)

In the Tuticorin smelter, cost of production ('CoP') decreased from 9.7 US cents per/lb to 4.2 US cents per/ lb, mainly due to higher volumes, lower petroleum prices and power cost and higher by-product credits.

Recently, we have seen some pressure on copper prices but treatment and refining charges are expected to remain relatively strong. Global treatment and refining charges for 2015 have so far settled at higher levels compared to 2014, and we expect to realise over USc 24/lb for FY 2015-16.



VEDANTA LIMITEDRR Donnelley ProFilehkrdoc1 11.6.19HKR pf_rend24-Jun-2015 03:50 EST942837 EX99_1 424FORM 6-KSNGrupee10 rupee8HTM ESS0

Page 1 of 1

Vedanta Limited (formerly known as Sesa Sterlite Ltd. / Sesa Goa Ltd.)

Annual Report 2014-15

Management Discussion and Analysis

EBITDA for FY 2014-15 was significantly higher compared to the previous year. This increase was mainly driven by higher volumes with better operational efficiencies, higher TC/RC and lower cost of production.

Financial Performance

		(in ₹ Crore, except as stated)	
	FY 2014-15	FY 2013-14	% Change
Revenue	22,632	20,594	10
EBITDA	1,636	1,176	39
EBITDA Margin	7%	6%	

EBITDA for FY 2014-15 was ₹ 1,636 Crore, significantly higher compared with ₹ 1,176 Crore in the previous year. This increase was mainly driven by higher volumes with better operational efficiencies, higher TC/RC and lower cost of production.

Outlook

Production is expected to be stable around 400 kt with no planned maintenance activities scheduled in FY 2015-16.

Strategic Priorities

- Sustaining operating efficiencies and reducing our cost profile; and
- 4 Itpa project to expand capacity along with the flexibility to handle multiple grades of concentrate.



VEDANTA LIMITEDRR Donnelley ProFilehkrdoc1 11.8.19HKR aquim0ma24-Jun-2015 08:41 EST942837 EX99_1 436*FORM 6-KSNGHTM ESSOC

Page 1 of 1

We are VedantaCompany OverviewManagement OverviewStatutory ReportsFinancial Statements

Aluminium

Production Performance

	FY 2014-15	FY 2013-14	% Change
Production (kt)			
Alumina – Lanjigarh	977	524	86
Aluminium – Jharsuguda I	534	542	(1)
– Jharsuguda II	19	_	<u> </u>
Aluminium – Korba I	253	251	1
– Korba II	<u>71</u>	<u> </u>	
Total Aluminium	877	794	10

Production at Lanjigarh was robust and at record levels, allowing us to achieve 98% of the capacity of 1 mt

Operations

At the Lanjigarh Alumina refinery, FY 2014-15 production was robust and at record levels, allowing us to achieve 98% of the capacity of 1 mt. Production numbers for FY 2014-15 are not comparable to the previous year, due to a temporary suspension of production.

In FY 2014-15, production was stable at the 500 kt Jharsuguda-I and 245 kt Korba-I smelters.

We initiated a number of innovative and six sigma projects to increase operational efficiencies. Pot-lines and other facilities including billet and wire rods are now working much higher than design capacities, with improved recovery and quality.

We have also commenced the start-up of the first pot line of 312.5 kt of the 1.25 mtpa Jharsuguda II smelter, using surplus power from the 1,215 MW power plant. So far, 82 pots are under trial run. Ramp-up of the remaining pots of the first pot line commenced in April 2015, using power from one 600 MW unit of the 2,400 MW power plant.



VEDANTA LIMITEDRR Donnelley ProFilehkrdoc1
11.6.19HKR pf_rend24-Jun-2015 03:52 EST942837 EX99_1 449FORM 6-KSNGrupee10
rupee8HTM ESS0

Page 1 of 1

Vedanta Limited (formerly known as Sesa Sterlite Ltd. / Sesa Goa Ltd.)

Annual Report 2014-15

Management Discussion and Analysis

We commenced the start-up of the first pot line of 312.5 kt of the 1.25 mtpa
Jharsuguda II smelter, using surplus power from the 1,215 MW power plant.

Unit Costs

	FY 2014-15	FY 2013-14	% Change
Alumina Cost (US\$ per tonne)	356	358	(1)
Alumina Cost (₹ per tonne)	21,800	21,700	
Aluminium hot metal production			
cost	1,755	1,659	6
Jharsuguda I CoP (US\$ per tonne)	1,630	1,602	2
Jharsuguda I CoP (₹ per tonne)	99,700	96,900	3
Jharsuguda I Smelting Cost	907	889	2
BALCO CoP (US\$ per tonne)	1,961	1,781	10
BALCO CoP (₹ per tonne)	1,19,900	1,07,700	11
BALCO I Smelting Cost	1,177	1,082	9

In FY 2014-15, Alumina cost of production was US\$ 356 per tonne, almost flat on FY 2013-14.

The CoP of hot metal at Jharsuguda-I was ₹ 99,700 (US\$ 1,630) per tonne increased by 3%, compared to ₹ 96,900 (US\$ 1,602) per tonne FY 2013-14. The uplift was mainly due to higher purchased alumina prices and an increase in aluminium LME. However, higher alumina prices and higher e-auction coal prices were partially offset by operational efficiencies, with an improved linkage coal availability and lower specific power consumption.

The CoP at the 245 kt Korba-I was ₹ 1,19,900 (US\$ 1,961) per tonne as compared to ₹ 1,07,700 (US\$ 1,781) per tonne. This increase was due to high alumina cost, higher coal costs, and tapering of coal linkage by another 25% this year. However, this was partially offset by the improved operational efficiencies.

	FY 2014-15	FY 2013-14	% Change
Average LME cash settlement prices (US\$			
per tonne)	1,890	1,773	7

Average LME prices for Aluminium for the year were US\$ 1,890, an increase of 7% on the previous year's average price level of US\$ 1,773.

Financial Performance

		(in ₹ Crore, e	except as stated)
	FY 2014-15	FY 2013-14	% Change
Revenue	12,726	10,779	18
EBITDA	2,517	1,716	47
EBITDA Margin	20%	16%	



 VEDANTA LIMITED
 RR Donnelley ProFile
 hkrdoc1 11.6.19
 HKR aquim0ma
 24-Jun-2015 08:41 EST
 942837 EX99_1 45
 6

 FORM 6-K
 SNG
 rupee10
 HTM ESS
 0

Page 1 of 1

We are VedantaCompany OverviewManagement ReviewStatutory ReportsFinancial Reports

EBITDA for FY 2014-15 was up by 47% at ₹2,517 Crore, compared with ₹1,716 Crore in the previous year. This was due to higher LME prices and premium on metals, as well as additional volume from the new Korba-II smelter.

Projects

During the year, progress was made in securing raw material for our Alumina refinery, with the Government of Odisha granting Prospecting Licenses (PLs) for three laterite deposits. The exploration work is ongoing and we expect to start production in FY 2015-16 after receipt of the Mining Leases (ML). The approval for expansion of the Lanjigarh Alumina refinery has reached the final stages and Environmental Clearance is expected soon.

At the new 325 kt Korba-II smelter, 84 pots were commissioned during the year and produced 71,000 tonnes, which include 19,000 under trial run. Ramp up to full capacity will take place during H1 FY 2015-16, along with the ramp up of the 1,200 MW power plant. Out of the two captive power units of 300 MW each, the first unit is expected to be commissioned in Q1 FY 2015-16. The BALCO 270 MW power plant will be available for captive consumption as a back-up for pot ramp-up support.

We have also commenced the start-up of the first pot line of 312.5 kt of the 1.25 mtpa Jharsuguda II smelter, using surplus power from the 1,215 MW power plant. Eighty two pots have been started during the last quarter of FY 2014-15 and are under trial run. Ramp-up of the remaining pots of the first pot line commenced in April 2015, using power from one 600 MW unit of the 2,400 MW power plant.

In the recent coal block auctions conducted by the Government, BALCO was successful in securing two coal mines, which are ready for production; Chotia Block with reserves of 15.5 mt and annual production capacity of 1mtpa; and Gare Palma IV/1 Block with reserves of 44 mt and capacity of 6 mtpa.

We will commence production at the Chotia mine over the next few months, after transfer of the mining lease and other statutory approvals. BALCO has appealed regarding the Government's rejection of its winning bid for the Gare Palma IV/1 block and the matter is sub-judice.

Despite a successful bid, for Gare Palma, the Government has challenged the award and the matter is now sub jurisdiction.

Outlook

During FY 2015-16, the Company will produce and consume 1.7 mt of Alumina from Lanjigarh refinery, the balance requirements will be imported (largely tied up with major Alumina producers). For producing Alumina, the main sources of bauxite will be 2 mt from captive mines at BALCO, but sourced from other domestic bauxite mines and imports (apart from availability of laterite).

The Company has Prospecting Licences for three laterite mines in Odisha and exploration is in progress. We expect to commence mining in the second half of FY 2015-16.

Strategic Priorities

- Secure captive refinery feed to realise the full potential of cost efficiencies and increase capacity utilisation;
- · Ramp up Aluminium capacity;
- Laterite mining;
- Commencement of coal block operations at BALCO; and
- Lanjigarh refinery expansion to 4 mpta.

During the year, progress was made in securing raw material for our Alumina refinery, with the Government of Odisha granting Prospecting Licenses (PLs) for three laterite deposits.



VEDANTA LIMITEDRR Donnelley ProFilehkrdoc1
11.6.19HKR pf_rend24-Jun-2015 03:52 EST942837 EX99_1 466FORM 6-KSNGrupee10HTM ESS0

Page 1 of 1

Vedanta Limited (formerly known as Sesa Sterlite Ltd. / Sesa Goa Ltd.)

Annual Report 2014-15

Management Discussion and Analysis

The 1,980 MW power plant at Talwandi Sabo is expected to ramp up to capacity during FY 2015-16.

Power

Production Performance

	FY 2014-15	FY 2013-14	% Change
Power Sales (MU)	9,859	9,374	5
MALCO and Wind Energy	1,341	1,359	(2)
BALCO 270 MW	89	390	(77)
$600 \; \mathrm{MW}^{(1)}$	10	_	<u> </u>
Jharsuguda 2400 MW	7,206	7,625	(5)
TSPL ⁽²⁾	1,213	<u> </u>	

- (1) Includes production under trial run 10 million units in FY 2014-15
- (2) Includes production under trial run 264 million units in FY 2014-15

Operations

The Jharsuguda 2,400 MW power plant, operated at a lower Plant Load Factor (PLF) of 39% during FY 2014-15 due to lower market demand. However, during FY 2015-16 significant capacity is expected to be utilised internally, as we operate the plant for ramp-up of aluminium pot lines.

Out of the two 300 MW units of the 1,200 MW Korba Power Plant destined for commercial power: one 300 MW unit is currently under trial run, and will be commissioned during Q1 FY 2015-16; the second commercial unit is expected to be commissioned during Q2 FY 2015-16.

At the Talwandi Sabo power plant, the first 660 MW unit has started commercial power generation with another unit synchronised. The 1,980 MW power plant is expected to ramp up to capacity during FY 2015-16.

Unit Costs*

	FY 2014-15	FY 2013-14	% Change
Sales realisation (₹/kwh)	3.25	3.54	(8)
Cost of production (₹/kwh)	2.14	2.23	(4)

^{*} Excludes TSPL



 VEDANTA LIMITED
 RR Donnelley ProFile
 hkrdoc1 11.6.19
 HKR aquim0ma
 24-Jun-2015 08:41 EST
 942837 EX99_1 47
 9*

 FORM 6-K
 SNG
 rupee10
 HTM ESS OC
 00

Page 1 of 1

We are VedantaCompany OverviewManagement OverviewStatutory ReportsFinancial Statements

Financial Performance

		(in ₹ Crore, ex	xcept as stated)
	FY 2014-15	FY 2013-14	% Change
Revenue	3,628	3,574	2
EBITDA	873	1,025	(15)
EBITDA Margin	24%	29%	

EBITDA reduced by 15% at ₹873 Crore, mainly due to lower average sales realisation and demand at 2,400 MW Jharsuguda power plant despite additional power sold from newly commissioned unit of TSPL.

Outlook

During FY 2015-16, we will continue to increase capacity utilisation at Jharsuguda and bring new capacity at Korba and Talwandi Sabo.

Strategic Priorities

- Enhance access to power transmission facilities; and
- Complete the 1,980 MW Talwandi Sabo power project.

Port Business

The Vizag General Cargo Berth (VGCB) tonnage handled increased by 48% to 7 mt, compared to 4.7 mt in FY 2013-14 and generated an EBITDA of ₹65 Crore (₹24 Crore in FY 2013-14).

VGCB is one of the deepest coal terminals on the eastern coast of India, which enables docking of large cape-size vessels.

The Vizag General Cargo Berth (VGCB) tonnage handled increased by 48% to 7 mt, compared to 4.7 mt in FY 2013-14 and generated an EBITDA of ₹65 Crore.



 VEDANTA LIMITED
 RR Donnelley ProFile
 hkrdoc1 11.6.19
 HKR pf_rend
 24-Jun-2015 04:52 EST
 942837 EX99_1 48
 13

 FORM 6-K
 SNG
 rupee10 rupee8
 HTM ESS
 0

Page 1 of 2

Vedanta Limited (formerly known as Sesa Sterlite Ltd. / Sesa Goa Ltd.)

Annual Report 2014-15

Financial Review

Financial Highlights:

- Strong underlying results, on the back of diversified portfolio, in a weak commodity price environment
- Revenue at ₹73,364 Crore
- EBITDA at ₹ 22,226 Crore; EBITDA margin of 41%
- Attributable underlying PAT at ₹ 5,060 Crore
- Gross debt reduced by ₹ 2,800 Crore during the year, Cash & Cash equivalents of over ₹ 46,200 Crore
- Free Cash Flow post capex of ₹3,400 Crore
- Contribution of ₹27,900 Crore to the Indian Exchequer during the year, in the form of taxes, duties, royalties and profit petroleum
- Exceptional items include a one-time non-cash charge of

 ▼ 19,956 Crore, pertaining to Cairn India acquisition goodwill and assets, on account of a steep fall in crude oil prices.
- Final dividend of ₹ 2.35 per share, taking the total dividend to ₹ 4.10 per share

FY 2013-14 (Adjusted		
Pro-forma)	Particulars (In ₹ Crore, except as stated)	FY 2014-15
72,591	Net Sales/Income from operations	73,364
25,603	EBITDA	22,226
47%	EBITDA margin ¹ (%)	41%
6,111	Finance cost	5,659
2,210	Other Income	2,367
(505)	Forex loss/ (gain)	(611)
21,937	Profit before Depreciation and Taxes	19,363
5,584	Depreciation	5,110
2,840	Amortisation of goodwill	2,050
13,514	Profit before Exceptional items	12,204
167	Exceptional Items	22,129
1,000	Taxes	1,448
12,347	Profit After Taxes	(11,373)
12,514	Profit After Taxes (before Exceptional)	10,183
59%	Minority Interest before Exceptional	50%
5,005	Attributable PAT after exceptional item	(15,646)
16.88	Basic Earnings per Share (₹/share)	(52.77)
5,172	Attributable PAT (before Exceptional)	5,060
17.44	Earnings per Share before Exceptional (₹	ŕ
	/share)	17.07
60.50	Exchange rate (₹/US\$) – Average	61.15
60.10	Exchange rate (₹/US\$) – Closing	62.59

1. Excludes custom smelting at Zinc and Copper India operations

Revenue

Revenue for the year remained strong, up by 1% at ₹73,364 Crore. Higher volumes in Copper India, aluminium ramp up at Korba, commissioning of Unit I at TSPL and iron ore sales from Karnataka partially offset weaker commodity prices in the later half of the year.

EBITDA and EBITDA Margin

EBITDA for the full year was ₹ 22,226 Crore, a decline of 13% due to lower volumes, increased exploration costs, lower prices and higher profit petroleum in the Oil & Gas segment. This was supplemented by lower volumes during H1 FY 2014-15 and higher costs of production on account of increase in royalty rates and coal prices at Zinc India. Weaker oil prices were significantly offset by stronger Zinc and Aluminium premium and prices during the year.

Depreciation and Amortisation

assessment. In addition to the same, other onetime adjustments in the Oil & Gas business relating to de-commissioning expenses led to lower depreciation during the year. Consequently, the depreciation charge for the year is lower by ₹ 474 Crore.

This was partially offset by higher depreciation charge at Cairn India, with effect from April 1, 2014, on account of change in depreciation method from Straight Line Method (SLM) to Unit of Production (UOP) on tangible assets by ₹ 401 Crore. Capitalisation of aluminium pot-lines at Korba Plant II and Unit I of TSPL during Q2, supplemented by capitalisation of pipeline expenses at Cairn during Q4; effective for the full year added to the depreciation for the year. Thus depreciation for the full year was at ₹ 5,110 Crore as compared to ₹ 5,584 Crore in FY 2013-14.

Amortisation of goodwill for the year FY 2014-15 was lower by ₹790 Crore at ₹2,050 Crore, mainly due to accelerated charge in the



VEDANTA LIMITED 24-Jun-2015 04:52 EST 942837 EX99_1 48 RR Donnelley ProFile hkrdoc1 11.6.19 HKR pf_rend FORM 6-K HTM ESS 00 Page 2 of 2 SNG

The Company has with effect from April 1, 2014, revised the estimated useful lives of various assets in its metals, mining and power businesses, based on a technical study and management's

previous year at Lisheen.



VEDANTA LIMITEDRR Donnelley ProFilehkrdoc1 11.6.19HKR aquim0ma24-Jun-2015 08:41 EST942837 EX99_1 4918FORM 6-KSNGrupee10HTM ESS0

Page 1 of 2

We are VedantaCompany OverviewManagement OverviewStatutory ReviewFinancial Reports

Net Interest

Finance cost was 7% lower at ₹ 5,659 Crore as compared to ₹ 6,111 Crore in the previous year. This was on account of initiatives pertaining to lower cost refinancing of external loans including FCCBs, project loans as well as part repayment of Cairn India acquisition related intercompany loan from parent, Vedanta Resources Plc.

Other income for the full year was at ₹2,367 Crore, which was higher than the corresponding previous year at ₹2,210 Crore. The full year income is higher than previous year, given better investment in certain class of instruments are deferred for couple of years. This was also significantly lower than other income recognised at HZL and Cairn India due to partial adoption of AS 30 at Vedanta Ltd., compared to complete adoption of the same at these subsidiaries. The full year income is higher than previous year, given better returns on our invested cash.

Exceptional Items

Exceptional items included ₹ 19,180 Crore of impairment charge relating to goodwill created on acquisition of Cairn India. The impairment was triggered by a steep fall in crude oil prices, leading to a downward revision of the carrying values on books. Sri Lankan exploratory assets in the Oil & Gas segment have also been impaired by ₹ 505 Crore (as announced by Cairn India Ltd.) given the commercial non-viability of the discovery in light of a softer oil price outlook. Further, ₹ 281 Crore is due to impairment of acquisition goodwill related to Copper Mines of Tasmania, Australia.

The above mentioned impairment is a noncash charge and does not affect any of the Group's financial covenants or its funding position or its earning capacity.

In addition to the above, full year exceptional items also include ₹ 2,128 Crore (gross of tax), provided for in the first half of the year, resulting from change in method of depreciation at Cairn India for the period up to March 31, 2014. This was supplemented by ₹ 34 Crore, relating to provision recognised in respect of investment in the cancelled coal

higher exploration and development spend in Cairn India. This was further accentuated by deferred tax assets in FY 2013-14 in the standalone business on losses.

Attributable Profit after Tax (before Exceptional Items)

As a result of lower EBITDA, on account of weak commodity prices being more than offset by lower finance costs, depreciation, amortisation and minority interests attributable profit after tax (before exceptional items) for the year FY 2014-15 was stable at ₹ 5,060 Crore, against ₹ 5,172 Crore in FY 2013-14.

Minority interest at 50% for the year (59% in FY 2013-14) was driven by higher profitability in fully-owned Aluminium and Copper businesses and lower profit in the Oil & Gas subsidiary.

Earnings per share

The earnings per share before exceptional items was almost flat at ₹ 17.07 per share for the FY 2014-15 compared to ₹ 17.44 per share for the previous year.

Dividend

The Board declared a final dividend of ₹2.35 per share. The total dividend including interim dividend for FY 2014-15 is ₹4.10 per share. The total dividend outgo will be ₹1,216 Crore.

Shareholders Fund

Total shareholders' funds as on March 31, 2015 aggregated ₹ 53,875 Crore, compared to ₹ 73,009 Crore at March 31, 2014. The decrease is mainly on account of goodwill amortisation.

Reserves and surplus

As on March 31, 2015, reserves and surplus of the Company aggregated ₹53,579 Crore.

Net Fixed Assets

The net fixed assets as on March 31, 2015,

We continue to have a strong balance sheet with cash and liquid investments of ₹ 46,212 Crore as on March 31, 2015.



 VEDANTA LIMITED
 RR Donnelley ProFile
 hkrdoc1 11.6.19
 HKR aquim0ma
 24-Jun-2015 08:41 EST
 942837 EX99_1 49
 18

FORM 6-K SNG rupee10 HTM ESS

Page 2 of 2

blocks of the Company in September 2014, pursuant to the Supreme Court's decision.

Non-Operational Forex Loss/Gain

FY 2014-15 includes a net forex gain of ₹611 Crore, primarily due to the impact of the weaker rupee on the dollar denominated cash and liquid investments at Cairn India.

Taxation

Tax charge in FY 2014-15 is ₹ 1,448 Crore (₹ 2,019 Crore before exceptional item with tax rate of 16%) compared to ₹ 1,000 Crore (tax rate 7%) in FY 2013-14.

The movement in effective tax rate is primarily driven by higher deferred tax recognised due to

was ₹ 91,066 Crore. This comprises ₹ 38,748 Crore as Capital work in progress as on March 31, 2015.

Balance sheet

We continue to have a strong balance sheet with cash and liquid investments of ₹ 46,212 Crore as on March 31, 2015, which is mostly invested in debt related mutual funds, bank deposits and bonds. Gross debt at Vedanta Ltd. was ₹ 77,752 Crore as at March 31, 2015.

This comprises long-term loans of ₹ 64,116 Crore and short-term working capital loans of ₹ 13,636 Crore. The loan in INR currency is ₹ 33,512 Crore and balance ₹ 44,240 Crore is in US dollar. Average rate of borrowing was 7.9 % in FY 2014-15. Average debt maturity is 2.6 years.

The Company has its long-term rating at AA+ / outlook negative from CRISIL.



SNG

Page 1 of 2

Vedanta Limited (formerly known as Sesa Sterlite Ltd. / Sesa Goa Ltd.)

Annual Report 2014-15

Principal Risks and Uncertainties

FORM 6-K

Our risk management framework is designed to be a simple, consistent and clear for managing and reporting risks from the Group's businesses to the Board.

Our businesses are exposed to variety of risks, which are inherent to an international mining and resources organisation. Resource companies carry with it a significant element of constantly evolving risks, making it essential for them to develop necessary systems to manage the risks, while simultaneously balancing the relative risk/reward equations demanded by its stakeholders. In addition, the nature of our business operations is long term, resulting in several of the identified risks being enduring in nature.

Our risk management framework is designed to be a simple, consistent and clear for managing and reporting risks from the Group's businesses to the Board. Risk management is embedded in our critical business activities, functions and processes. Materiality and tolerance for risk are key considerations in our decision-making. The framework helps the organisation meet its objectives through alignment of operating controls to the mission and vision of the Group.

Our management systems, organisational structures, processes, standards, code of conduct together form the system of internal control that govern how we conduct the Group's business and manage the associated risks.

We have a multi-layered risk management framework aimed at effectively mitigating various risks, which our businesses are exposed to in the course of their operations as well as in their strategic actions. We identify risk at the individual business level for existing operations as well as for ongoing projects through a consistently applied methodology, using the Turnbull matrix.

Formal discussion on risk management happens in business level review meetings at least once in a quarter. The respective businesses review the risks, change in the nature and extent of the major risks since the last assessment, control measures established for the risk and further action plans. The control measures stated in the risk matrix are also periodically reviewed by the business management teams to verify their

The Board of Directors has the ultimate responsibility for management of risks and for ensuring the effectiveness of internal control systems. The Audit Committee aids the Board in this process by identification and assessment of any changes in risk exposure, review of risk control measures and by approval of remedial actions, where appropriate.

The Audit Committee is in turn supported by the Board Level Risk Management Committee, which helps the Audit Committee in evaluating the design and operating effectiveness of the risk mitigation programme and the control systems.

In addition to the above structure, other key risk governance and oversight committees include following:

- **CFO Committee** has an oversight on the treasury related risks. This committee comprises Group CFO, business CFOs and Treasury Heads at respective businesses
- Group Capex Sub-Committee which evaluates risks while reviewing any capital investment decisions as well as institutes a risk management framework in expansion projects
- Vedanta Board Level Sustainability
 Committee which looks at sustainability
 related risks. This committee is headed
 by a Non-Executive Director and has
 Group CEO and other business leaders
 as its members

As stated above, every business division in the Group has developed its own risk matrix of Top 20 risks, which gets reviewed at Business Management Committee level. In addition, business divisions have also developed their own risk registers depending on size of operations and number of SBUs / locations. These risks get reviewed in SBU level meetings.

Our principal risks, which have been assessed according to impact and likelihood, are described on the following pages. The order in which these risks appear does not necessarily reflect the likelihood of their occurrence or the



 VEDANTA LIMITED
 RR Donnelley ProFile
 hkrdoc1 11.6.19
 HKR pf_rend
 24-Jun-2015 04:52 EST
 942837 EX99_1 50
 50

SNG

HTM ESS 0 Page 2 of 2

effectiveness.

FORM 6-K

These meetings are chaired by business CEOs and attended by CFOs/COOs, senior management and concerned functional heads. Risk officers have been formally nominated at all operating businesses as well as Group level, whose role is to create awareness on risks at senior management level and to develop and nurture a risk management culture within the businesses. Risk mitigation plans form an integral part of KRA/KPI process of process owners. Structured discussion on risk management also happens at SBU levels on their respective risk matrix and mitigation plans. Governance of risk management framework in the businesses is anchored with their leadership team.

relative magnitude of their impact on our business. While our risk management framework is designed to help the organisation meet its objectives, there can be no guarantee that our risk management activities will mitigate or prevent these or other risks from occurring.



VEDANTA LIMITED RR Donnelley ProFile 24-Jun-2015 08:49 EST HKR aquim0ma 942837 EX99 1 51 FORM 6-K SNG HTM ESS

Page 1 of 1

We are Vedanta

Company Overview Management Review

Statutory Reports

Financial Statements

Risk

Strategy Impact

Delay in commencement of production facilities in aluminium business



Some of our projects have been completed (pending commissioning) or are nearing completion. The timing, implementation and cost of these expansion projects is subject to a number of risks, including a delay in obtaining necessary approvals, which may delay or prevent us from commencing commercial operations at some of these projects, availability of power at commercially reasonable rates etc.

Challenges in resumption, continuation of iron ore business



The iron ore business has faced temporary suspension and Goa iron ore is yet to commence its operation

Transitioning of zinc and lead mining operations from open pit to underground mining



Our zinc and lead mining operations in India are transitioning from an open pit mining operation to underground mining operation. Difficulties in managing this transition may result in challenges in achieving stated business milestones.

Mitigation

We continue our efforts to secure Jharsuguda on commercially key raw material linkages for our viable terms. alumina / aluminium business. We are also pursuing multiple options for bauxite sourcing with the Government of Odisha. Volumes are gradually ramping up across our Aluminium and Power businesses, and we have received the approval to start our 1,200 MW power plant in Korba. We are pursuing the deemed CPP route under the Electricity Act to resolve availability of power at

The Honourable Supreme Court ('The Court') in India lifted the ban on mining in the State of Goa, in April 2014, subject to certain conditions.

The Indian Ministry of Environment and Forest has also revoked its earlier order, which had kept environment clearances for iron ore mines in Goa in abeyance. We have been allocated with an interim annual mining quantity of 5.5 mt of saleable ore based on the state wide cap of 20 mtpa for

We are working with internationally renowned engineering and technology partners towards ensuring a smooth transition from open pit to underground mining, with a major focus on safety aspects.

Technical audits are being carried out by independent agencies.

Reputed contractors have been engaged to ensure completion of the project on indicated time lines.

These mines will be developed using best-in-class technology and equipment, and ensuring the highest level of productivity and safety.

Infrastructure-related challenges are being addressed, with requisite approvals for the commencement of production facilities are being pursued.

A strong management team is in place and continues to work towards sustainable low production costs, operational excellence and securing key raw material linkages.

FY 2014-15, which the Group expects to be progressively increased in the coming years.

Mining is expected to commence post monsoons, after receipt of remaining approvals from the Indian Government. We are working towards securing the necessary permissions for commencement of operations.

Aggressive cost reduction initiatives are also underway at our iron ore business.

We are inducting employees and contractors in our system with underground mining expertise. Our employees are also gaining experience working abroad in underground mines to accentuate skill development.

Stage gate process is in place to ensure we frequently review risk and remedy. Robust quality control procedures have also been implemented to check safety and quality of services, design, and actual physical work.

Additional output from cut V of the open pit as well as ramp up from some of the mines is expected to smoothen this transition.



VEDANTA LIMITED RR Donnelley ProFile 24-Jun-2015 04:52 EST HKR pf rend FORM 6-K SNG

Vedanta Limited (formerly known as Sesa Sterlite Ltd. / Sesa Goa Ltd.)

Annual Report 2014-15

Principal Risks and Uncertainties

Risk

Strategy Impact

Discovery risk



The increased production rates from our growth oriented operations places demand on exploration and prospecting initiatives to replace reserve and resources at a pace faster than depletion. A failure in our ability to discover new reserves, enhance existing reserves or develop new operations in sufficient quantities to maintain or grow the current level of our reserves could negatively affect our prospects. There are numerous uncertainties inherent in estimating ore and oil and gas reserves, and geological, technical and economic assumptions that are valid at the time of estimation. These may change significantly when new information becomes available.

Mitigation

Our strategic priority is to add to our reserves and resources by extending resources at a faster rate than we deplete them, through continuous focus on drilling and exploration programmes.

In order to achieve this, we have developed an appropriate organisation and allocated adequate financial resources

for exploration. International technical experts and agencies are working closely with our exploration team to build on this target.

We continue to work towards long-term supply contracts with mines.

Extension of **Production Sharing** Contract of Cairn beyond 2020 or extension at less favourable terms



Cairn India has 70% participating interest in Rajasthan Block. The **Production-Sharing Contract** (PSC) of Rajasthan Block runs till 2020. Challenges in extending Cairn's Production-Sharing Contract beyond 2020, or extension at less favourable terms, may have implications.

We are in continuous dialogue with the Indian Government and relevant stakeholders. The Production-Sharing Contract has certain in-built options for

extension: Cairn has already applied for an extension and the matter is being pursued with all stakeholders.

Loss of assets or profit due to natural calamities.



Our operations may be subject to We have taken appropriate a number of circumstances not wholly within the Group's control. These include damage to appointed an external agency to or breakdown of equipment or infrastructure, unexpected geological variations or technical issues, extreme weather conditions and natural disasters, any of which could adversely affect production and/or costs.

Group insurance cover to mitigate this risk. We have review the risk portfolio and adequacy of this cover and to assist us in our insurance portfolio. Our underwriters are reputed institutions and

have capacity to underwrite our risk. There is an established mechanism of periodic insurance review place at all entities.

However, any occurrence not fully covered by insurance could have an adverse effect on the Group's business.



VEDANTA LIMITED RR Donnelley ProFile 24-Jun-2015 08:49 EST HKR aquim0ma FORM 6-K SNG **HTM ESS**

Page 1 of 1

Financial

Statements

Company Management Statutory We are Vedanta Overview Review Reports

Risk

Reliability and predictability in operational performance

Strategy Impact



Our operations are subject to conditions and events beyond our control that could, among other matters, increase our mining, transportation or production costs, disrupt or halt operations at our mines, smelters and power plants and production facilities for varying lengths of time or even permanently. These conditions and events include disruptions in mining and production due to equipment failures, unexpected maintenance problems and other interruptions. non- availability of raw materials of appropriate quantity and quality for our energy requirements, disruptions to or increased cost of transport services or strikes and industrial actions or disputes.

Mitigation

Asset utilisation and cost of production ('CoP') continues to be a priority. We carry out periodic benchmarking of cost of production and other operational efficiencies with the objective of being in the top decile in all the businesses on CoP. We have employed reputable consultancy firms to advise on improving overall operational efficiencies.

A structured asset optimisation programme operates in the Group, and the role of the asset optimisation function in each business has been enlarged and elevated in the organisation structure.

We are also pursuing savings and synergy initiatives in procurement and marketing, in order to reduce costs and improve performance of our operations. The procurement initiatives include aspects, such as optimising supplier portfolio and combing purchasing at Group level, combining logistics activities, improve asset flexibility to process a wider range of commodities and develop closer relationships with key vendors to get benchmark performance.

Fluctuation in commodity prices (including oil)



Prices and demand for the Group's products are expected to remain volatile / uncertain and strongly influenced by global economic conditions. Volatility in commodity prices and demand may adversely affect our earnings, cash flow and reserves.

portfolio, which acts as a hedge against fluctuations in commodities and delivers cash flows through the cycle.

We consider exposure to commodity price fluctuations to be an integral part of our Group's business and its usual policy is to sell its products at prevailing market prices, and not to enter into price hedging arrangements other than for businesses of custom smelting and purchased Alumina, where back-to-back hedging is used

Our Group has a well-diversified to mitigate pricing risks. In exceptional circumstances, we may enter into strategic hedging but only with prior approval of the Executive Committee. The Group monitors the commodity markets closely to determine the effect of price fluctuations on earnings, capital expenditure and cash flows. The CFO Committee reviews all commodity-related risks and suggests necessary courses of action as needed by business divisions. Our focus is on cost control and cost reduction.



VEDANTA LIMITEDRR Donnelley ProFilehkrdoc1 11.6.19HKR pf_rend24-Jun-2015 04:52 EST942837 EX99_1 545FORM 6-KSNGgrow valueHTM ESS0

age 1 of 1

Vedanta Limited (formerly known as Sesa Sterlite Ltd. / Sesa Goa Ltd.)

Annual Report 2014-15

Principal Risks and Uncertainties

Risk

Strategy Impact

Currency exchange rate fluctuations



Our assets, earnings and cash flows are influenced by a variety of currencies due to the diversity of the countries in which we operate. Fluctuations in exchange rates of those currencies may have an impact on our financials.

Although the majority of the Group's revenue is tied to commodity prices that are typically priced by reference to the US dollar, a significant part of its expenses are incurred and paid in local currency. Moreover, the Group borrowings are significantly denominated in US dollars, while a large percentage of cash and liquid investments are held in other currencies, mainly in the Indian rupee. Any material fluctuations of these currencies against the US dollar could result in lower profitability or in higher cash outflows towards debt obligations.

Mitigation

We do not speculate in forex. We have developed robust controls in forex management to hedge currency risk liabilities on a back-to-back basis.

The CFO Committee reviews our forex-related matters periodically and suggests necessary courses of action as may be needed by businesses from time to time, and within the overall framework of our forex policy.

We seek to mitigate the impact of short-term movements in currency on businesses, by hedging short-term exposures progressively based on their maturity. However, large or prolonged movements in exchange rates may have a material adverse effect on the Group's businesses, operating results, financial condition and/or prospects.

Political, legal and regulatory risks



We have operations in many countries around the globe, which have varying degrees of political and commercial stability.

The political, legal and regulatory regimes in the countries we operate in may result in higher operating costs, restrictions such as the imposition or increase in royalties or taxation rates, export duty, impact on mining rights / ban and change in legislation pertaining to repatriation of money.

We may also be affected by the political acts of governments including resource nationalisation and legal cases in these countries over which we have no control.

We, together with our business divisions, monitors regulatory and political developments on continuous basis. Our focus has been on communicating responsible mining credentials through representations of two Government and industry associations.

We continue to demonstrate the Group's commitment to sustainability through actively engaging with proactive environmental, safety and

CSR practices, including local community, media and NGOs.

We are SOX and SEC-related compliant organisations. We have an online portal for compliance monitoring. Appropriate escalation and review mechanisms are in place. Competent in-house legal organisation exists at all the businesses. A framework for monitoring against Anti Bribery and Corruption guidelines is also in place.



VEDANTA LIMITED RR Donnelley ProFile 24-Jun-2015 08:49 EST HKR aquim0ma 942837 EX99 1 55 FORM 6-K SNG HTM ESS

Page 1 of 1

Statutory Company Management Financial We are Vedanta Overview Review Reports Statements

Risk

Strategy Impact

Tax related matters



Our businesses are in tax regime and change in any tax structure may impact our profitability

Breaches in Information / IT security



Like many other global organisation, our reliance on computers and network technology is increasing. These systems could be subject to security breaches resulting in theft, disclosure or corruption of key / strategic informations. Security breaches could also result in misappropriation of funds or disruptions to our business operations. A cyber security breach could have an impact on business operations.

Liquidity risk



The Group may not be able to meet its payment obligations when due or unable to borrow funds in the market at an acceptable price to fund actual or equivalents and liquid financial proposed commitments. A sustained adverse economic downturn and/or suspension of its operation in any business, effecting revenue and free cash flow generation, may cause some stress on the Company's financing and covenant compliance and its ability to raise financing at competitive terms. Any constraints on up streaming of funds from the subsidiaries to the Group may affect the liquidity position at the Group level.

Mitigation

We have a robust organisation in against some of our Group place at business and Group level to handle tax-related matters. We engage, consult and take opinion from reputed tax consulting firms. Reliance is placed on appropriate legal opinion and precedence. Recently the Government has taken an aggressive stance

Appropriate organisation is in place at respective businesses for information and IT security. IT security policies and procedures are defined at individual businesses.

We seek to manage cyber security risk through increased standards, ongoing monitoring of threats and awareness

The Group generates sufficient cash flows from current operations which, together with the available cash and cash asset investments, provide shortterm and long-term liquidity.

The volume ramp up and our efforts to optimise Opex and Capex are expected to provide cash flow that will reduce gearing in the medium term. Cairn India has announced a reduction in Capex, which will help maintain positive free cash flows at current oil prices and retain the flexibility to invest in growth projects as oil price improves and costs are further optimised.

Anticipated future cash flows and undrawn committed facilities are expected to be sufficient to meet the ongoing companies in regards to their tax matters.

We continue to take appropriate legal opinions and actions on these matters to mitigate the impact of these actions on the Group and its subsidiaries.

initiatives throughout the organisation. An IT system is in place to monitor logical access controls.

We continue to carry out IT security reviews by experts periodically and improve IT security standards.

capital investment programme and liquidity requirement of the Group in the foreseeable future. The Group has sufficient experience in raising and refinancing debt (c US\$ 35 billion over the past decade) and has in the past been able to tap diverse sources of funding to meet its needs. This will help mitigate the execution risk around this risk.

The Group has a strong Balance Sheet that gives sufficient flexibility to raise further debt should the need arise.

The Group is further committed to further simplify the structure which will help improve cash fungibility and hence, lower liquidity risk.



VEDANTA LIMITED RR Donnelley ProFile 24-Jun-2015 04:52 EST HKR pf rend FORM 6-K SNG

Vedanta Limited (formerly known as Sesa Sterlite Ltd. / Sesa Goa Ltd.)

Annual Report 2014-15

Principal Risks and Uncertainties

Community relations

Strategy Impact



The continued success of our existing operations and future projects are in part dependent upon broad support and a healthy relationship with the respective local communities. Failure to identify and manage local concerns and expectations can have a negative impact on relations with local communities and therefore affect the organisation's reputation and social licence to operate and grow.

Talent / skill shortage



Our efforts to continue its growth and efficient operations will place significant demand on our management resources. Our highly skilled workforce and experienced management team is critical to maintaining our current operations, implementing processes to identify suitable our development projects and achieving long-term growth. Any significant loss or diminution in the collective pool of Vedanta's executive management or other key team members could have a material effect on its businesses, operating results and future prospects.

Mitigation

Establishing and maintaining close links with stakeholders is an essential part of our journey as a sustainable business. Our endeavour is to integrate our sustainability objectives into long-term planning.

Our approach to community development is holistic, longterm, integrated and sustainable, and is governed by two key considerations; the needs of the local people, and the development plan in line with the UN Millennium Development Goals.

The Board's Corporate Social Responsibility (CSR) Committee decides the focus areas of all CSR activities, budget and programmes to be undertaken by businesses.

Our business leadership teams have periodic engagements with all local communities to establish relations based on trust and mutual benefit. Our focus is on local consent prior to accessing resources. We seek to identify and minimise potential

We continue to invest in initiatives to widen our talent pool. We have a talent management system in place to identify and develop internal candidates for critical management positions and external candidates.

Our performance management system is designed to provide reward and remuneration structures and personal development opportunities to attract and retain key employees. A structured programme maps critical positions and ensures all such positions are filled with competent resources.

negative operational impacts and risks through responsible behaviour – acting transparently and ethically, promoting dialogue and complying with commitments to stakeholders.

We implement sustainability controls through the Vedanta Sustainability Framework aligned to IFC, ICMM and OECD Standards. We work with and partner with global think tanks and institutional bodies such as WBCSD, CII and IUCN, and have introduced structured community development programmes to reduce Water, Energy and Carbon consumption.

We help communities identify their priorities through need assessment programmes, and then work closely with them to design programmes that seek to make progress towards improvement in quality of life of the local communities.

Further details of the Group's CSR activities are included in the Sustainability section.

Our progressive HR policies and strong HR leadership have ensured that career progression, job rotation and job enrichment are focus areas for our businesses.

We have established the Mining Academy in Rajasthan to develop an employee pool with enhanced underground mining skills. We also have a structured programme to develop a technically proficient employee pool.



VEDANTA LIMITED RR Donnelley ProFile 24-Jun-2015 08:49 EST HKR aquim0ma 942837 EX99 1 57 FORM 6-K SNG HTM ESS

Page 1 of 1

Company Management We are Vedanta Overview Review

Statutory Reports

Financial Statements

Risk

Strategy Impact

Health, safety and environment (HSE)



The resources sector is subject to extensive health, safety, and environmental laws, regulations and standards. Evolving regulations, standards and stakeholder expectations could result in increased cost, litigation or threaten the viability of operations in extreme cases.

The change in carrying value of

assumptions. The change in any of those assumptions may impact the

useful life and its carrying value.

assets depends on various

Mitigation

Health, Safety and Environment (HSE) is a high priority for Vedanta. Compliance with international and local regulations and standards, and protecting our people, communities and the environment from harm and our operations from business interruptions, are our key focus areas.

Our Board Sustainability Committee is chaired by a Non-Executive director and includes the Group Chief Executive Officer, and meets periodically to discuss HSE performance.

We have appropriate policies and standards in place to mitigate and minimise any HSE-related occurrences. Structured monitoring and a review mechanism and system of positive compliance reporting is in place.

We have implemented a set of standards to align our sustainability framework in line with international practices. A structured sustainability assurance programme continues to operate in all business divisions. It covers environment, health, safety, community relations and human rights aspects, and embeds our operational commitment to HSE.

HSE experts are also inducted from reputed Indian and global organisations to bring in best-inclass practices.

We maintain a close watch on various business drivers that could impact impairment assessment. There is continuous focus, monitoring and periodic review of our assets.

We also periodically review the assumptions, carry out testing and re-assess the useful life of these assets with help of reputable firms.

Each business has an appropriate policy in place for occupational health-related matters, supported by structured processes, controls and technology. Our operations ensure the issue of operational health and consequential potential risk/obligations are carefully handled. Depending on the nature of the exposure and surrounding risk, our operations have different levels of processes, controls and monitoring mechanisms. There is a strong focus on safety during project planning / execution with adequate thrust on contract workmen safety.

Fatal accidents and injury rates have declined. We are implementing programmes to eliminate fatalities and control injuries. Our leadership remains focused on a zero-harm culture across the organisation. Consistent application of 'Life-Saving' performance standards and quantitative risk assessments for all critical areas / formal identification of process safety risks and focusing on the management of controls. We continue to improvise on our safety investigations and followup processes. Further details of our HSE-related activities are included in the Sustainability section.

Impairment of assets



We review the carrying value of our assets and long-term price assumptions. In view of steep drop in oil prices, we have impaired US\$ 4.5 billion (net of tax) of carrying values.



 VEDANTA LIMITED
 RR Donnelley ProFile
 hkrdoc1 11.6.19
 HKR pf_rend
 24-Jun-2015 04:52 EST
 942837 EX99_1 58
 6

 FORM 6-K
 SNG
 rupee10
 HTM ESS
 0

Page 1 of 1

Vedanta Limited (formerly known as Sesa Sterlite Ltd. / Sesa Goa Ltd.)

Annual Report 2014-15

Sustainable Development Review

Sustainable Development - Preserving resources, transforming lives

Sustainable Development is a core element of our guiding strategy and supports our growth as a diversified natural resources company. This includes the activities we undertake across our operations to ensure the health and safety of our people; how we make valuable economic and social contributions to communities and regions where we operate; and how we manage our environmental footprint. Our active engagement and deep understanding of the countries, communities and environments where we operate, combined with our Tier 1 assets, form the foundation of our business strategy and position our Group to create value for our shareholders and other stakeholders.

Founded in India, our business has grown in parallel with India's emergence as an economic superpower with a significant global presence. We are the market leader in many key commodities in the country, and with economic growth forecast to recover in 2016, Vedanta Ltd. remains uniquely positioned as a domestic supplier. Our operations in India have given us an invaluable understanding of how to make a positive contribution to a developing country. We are able to take this experience to our operations in other countries, particularly in Africa and other major regions we operate in.

The natural resource industry is one of the key contributors to modern society as, without raw materials, the lifestyle that so many of us enjoy today would not be possible. The resources we bring to market have myriad uses, creating the basic building blocks of the society: iron ore is used in transport networks and building infrastructure; copper is used to connect people through telecommunications and in lifesaving medical devices, and aluminium is used across diverse products, including food packaging and as a lightweight material for automobiles, reducing fuel emissions. In addition, we generate electricity that lights the lives of millions of people. Our crude oil is an essential component of thousands of secondary products. Our presence facilitates, through the contributions we make to the exchequer, the vital role of governments to deliver appropriate infrastructure and valuable services to their societies. In FY 2014-15, we paid ₹27,900 Crore to government exchequers across the world.

The scale of our operations also makes us a major economic contributor through the flow-on effect of our activities. By sourcing products and services locally, we generate significant economic activity and promote the development of local skills. This is particularly relevant as the majority of our operations are in the developing world, and we are committed to enabling the sustainable development of these societies.



VEDANTA LIMITEDRR Donnelley ProFilehkrdoc1 11.6.19HKR aquim0ma24-Jun-2015 08:49 EST942837 EX99_1 5916FORM 6-KSNGstamp002HTM ESS0

Page 1 of 2

We are VedantaCompany OverviewManagement OverviewStatutory ReviewFinancial Reports

Our Sustainability Model



Our strategy to sustainable development

Alongside delivering high-quality assets and low-cost operations, our Sustainable Development Model is integral to Vedanta's core business strategy and helps us conduct our business in line with our values of entrepreneurship, growth, excellence, trust and sustainability.

Since the introduction of the Vedanta Sustainable Development Framework in FY 2011-12 by our parent corporate Vedanta Resources Plc, our proactive initiatives have helped to implement the framework across the business chain. The Sustainable Development Model, which comprises the three pillars of Responsible Stewardship, Building Strong Relationships and Adding and Sharing Value, provides us with a robust structure for driving future growth, advancing both our business outcomes and offering significant benefits to the communities that host our operations. This year, we have further added a fourth dimension: strategic communications, which reflects our dedication to transparency and to engage with all stakeholders. These pillars capture the steps we must take to ensure a long-term, successful future for our business – meeting our strategic goals of growth, longterm value and sustainable development. The development of our Sustainable Development Framework over the last few years provides us with a robust structure to deliver stakeholder value, supported by our sustainable development pillars.

Responsible Stewardship

Responsible Stewardship encapsulates our approach to our employees, the environment and our business processes. This pillar of our Sustainable Development Model encapsulates our approach to managing our risks, and how we conduct our business ethically. It also guides us in ensuring the health and safety of our workforce, and how we minimise our environmental footprint.

Health & Safety

Protecting the safety, health and well-being of those who work for us is a business imperative. Our stakeholders recognise this and have rated safety and health as our highest strategic priority. In FY 2014-15, we began to see tangible outcomes of our safety drive, with far fewer fatalities and lost time injuries. Tragically, five employees died due to workrelated causes over the year. Each subsidiary company's Chief Executive or Chief Operating Officer presented a detailed appraisal of the root causes of each fatality to the Board's Sustainability Committee and updated them on action plans. While safety management is continually improving around the Group, we remain focused on improving our performance and meeting our target of zero fatalities.

Environment

Our continuous improvement projects in air, water and energy management have made good progress, but the business has much more to do to meet our own targets. During the year, we recycled 55% of overall nonhazardous waste. We now have 87% of our sites certified to the ISO 14001 environmental standard and technological innovations to turn waste into new, efficient products. Setting up the world's first cement-free concrete made from waste fly ash at Lanjigarh and creating gypsum from hazardous smelter waste to be used by the cement industry and on our own site roads at Tuticorin are examples of how we are working to minimise our environmental footprint.

Building strong relationships

Identifying and actively managing all our

Our Sustainable
Development Model is
integral to Vedanta's core
business strategy and helps
us conduct our business in
line with our values of
entrepreneurship, growth,
excellence, trust and
sustainability.

Throughout the year, around 3,600 stakeholder engagement meetings took place, with community leaders, non-governmental organisations (NGOs), governments and government bodies, academic institutions and more than 230 partnerships are now in place.



VEDANTA LIMITED RR Donnelley ProFile hkrdoc1 HKR aquim0ma 24-Jun-2015 08:49 EST 942837 EX99_1 59 16

FORM 6-K

SNG

stamp062

HTM ESS

OC

age 2 of 2

Our model and framework is aligned to global best practice standards, including the United Nations Global Compact's (UNGC) principles, the International Finance Corporation, the International Council on Mining and Metals and the Organisation for Economic Cooperation and Development.

stakeholder relationships – including employees, host communities and shareholders and lenders – is important if we are to maintain our licence to operate. This year, we took another step to add consistency across the Group, with all subsidiary businesses now formally recording all stakeholder expectations and outcomes of their engagements. Further, all our CSR community projects underwent a base assessment exercise.

Throughout the year, around 3,600 stakeholder engagement meetings took place, with community leaders, non-governmental organisations (NGOs), governments and government bodies, academic institutions and more than 230 partnerships are now in place.



VEDANTA LIMITEDRR Donnelley ProFilehkrdoc1
11.6.19HKR pf_rend24-Jun-2015 04:52 EST942837 EX99_1 6033FORM 6-KSNGrupee10HTM ESS00

age 1 of 1

Vedanta Limited (formerly known as Sesa Sterlite Ltd. / Sesa Goa Ltd.)

Annual Report 2014-15

Sustainability Development Review

We are committed to ensuring the management framework of our Sustainable Development Model is followed and managed in all our operations and new projects, as part of our sustainability journey.

Led by the Vedanta Sustainability Committee, we also undertook internal reviews related to human rights and child labour risk assessments.

Adding & sharing value

We believe our role is to create value for all our stakeholders; not just through the financial value we create for our shareholders, but also through the non-financial value we add to the society. To deliver this responsibility, we employ, directly and through contractors, around 67,000 people. We play a significant role in growing local skills and in the development of local infrastructure, including roads, sanitation, education and medical facilities. We made a community investment of ₹ 171 Crore this year, reaching around 2.8* million people and providing support for schools, hospitals, health centres and farmers.

* Some of the beneficiaries may be involved in more than one project.

We contributed ₹27,900 Crore to the Exchequer through direct and indirect taxes, royalty and oil tax.

Strategic communications

This year, we added a fourth pillar to our Sustainable Development Model, Strategic Communications, which reflects our commitment to complete transparency and emphasises our principles of community dialogue and mutual respect, including free prior-informed consent to access natural resources. Strategic Communications interlocks with the other three pillars of our model, and is the guiding principle which enables the organisation to engage with our stakeholders in a transparent dialogue. This pillar is the vital element of sustainable development, in implementing and strengthening our 'license to operate' efforts.

Implementing our strategy

We have created a management framework to put our Sustainable Development Model into practice. We are committed to ensuring this framework is followed and managed in all our operations and new projects, as part of our sustainability journey. Our goal is for the framework to be delivered by all employees and embedded in every decision we take, ensuring what we do is safe, ethical and transparent.

Embedding sustainability into day-to-day business requires leadership from all levels, and ultimate accountability lies with the Board. The Board oversees and reviews the sustainability performance of the Group through the Vedanta Sustainability and Executive Committees. The Committee's Chairman and Group CEO regularly updates the Board on its progress. Our policies and guidance notes are available to all employees through the corporate website, subsidiary portals and through awareness-training sessions.

Our approach continually evolves to reflect changing market trends, evolving local contexts of and stakeholder feedback. Continuous internal auditing is fundamental to keeping us on track and the Vedanta Sustainability Assurance Programme (VSAP) drives compliance with the Framework. Results and action plans are reviewed by our Executive and Sustainability Committees.



VEDANTA LIMITED RR Donnelley ProFile HKR aguim0ma 24-Jun-2015 08:49 EST 942837 EX99 1 61 FORM 6-K SNG HTM ESS

Page 1 of 2

Company Management Statutory Financial Overview We are Vedanta Review Reports Statements

Business Responsibility Report

We welcome the Indian Government's National Voluntary Guidelines on Social, Environmental & Economic Responsibilities of Business Principles. These include obligations on business to respect the environment, promote the well-being of employees and to respect the interests of all stakeholders, particularly the disadvantaged and vulnerable. The guidelines complement the work we are already undertaking across the Group.

In pursuance of its commitment to responsible business, the Company has prepared this Business Responsibility (BBR) Report for its standalone divisions – Copper, Aluminium, Iron Ore and Power.

The Board oversees and reviews the sustainability performance of the Group through the Vedanta Sustainability and Executive Committees. The Committee's Chairman and Group CEO regularly updates the Board on its progress.

Section A: General Information about the Company

Corporate Identity Number (CIN) of the L13209GA1965PLC000044

Company

Name of the Company Vedanta Ltd.

Registered address Sesa Ghor, 20 EDC Complex, Patto, Panaji,

Goa 403001, India

Website www.vedantalimited.com E-mail ID ir.sesasterlite@vedanta.co.in, sustainability@vedanta.co.in

Financial Year reported April 1, 2014 – March 31, 2015

Sector(s) that the Company is engaged in

(industrial activity code-wise)

24201: Manufacture of copper from ore, and

other copper products and alloys.

24202: Manufacture of aluminium from alumina and by other methods and products of aluminium and alloys.

07100: Mining of iron ores

24101: Manufacture of pig iron and

spiegeleisen in pigs, blocks or other primary

forms

b) 4

35102: Electric power generation by coal

based thermal power plant

List three key products/services that the Company manufactures/provides (as in balance sheet)

Copper, Aluminum, Iron Ore

Total number of locations where business activity is undertaken by the Company

a) Number of International Locations a) 0

Markets served by the Company - Local/

b) Number of National Location

Our products are sold in both national and

State/National/International/ international markets.

Section B: Financial Details of the Company



VEDANTA LIMITEDRR Donnelley ProFilehkrdoc1 11.8.19HKR aquim0ma24-Jun-2015 08:49 EST942837 EX99_1 6111*FORM 6-KSNGrupee10HTM ESSOC

Page 2 of 2

Paid up Capital (₹)₹ 296.50 CroreTotal Turnover (₹)₹ 32,372. 84 CroreTotal profit after taxes (₹)₹ 1,927.20 Crore

Total Spending on Corporate Social Responsibility (CSR) as percentage of profit after tax (%) During the year, the Company has spent ₹ 25.5 Crore, equivalent to 1.3% of the Profit after Tax in various CSR projects and initiatives undertaken by the Company.

As such there is no obligation for the Company to spend on CSR as the average profit computed as per provisions of the Companies Act for last three years is negative.

List of activities in which expenditure in 4 above has been incurred:-

- a. Infrastructure Development
- b. Community Development
- c. Water, Sanitation and Child Nutrition
- d. Health, Medical and Education



VEDANTA LIMITEDRR Donnelley ProFilehkrdoc1 11.6.19HKR pf_rend24-Jun-2015 04:53 EST942837 EX99_1 62FORM 6-KSNGHTM ESS

Page 1 of 1

Vedanta Limited (formerly known as Sesa Sterlite Ltd. / Sesa Goa Ltd.)

Annual Report 2014-15

Business Responsibility Report

Section C: Other Details

Does the Company have any Subsidiary Company/ Companies? Yes

Do the Subsidiary Company/Companies participate in the BR Initiatives of the parent company? If yes, then indicate the number of such subsidiary company(s)

Vedanta Ltd. has 8 subsidiaries – HZL, BALCO, MEL, Zinc International, Cairn India, Western Clusters, Zinc International and CMT.

All these subsidiaries contribute towards Business Responsibility initiatives.

Do any other entity/entities (e.g. suppliers, distributors etc.) that the Company does business with, participate in the BR initiatives of the Company? If yes, then indicate the percentage of such entity/entities? [Less than 30%, 30-60%, More than 60%]

Our suppliers are not directly involved with the 'Responsible Business' initiatives. However, our contracts address aspects like HSE, ethics, human rights etc. that our suppliers are obliged to strictly adhere to.

Section D: BR Information

1. Details of Director/Directors responsible for BR

- a) Details of the Director/Director responsible for implementation of the BR policy/policies
- DIN Number
- Name
- Designation

S.No.	<u>Particulars</u>	<u>Details</u>
1.	DIN Number (if applicable)	06853915
2.	Name	Mr. Tom Albanese
3.	Designation	Chief Executive Officer
4.	Telephone number	022-66461000
5.	E-mail id	ir@vedanta.co.in

b) Details of the BR head

S.No.	<u>Particulars</u>	<u>Details</u>
1.	DIN Number (if applicable)	06853915
2.	Name	Mr. Tom Albanese
3.	Designation	Chief Executive Officer
4.	Telephone number	022-66461000
5.	E-mail id	ir@vedanta.co.in

2. Principle-wise (as per NVGs) BR Policy/policies (Reply in Y/N)

S.No.	Questions	<u>P1</u>	<u>P2</u>	<u>P3</u>	P4	<u>P5</u>	<u>P6</u>	<u>P7</u>	P8	P9
1.	Do you have policy/ policies for	Y	Y	Y	Y	Y	Y	Y	Y	Y
2.	Has the policy being formulated in consultation with the relevant stakeholders?	Y	Y	Y	Y	Y	Y	Y	Y	Y
3.	Does the policy conform to any national / international standards? If yes, specify? (50 words)	Y	Y	Y	Y	Y	Y	Y	Y	Y



942837 EX99 **VEDANTA LIMITED** RR Donnelley ProFile 24-Jun-2015 08:49 EST HKR aquim0ma FORM 6-K SNG

												Page 1 of 1
We	are Vedanta					Comp Overv	-	N		gement riew	Statutory Reports	Financial Statements
	Questions	<u>P1</u>	<u>P2</u>	<u>P3</u>	<u>P4</u>	<u>P5</u>	<u>P6</u>	<u>P7</u> Y	<u>P8</u>	<u>P9</u>		
4.	Has the policy being approved by the Board?	Y	Y	Y	Y	Y	Y	Y	Y	Y		
	If yes, has it been signed by											
5.	MD/owner/CEO/appropriate Board Director Does the Company have a specified committe		Y	v	v	v	v	v	v	Y		
J.	of the Board/ Director/ Official to oversee the		1	1	1	1	1	1	1	1		
	implementation of the policy?											
6	Indicate the link for the policy to be viewed online?							com/				
7.	Has the policy been formally communicated t											
•	all relevant internal and external stakeholders?	0 1	•	•	•	•	•	•	•	•		
8.	Does the Company have in-house structure to	Y	Y	Y	Y	Y	Y	Y	Y	Y		
	implement the policy/ policies.											
9.	Does the Company have a grievance redressa	I Y	Y	Y	Y	Y	Y	Y	Y	Y		
	mechanism related to the policy/policies to address stakeholders' grievances related to the policy/ policies?											
10.	Has the Company carried out independent	Y	Y	Y	Y	Y	Y	Y	Y	Y		
	audit/ evaluation of the working of this policy by an internal or external agency?											
•		The E										

- nine National Voluntary Guideline Principles are either enshrined in our Business Code of Conduct and Ethics or we have separate Sustainability policies for them.
- Our Business Code of Conduct and Ethics is upgraded as per UK Bribery
- All the sustainability policies of the Company are based on the Vedanta Sustainability Framework, which are aligned with the International Finance Corporation guidelines, ICMM, OECD and UNGC principles.
- Further both Business Code of Conduct and Ethics and Sustainability Policies are available online for both internal and external stakeholders and have been approved by Board.

3. Governance related to BR

Indicate the frequency with which the Board of Directors, Committee of the Board or CEO to assess the BR performance of the Company. Within 3 months, 3-6 months, Annually, More than 1 year.

of sustainability across the group and acts through the Vedanta Sustainability Committee and Vedanta Ltd. - CSR Committee. Both Committees are chaired by the Senior Independent Director's and comprised of other executive directors and senior management of the Group.

The Committee oversees and reviews sustainability performance on a quarterly

Does the Company publish a BR or a Sustainability Report? What is the hyperlink for viewing this report? How frequently it is published?

Sustainability performance is detailed out in the Annual Report and our website. Further, the Vedanta Sustainable Development Report also details the Company's sustainability performance.



VEDANTA LIMITEDRR Donnelley ProFilehkrdoc1 11.6.19HKR amaga0ma24-Jun-2015 04:57 EST942837 EX99_1 649FORM 6-KSNGHTM ESS0

Page 1 of 2

Vedanta Limited (formerly known as Sesa Sterlite Ltd. / Sesa Goa Ltd.)

Annual Report 2014-15

Business Responsibility Report

18 of our 21 operations are certified. As part of continual improvement, we plan to obtain ISO 14001 certification at all our sites.

Section E: Principle-wise performance

Principle 1: Conduct, Governance, Ethics, Transparency and Accountability

 Does the policy relating to ethics, bribery and corruption cover only the company? Yes/ No. Does it extend to the Group/Joint Ventures/Suppliers /Contractors/NGOs/Others?

Our Code of Business Conduct and Ethics (Code) informs our approach to sustainability and how we conduct ourselves day to day – with each other, our customers, our shareholders, our competitors, our employees, our neighboring communities, our host government and our suppliers and contractors.

The Code provides guidelines for our business consistent with the highest standards of business ethics and is intended to assist all employees in meeting the high standards of personal and professional integrity that the Group requires of them, with strict adherence to the provisions of the Code, a condition of employment.

2. How many stakeholder complaints have been received in the past financial year and what percentage was satisfactorily resolved by the management? If so, provide details thereof, in about 50 words or so.

As part of our continual engagement with those interested in our business, we are committed to effectively responding to stakeholder feedback. Effort is made by the business to ensure that multiple channels are used to maintain contact. A total of 2,916 community grievances were recorded across our businesses, out of which 2,204 were actionable and were resolved in a time bound manner.

Further around 7,500 requests and correspondences (including complaints) were received from our shareholders. All of which were successfully replied and responded.

Principle 2: Safety and Optimal Resource

landscape modification. To this end, we manage our footprint to the most stringent global standards throughout the project life cycle. This means, not simply complying with national laws, but we look at internationally-recognised standards of best practice to find new and innovative ways of protecting the environment. Over the years, we have constantly improved our recoveries, reduced hazardous waste generation, improved water and energy consumption and reduced our tailings to optimally use available natural resources.

An ISO 14001 accreditation helps us regularly review the environmental management system (EMS) and we have programmes in place to mitigate the identified environmental impacts of our products and services. Currently, 18 of our 21 operations are certified. As part of continual improvement, we plan to obtain ISO 14001 certification at all our sites.

- 2. For each such product, provide the following details in respect of resource use (energy, water, raw material etc.) per unit of product(optional):
- i. Reduction during sourcing/production/ distribution achieved since the previous year throughout the value chain?

Water

Our operations exist in areas of varying degrees of water stress. Consequently, we take our water consumption and management extremely seriously. Our group water policy commits us to recognising the social, economic and environmental value of water and the increasing global concern of water scarcity. We strive to minimise the amount of fresh water we consume by reusing as much water as possible in our processes.

We use water in mining, smelting, refining and power plant operations from sources like ground water, surface water, rainfall and the municipality. None of the natural water sources are being affected

VEDANTA LIMITED 24-Jun-2015 04:57 EST RR Donnelley ProFile hkrdoc1 11.6.19 HKR amaga0ma 942837 EX99 1 64

SNG

Utilisation across Product Lifecycle

FORM 6-K

List up to 3 of your products or services whose design has incorporated social or environmental concerns, risks and/or opportunities.

Our three major products are aluminium, copper and iron ore. We make all efforts to ensure that we produce, in a safe and environmentally responsible manner.

We are conscious that extraction of natural resources gives rise to negative environmental impacts, from gas and particulate emissions and hazardous waste; to water extraction and

by our water withdrawal as water withdrawal in all of our operations is less than 5% of capacity of the source. Also, none of the water sources is designated as a protected area either nationally or internationally.



VEDANTA LIMITEDRR Donnelley ProFilehkrdoc1 11.6.19HKR aquim0ma24-Jun-2015 08:49 EST942837 EX99_1 6511FORM 6-KSNGHTM ESS0

Page 1 of 1

We are VedantaCompany OverviewManagement ReviewStatutory ReportsFinancial Reports

Specific Water Consumption (Cubic Metre / tonne of Production)

Company Name	FY 2014-15	FY 2013-14
Sterlite Copper	6.95	7.38
Sesa Iron Ore	2.08	1.99
Aluminium - Lanjigarh	2.58	2.41
Aluminium - Jharsuguda	0.55	0.58

Water management initiatives are reported in greater detail in Principle 6.

Energy

Meeting growing energy demands while also limiting carbon emissions is a global challenge. As we are an energy intensive industry – it is important that we carefully consider our approach to energy use, including our use of technology to maximise efficiencies.

Our Energy and Carbon Policy commits our operations to adopt and maintain global best

practices in carbon and energy management and minimise greenhouse gas (GHG) emissions. We are aware of the opportunities that energy management and climate change present and understand the business case for these initiatives, which can include efficiency savings based on a combination of new technology and advancing our business processes. In order to give rigour to our energy programmes, plants are upgrading existing business management systems to allow accreditation to the energy standard ISO 50001. As of now, 7 out of 21 operations are certified.

Our plants are upgrading existing business management systems to allow accreditation to the energy standard ISO 50001. As of now, 7 out of 21 operations are certified.

Meeting growing energy demands while also limiting carbon emissions is a global challenge. As we are an energy intensive industry – it is important that we carefully consider our approach to energy use, including our use of technology to maximise efficiencies.

Specific Energy Consumption (GJ/ tonne of Production)

Company Name	FY 2014-15	FY 2013-14
Sterlite Copper	8.36	8.84
Sesa Iron Ore (Pig Iron Division)	0.97	1.05
Aluminium - Lanjigarh	8.55	8.56
Aluminium - Jharsuguda	53.53	53.56



VEDANTA LIMITED RR Donnelley ProFile 24-Jun-2015 04:53 EST HKR pf rend 942837 EX99 FORM 6-K SNG

Vedanta Limited (formerly known as Sesa Sterlite Ltd. / Sesa Goa Ltd.)

Annual Report 2014-15

Business Responsibility Report

We are committed to ensure that the beginning of the lifecycle adheres to appropriate international commodity trading standards.

Energy management initiatives are reported in Principle 6

Raw Materials

Raw materials consumed in our operations include bauxite (Vedanta Ltd. - Aluminium (Lanjigarh), copper ore/ concentrate (Sterlite Copper), and iron ore (Sesa Iron ore) besides associated mineral inputs, semi-manufactured and packaging material for processing and production purpose.

During the year, 4.06 mt of raw material, 4.22 mt of associated materials, and 2.40 mt of semi-manufactured materials were consumed.

As primary producers, we have limited control of the full lifecycle and the way in which products are produced and disposed. We are committed to ensure that the beginning of the lifecycle adheres to appropriate international commodity trading standards but the reduction and initiatives drive taken by our consumer is not tracked.

Our product movements to consumers take place through sea, rail and roadways. The environmental impacts like dust emission during transportation of ore, concentrates, bauxite, alumina, coal, lime etc. and final products. All safety and environmental protocols are followed and proper training is provided for handling, and material safety data sheets are issued to transporters and customers for safe usage. At material handling areas for coal and bauxite, dry fog systems are installed with proper water sprinklers, while bag filters are installed at alumina handling division. Ore transport from the mines to the loading point is carried out through trucks covered with tarpaulin to ensure no spillage and dust generation.

Reduction during usage by consumers (energy, water) has been achieved since the previous year?

All of our subsidiary businesses now have a Water Resources Management Plan in place to eliminate, minimise, mitigate and manage impacts on water resources. Total water conservation levels reached 0.18 million cubic meters (MCM) and 0.32 million GJ of energy savings.

- Does the Company have procedures in place for sustainable sourcing (including transportation)?
- i. If yes, what percentage of your inputs was sourced sustainably?

Also, provide details thereof, in about 50 words or so.

Our product movements to consumers take place through sea, rail and roadways. The environmental impacts like dust emission during transportation of ore (bauxite, alumina, iron ore, coal, lime etc.), final products and road dust etc. have been identified. All safety and environmental protocols are followed and proper training is provided for handling, and material safety data sheets are issued to transporters and customers for safe usage. At material handling areas for coal and bauxite, dry fog systems are installed with proper water sprinklers, while bag filters installed are at alumina handling division. Ore transport from the mines to the loading point is carried out through trucks covered with tarpaulin to ensure no spillage and dust generation.

For the past several years, the Company has expanded mining reserve and resource through systematic exploration efforts.



VEDANTA LIMITEDRR Donnelley ProFilehkrdoc1 11.6.19HKR aquim0ma24-Jun-2015 08:49 EST942837 EX99_1 6720FORM 6-KSNGHTM ESS0

Page 1 of 2

We are VedantaCompany OverviewManagement OverviewStatutory ReviewFinancial Reports

4. Has the Company taken any steps to procure goods and services from local & small producers, including communities surrounding their place of work? If yes, what steps have been taken to improve their capacity and capability of local and small vendors?

The Company sources its major inputs from OEMs and large national and international manufacturers. There is limited industrial activity around our operations. Going forward, we will make further efforts to increase local sourcing. Our direct and indirect employment along with our CSR activities are largely focused on the communities surrounding our operations.

5. Does the Company have a mechanism to recycle products and waste? If yes what is the percentage of recycling of products and waste (separately as <5%, 5-10%, >10%). Also, provide details thereof, in about 50 words or so.

Our primary activities are in the extraction, processing and smelting of various minerals as well as power generation using well-established processes and technologies. Our focus on best available technology helps us to produce these products using efficient energy consumption and maximum ore recovery. We have in place a Resource Use and Waste Management Technical Standard and the supporting guidance notes which augments us to mitigate the environmental impacts of our products and process.

Our main priority is to reduce both the quantity and toxicity of our waste, followed by recovery, reuse and recycling, with disposal in landfill or by incineration and the technical standard obliges our subsidiary businesses to systematically identify these opportunities wherever practicable.

In FY 2014-15, 1.27 mt of slag were used in various useful applications rather than being deposited in landfill which is 159% of quantity our operations generated during the period. This included the use in road construction, land leveling and in the abrasive and cement industries. Nearly 0.67 mt of fly ash from our power plants was sent to nearby cement and brick manufacturing units together with land leveling; 2.06 mt of gypsum from our Sterlite Copper Tuticorin plant was utilised in road construction and brick manufacturing. In total, 71% of non-hazardous waste generated was recycled/reused in gainful applications.

Over the period our experts worked hard on innovations to turn waste into new, efficient products – like the world's first cement-free concrete made from waste fly ash in Aluminum - Lanjigarh, and Sterlite Copper's answer to turning hazardous smelter waste into gypsum used by the cement industry and on our own site roads.

In FY 2014-15, 1.27 mt of slag were used in various useful applications rather than being deposited in landfill which is 159% of quantity our operations generated during the period.

Our growth and success is dependent upon, and attributable to our employees. All our management activities are designed to recruit, develop and retain a talented workforce.

Principle 3: Employee Well-being

1. Please indicate the Total number of employees.

Our growth and success is dependent upon, and attributable to our employees. All our management activities are designed to recruit, develop and retain a talented workforce. We are committed to hiring the right person for the right job, and expect all decisions relating to employee development and progression to be based on proper evaluation directly related to work performance.

Total number of employees by gender and employment term

	Full-time E	mployees	Contract En		
Business	Male	Female	Male	Female	Total
Sterlite Copper	942	111	2,669	33	3,755
Vedanta Ltd. –Aluminium (Lanjigarh)	444	76	1,838	162	2,520



							2000	
VEDANTA LIMITED	RR Donnelley ProFile	hkrdoc1 11.6.19	HKR aq	uim0ma	24-Jun-20	15 08:49 EST	942837 EX99_1 67	20*
FORM 6-K			SNG				HTM ESS	00
							Page 2 d	of 2
		2.202	1.50	2 444	100	6.007		
Sesa Iron Ore		3,382	159	2,444	102	6,087		
Vedanta LtdAluminium (Jha	rsuguda)	1,979	277	6,458	447	9,161		
Total		6,588	623	13,414	746	21,371		
As on March 31, 2015								



VEDANTA LIMITEDRR Donnelley ProFilehkrdoc1 11.6.19HKR pf_rend24-Jun-2015 04:53 EST942837 EX99_1 685FORM 6-KSNGHTM ESS0

Page 1 of 1

Vedanta Limited (formerly known as Sesa Sterlite Ltd. / Sesa Goa Ltd.)

Annual Report 2014-15

Business Responsibility Report

Our recruitment, remuneration and promotion policies and procedures are designed to avoid all forms of discrimination and ensure equal opportunity.

- Please indicate the Total number of employees hired on temporary/contractual/casual basis.
 - Reported in the previous page.
- 3. Please indicate the Number of permanent women employees.

Our recruitment, remuneration and promotion policies and procedures are designed to avoid all forms of discrimination and ensure equal opportunity, regardless of race, nationality, religion, gender, age, sexual orientation, disability, political opinion, or any other basis.

We have 623 women as permanent employees as on March 31, 2015.

 Please indicate the Number of permanent employees with disabilities
 Separate list is not available.

- 5. Do you have an employee association that is recognised by management?
 - All units have a Safety Committee, with representation from the management and unionised workers, which covers the entire workforce working at site. The total workforce vary significantly based on the operations and are generally specified in collective contractual agreements. The Committee meets on a regular basis to advice on occupational health and safety improvement. In case of operations, there are no unions. 100% of total workforce is represented in formal joint management -worker health and safety committee. We have collective bargaining agreements with our non-supervisory staff at our operations.
- 6. What percentage of your permanent employees is members of this recognised employee association?
 100%

No of complaints

7. Please indicate the Number of complaints relating to child labour, forced labour, involuntary labour, sexual harassment in the last financial year and pending, as on the end of the financial year.

<u>S.No.</u> 1.	Category Child labour / forced labour/ involuntary labour	No of complaints filed during the financial year Nil. The Company does not hire child labour, forced labour or involuntary Labour	pending as on end of the financial year NA
2.	Sexual harassment	In total, 16 whistle-blower cases comprising sexual harassment, integrity etc. were reported.	Zero
3.	Discriminatory employment	The Company does not discriminate in the recruitment process. No case reported.	NA



VEDANTA LIMITEDRR Donnelley ProFilehkrdoc1 11.6.19HKR aquim0ma24-Jun-2015 08:49 EST942837 EX99_1 6919FORM 6-KSNGHTM ESS0

Page 1 of 1

We are VedantaCompany OverviewManagement OverviewStatutory ReportsFinancial Statements

8. What percentage of your under mentioned employees were given safety & skill upgradation training in the last year?

All our subsidiaries run robust on-site training programmes for both employees and contract workforce (induction and jobbased) appropriate to the site's operations and contextual needs based on the linguistic and literacy skills of local employees and contractors.

During the reporting year, 2,00,366 manhours of safety training were delivered to our employees and contractors on subjects including working at heights, permit to work, job safety analysis, first aid, incident reporting, behaviour-based training.

Principle 4: Engaging Stakeholders - Sustaining Value

 Has the company mapped its internal and external stakeholders? Yes/No

In order to engage effectively and understand the distinct requirements of our various stakeholders, the business has identified seven key groups as having significant interest in our operations: Employees, Shareholders, Lenders, Host Governments, Communities, Civil society and Industry.

We effectively engage with our stakeholders by understanding their key concerns and opinions and our materiality process has been an important aspect of our approach to achieving this understanding.

 Out of the above, has the company identified the disadvantaged, vulnerable and marginalised stakeholders.

> Identification of the disadvantaged, vulnerable and marginalised stakeholders is an ongoing process. In particular, for any new proposed

- project or expansion, we map and engage with all such stakeholders on a proactive basis. Further, we have stakeholder management and grievance mechanism in place at all our locations.
- 3. Are there any special initiatives taken by the company to engage with the disadvantaged, vulnerable and marginalised stakeholders. If so, provide details thereof, in about 50 words or so.

Yes. We engage with the disadvantaged, vulnerable and marginalised stakeholders through our CSR projects. We undertake community led need assessment where we understand the expectations and the context of our neighbouring communities in locations were we operate. We have identified livelihood and creating access to health as some of the key programmes for ensuring the most vulnerable communities have opportunities for growth and prosperity.

Principle 5: Promoting Human Rights

 Does the policy of the company on human rights cover only the company or extend to the Group/ Joint Ventures/Suppliers/ Contractors/NGOs/Others?

Our Human Rights policy is aligned to the UN Guiding Principles on Business and Human Rights and is a mandate for all our group companies. Further, it also encompasses our suppliers, contractors and NGOs etc. Additionally, our Code of Business Conduct and Ethics commits us to comply with all relevant laws and regulations, underpinning our approach to protect the fundamental rights of our employees and contract workforce.

Our Human Rights policy is aligned to the UN Guiding Principles on Business and Human Rights and is a mandate for all our group companies.



VEDANTA LIMITEDRR Donnelley ProFilehkrdoc1 11.6.19HKR pf_rend24-Jun-2015 04:53 EST942837 EX99_1 708FORM 6-KSNGHTM ESS0

Page 1 of 1

Vedanta Limited (formerly known as Sesa Sterlite Ltd. / Sesa Goa Ltd.)

Annual Report 2014-15

Business Responsibility Report

Our Energy and Carbon Policy commits our operations to adopt and maintain global best practices in carbon and energy management and to minimise greenhouse gas (GHG) emissions.

All our sustainability policies (HSE, Biodiversity, Energy & Carbon, Water Management, HIV/AIDs, Human Rights and Supplier & Contractor Management Policy) is applicable and extended to the Group/Joint Ventures/Suppliers/Contractors/NGOs/ others.

2. How many stakeholder complaints have been received in the past financial year and what percent was satisfactorily resolved by the management?

No complaints with respect to Human Rights were received.

Principle 6: Nurturing the Environment

 Does the policy related to Principle 6 cover only the company or extends to the Group/Joint Ventures/Suppliers /Contractors/NGOs/others.

All our sustainability policies (HSE, Biodiversity, Energy & Carbon, Water Management, HIV/ AIDs, Human Rights and Supplier & Contractor Management Policy) is applicable and extended to the Group/Joint Ventures/Suppliers/ Contractors/NGOs/others.

2. Does the company have strategies/ initiatives to address global environmental issues such as climate change, global warming, etc.? Y/N. If yes, please give hyperlink for webpage etc.

As an natural resource industry, we have a profound responsibility to address the planet's undisputed warming and adapt to future impacts. It remains a high profile challenge across our markets and in the countries in which we are operate.

Our Energy and Carbon Policy commits our operations to adopt and maintain global best practices in carbon and energy management and to minimise greenhouse gas (GHG) emissions. We are aware of the opportunities that energy management and climate change present and understand the business case for these initiatives, which can include efficiency savings based on a combination of new technology and advancing our business processes. In order to give rigour to our energy programmes, our plants are upgrading existing

business management systems to allow accreditation to the energy standard ISO 50001. Our locations across Vedanta Ltd. Aluminium (Lanjigarh and Jharsuguda), Sterlite Copper- Tuticorin and Silvassa, and Sesa Pig Iron division are ISO 50001 certified.

Does the company identify and assess potential environmental risks? Y/N

To manage our environmental impacts, we have identified key areas where the biggest impact and risks are associated. These include environmental compliance, environmental issues (water, waste, air quality and biodiversity), and climate change - energy use, carbon management and greenhouse gas emissions. To effectively manage each of these areas, we have a set of environmental policies and management and technical standards.

Environment risks are regularly identified and assessed through the following:

- Environment Impact Assessment (EIA) studies carried out by recognised and approved third parties to identify risks and based on that mitigation plan is prepared in the form of Environmental Management Plan, which is integral part of EIA document.
- Environmental risks are being identified and assessed as part of Integrated Management system ISO 14001.
- A risk register is maintained by all units under the guidance of Risk Management policy and major risk is being reviewed periodically at corporate level.
- Hazard Identification and Risk assessment are also conducted as part of safety management system to identify potential environmental hazards and risks.



VEDANTA LIMITEDRR Donnelley ProFilehkrdoc1 11.6.19HKR aquim0ma24-Jun-2015 08:49 EST942837 EX99_1 719FORM 6-KSNGHTM ESS0

Page 1 of 2

We are VedantaCompany OverviewManagement OverviewStatutory ReviewFinancial Reports

 Does the company have any project related to Clean Development Mechanism?

If so, provide details thereof, in about 50 words or so. Also, if Yes, whether any environmental compliance report is filed?

We have CDM projects with a CER potential of 0.71 million units. Out of these, projects with a potential 0.51 million units are already registered on UNFCCC while projects with 0.20 million units are at an active stage of implementation. CER verification process is put on hold, due to crash in the CER market following negative realisation.

We have been working to develop our production of electricity from waste heat generation. Our installed capacity for the generation of electricity from waste heat is 65 MWH.

4. Has the company undertaken any other initiatives on - clean technology, energy efficiency, renewable energy, etc. Y/N. If yes, please give hyperlink for web page etc.

We focus on energy consumption reduction through various in-process innovations and adoption of best practices like machine productivity and improving throughput to reduce specific energy consumption.

Our Vedanta Ltd. Jharsuguda unit implemented advanced technology for smelting which helped to save significant amount of energy through activities / initiatives like Reduction HFO Consumption by flue wall replacement, reduction in process variance, Reduction in auxiliary energy consumption by optimising ID fan power, compressed air use, and other improvements like pump house energy reduction etc. and process optimisation.

5. Are the Emissions/Waste generated by the company within the permissible limits given by CPCB/SPCB for the financial year being reported?

Yes, emissions/waste generated by the Company is monitored on monthly basis

- and SPCB further in our operations all waste are being stored at earmarked places and timely disposed through the approved registered recyclers as per the Hazardous Waste Rule 2008 and its amendments.
- 6. Number of show cause/ legal notices received from CPCB/SPCB which are pending (i.e. not resolved to satisfaction) as on end of Financial Year.

Nil

Principle 7: Responsible Policy Advocacy

 Is your company a member of any trade and chamber or association? If Yes, Name only those major ones that your business deals with:

We are a member of the UNGC and are working on various sustainable development programmes/ frameworks. Some of our subsidiary companies are members of trade and industry bodies like the Federation of Indian Mining Industries, Confederation of Indian Industries, Indian Institute of Metal, Federation of Indian Chambers of Commerce & Industry and The Energy Resources Institute, India, where they actively participate.

2. Have you advocated/lobbied through above associations for the advancement or improvement of public good? Yes/No; if yes specify the broad areas (drop box: Governance and Administration, Economic Reforms, Inclusive Development Policies, Energy security, Water, Food Security, Sustainable Business Principles, Others).

We believe in promoting public policies and regulatory framework that serve the common good of the society. Being a major contributor in the social and economic development of the communities in which we operate, we advocate policies which promote sustainable development and value creation for all stakeholders.

We leverage the understanding of current business dynamics to anticipate the needs of the future and actively seek out measures that further the interest of India We have CDM projects with a CER potential of 0.71 million units. Out of these, projects with a potential 0.51 million units are already registered on UNFCCC.

We believe in promoting public policies and regulatory framework that serve the common good of the society.



VEDANTA LIMITED 942837 EX99 1 71 RR Donnelley ProFile 24-Jun-2015 08:49 EST hkrdoc1 11.6.19 HKR aquim0ma FORM 6-K HTM ESS SNG

Page 2 of 2

and are within the limits prescribed by CPCB/SPCB. All sites are regularly monitored for emission. Ambient air quality including noise is monitored monthly and meets the National Ambient Air Quality standards, November 2009.

All the emissions are being monitored on regular basis as per the Environment Clearance, Consent to Operate and standards prescribed by CPCB

as a nation and the Indian industry. We are aware of the dynamics of the environment in which we operate in.



VEDANTA LIMITED 24-Jun-2015 04:53 EST RR Donnelley ProFile HKR pf rend 942837 EX99 1 72 FORM 6-K SNG

Vedanta Limited (formerly known as Sesa Sterlite Ltd. / Sesa Goa Ltd.)

Annual Report 2014-15

Business Responsibility Report

In order to maximise the outcomes and impacts that the business can have, we focus on seven key areas through our community investment activities, which we outline below. These have been chosen as a response to both local need and direction from international development frameworks.

Our engagement in infrastructure development programmes is crucial to ensuring that the business is able to operate effectively and efficiently, with the dual benefit of improving the infrastructure of our surrounding local communities.

Principle 8: Support Inclusive Development

Does the company have specified programmes/initiatives/projects in pursuit of the policy related to Principle 8? If yes details thereof.

As a responsible corporate citizen, the Company focuses on community development through its CSR activities.

In order to maximise the outcomes and impacts that the business can have, we focus on seven key areas through our community investment activities, which we outline below. These have been chosen as a response to both local need and direction from international development frameworks such as the UN Millennium Development Goals.

Health, nutrition and sanitation

Our activities include the delivery of medical infrastructure such as the hospitals we run across the Group. Our hospitals are supported by medical outreach services, which include mobile health vans and medical outposts to enable isolated rural communities' access to medical services. Our 10 Rural health posts and 16 Mobile Health units and other outreach programmes covered 1.8 lakh people in the last year.

Education

Our work with children's education is targeted at the pre-school level, particularly through our VBCA Project - Integrated Child Development Scheme (ICDS). ICDS is a centrally sponsored scheme of the Government of India aimed at providing services to pre-school children in rural, tribal and slum areas in an integrated manner so as to ensure their proper growth and development. In addition to pre-school support, we also support a mid-day meal programme through 8 centralised kitchens, aimed at improving the health status of children from Class I to VIII in Governmentaided schools as well as encouraging regular attendance at school.

Sustainable livelihoods

Education about yield improvements and moving production into cash crops has been a particular focus to assist farmers in maximising their returns. For example, we have assisted farmers in gaining access to high-yield seeds and fertilizers, soil testing, watershed management and cultivation. As well as working with communities to increase the financial value of their production, we have undertaken education programmes around innovative technology, which offer multiple benefits. Vocational training to youth in employable skills saw more than 770 youth benefiting. The Vocational Skills imparted include BPO as well as industrial stitching.

Women empowerment

Development theory supports the conclusion that through achieving food security, generating incomes and maintaining savings women are critical to improving livelihoods and the quality of life of their communities. We are able to assist in creating sustainable development through supporting initiatives that have women's empowerment at their heart.

In addition to bringing women together in collaborative forums, the group dynamics and collective spirit creates informal structures of support helping to create sustainable small businesses as well as enhancing the bargaining power of members. Our programmes cover over 22,000 women including a federation 'Subalakshmi' for 2700 women.

Community asset creation

Operating in rural developing communities means that these areas often lack basic amenities and infrastructure. Our engagement in infrastructure development programmes is crucial to ensuring that the business is able to operate effectively and efficiently, with the dual benefit of improving the infrastructure of our surrounding local communities.



 VEDANTA LIMITED
 RR Donnelley ProFile
 hkrdoc1 11.6.19
 HKR aquim0ma
 24-Jun-2015 08:49 EST
 942837 EX99_1 73
 95

 FORM 6-K
 SNG
 rupee10
 HTM ESS
 0

Page 1 of 1

We are VedantaCompany OverviewManagement OverviewStatutory ReviewFinancial Reports

Our initiatives enable the planning and development of infrastructure to improve the lives of communities surrounding our operations, for example creating several community welfare assets, which include building roads, community centers, wells, classrooms and drainage network across the areas of operation. The programme benefits potentially 1.7 lakh people for whom the assets have been created.

Bio-investment

Restoring and improving natural systems is key to our bio-investment programme. They help not only to improve the biological balance of the locality but also to reduce rural poverty.

As part of our bio-investment initiatives, the leftover food waste is converted into organic manure through the organic waste converter plant at Mid-Day-Meal kitchens. Other initiatives that we have been involved in include: watershed management, social forestry, cattle breed improvement and cash crop farming.

Integrated village development

Our objective is to facilitate the development of long-term change that allows benefits to local rural communities based on their needs and develops our relationship with the community through our Integrated Village Development Programme (IVDP)

The Integrated Village Development Programme (IVDP) core objective is enabling the holistic development of villages surrounding our operations. Under the IVDP, villages are identified for assistance by a number of indicators including limited infrastructure, low literacy rates, the level of government services available and the availability of healthcare and education services. When a village is identified, we work with NGOs and Government authorities, in collaboration with the village to prepare an integrated development plan. The plan usually results in the development of infrastructure,

including health and education support, along with environmental planning and the implementation of sustainable livelihoods programmes. From commencement of the IVDP to handover, the process takes between 3-5 years. This project has matured and now presently our intervention is in 2 villages covering 4000 people.

2. Are the programmes/projects undertaken through in-house team/own foundation/ external NGO/government structures/any other organisation?

We engage with NGOs, government bodies and other third party agencies along with our own teams to ensure that we achieve success in effectively translating our vision of promoting inclusive growth successfully.

3. Have you done any impact assessment of your initiative?

Yes, the same is done internally and also at times with external agencies at periodical intervals.

 What is your company's direct contribution to community development projects-Amount in INR and the details of the projects undertaken.

The total amount spent on all CSR activities and projects during the FY 2014-15 was ₹25.5 Crore.

5. Have you taken steps to ensure that this community development initiative is successfully adopted by the community? Please explain in 50 words, or so.

Our community activity is delivered at a local, regional, and state/national level to ensure that our businesses are able to effectively maximise impact in facilitating socio-economic development. The majority of our initiatives are carried out in collaboration with community organisations and are developed in partnership, utilising a needs-based approach to community investment, underpinned by the use of the 'Public-Private-People-Partnership' (4Ps) model.

We engage with NGOs, government bodies and other third party agencies along with our own teams to ensure that we achieve success in effectively translating our vision of promoting inclusive growth successfully.

The total amount spent on all CSR activities and projects during the FY 2014-15 was ₹ 25.5 Crore.



 VEDANTA LIMITED
 RR Donnelley ProFile
 hkrdoc1 11.6.19
 HKR pf_rend
 24-Jun-2015 04:53 EST
 942837 EX99_1 74
 66

 FORM 6-K
 SNG
 HTM ESS
 00

age 1 of 1

Vedanta Limited (formerly known as Sesa Sterlite Ltd. / Sesa Goa Ltd.)

Annual Report 2014-15

Business Responsibility Report

We engage with NGOs, government bodies and other third party agencies along with our own teams to ensure that we achieve success in effectively translating our vision of promoting inclusive growth successfully.

Feedback is a continuous process at our operations and we leverage feedback for continual improvement in product and service quality, for benchmarking ourselves with industry standards and identifying scope and future opportunities to increase customer value.

Fundamentally, we work to help communities identify their priorities through externally delivered needs assessment programmes and then work closely with them to design programmes that seek to make progress towards meeting these.

Principle 9: Providing Customer Value

 What percentage of customer complaints/ consumer cases are pending as on the end of financial year.

No complaints pending at the end of FY 2014-15.

 Does the company display product information on the product label, over and above what is mandated as per local laws? Yes/No/N.A. /Remarks (additional information)

Yes. Our copper cathodes and aluminium are internationally known brands registered with the LME (London Metal Exchange). LME standards signify highest product quality, uniform physical characteristics and consistency of products. Our products meet all necessary and benchmark national and global regulations, standards and guidelines. This re-emphasises our capability and commitment to meet world-class standards. For continuous quality improvement, Quality Management Systems are in place, which comply with the ISO 9001:2008 standard requirements.

3. Is there any case filed by any stakeholder against the company regarding unfair trade practices, irresponsible advertising and/or anti-competitive behaviour during the last five years and pending as on end of financial year. If so, provide details thereof, in about 50 words or so

No.

4. Did your company carry out any consumer survey/ consumer satisfaction trends?

Feedback is a continuous process at our operations and we leverage feedback for continual improvement in product and service quality, for benchmarking ourselves with industry standards and identifying scope and future opportunities to increase customer value.

Various approaches are used for feedback process which include frequent meets, online feedback system and customers surveys. A robust customer complaint tracking system ensures quick resolution and undisrupted operations for customers. As such, no major concerns were raised by any of our customer.



 VEDANTA LIMITED
 RR Donnelley ProFile
 hkrdoc1 11.8.19
 HKR pf_rend
 24-Jun-2015 04:53 EST
 942837 EX99_1 75
 9*

 FORM 6-K
 SNG
 HTM ESS
 0C

Page 1 of 1

Statutory Reports & Financial Statements

Statutory Reports Directors' Report 74 Report on Corporate Governance 116 **Financial Statements** Standalone Independent Auditors' Report 139 Balance Sheet 142 Statement of Profit and Loss 143 Cash Flow Statement 144 Notes 146 Consolidated Independent Auditors' Report 194 Balance Sheet 200 Statement of Profit and Loss 201 202 Cash Flow Statement Notes 204 Salient features of Financial 260 Statement of Subsidiaries/ Associated/Joint Ventures



 VEDANTA LIMITED
 RR Donnelley ProFile
 hkrdoo1 11.8.19
 HKR pf_rend
 24-Jun-2015 04:53 EST
 942837 EX99_1 76
 6*

 FORM 6-K
 SNG
 rupee10
 HTM ESS
 00

age 1 of 1

Vedanta Limited (formerly known as Sesa Sterlite Ltd. / Sesa Goa Ltd.)

Annual Report 2014-15

Directors' Report

To the Members,

The Board of Directors presents the Annual Report of the Company together with the Audited Statements of Account for the financial year ended March 31, 2015.

Financial Performance Summary

The financial highlights of your Company as per the IGAAP (Indian Generally Accepted Accounting Principles) are summarised below:

	Stand	alone	Consolidated			
Deutschen	Year ended	Year ended	Year ended	Year ended		
Particulars	March 31, 2015	March 31, 2014	March 31, 2015	March 31, 2014		
Net Sales/Income from Operations	32,372.84	28,377.60	73,364.10	65,733.28		
Profit from operations before other income, finance						
costs and exceptional items	3,616.97	807.13	14,885.39	12,680.57		
Other Income	2,008.86	1,817.06	2,366.53	2,073.47		
Finance costs	3,655.93	3,564.96	5,658.78	5,094.41		
Exceptional items	2.43	130.88	22,128.93	167.10		
Profit /(loss) before tax	1,967.47	(1,071.65)	(9,925.12)	9,492.53		
Tax expense/(credit)	40.27	(2,147.74)	1,448.36	(846.85)		
Net Profit/(loss) after tax	1,927.20	1,076.09	(11,373.48)	10,339.38		
Share of profit/(loss) of associate	<u> </u>	_	4.09	1,081.93		
Minority Interest	_	_	4,276.38	5,122.80		
Net Profit after taxes, minority interest and						
consolidated share in profit/(loss) of associate	1,927.20	1,076.09	(15,645.77)	6,298.51		
Paid up equity share capital (Face value of ₹ 1 each)	296.50	296.50	296.50	296.50		
Reserves excluding revaluation reserves as per						
balance sheet	33,761.37	33,382.32	53,578.77	72,712.16		
Earnings per share (₹)	6.50	3.67	(52.77)	21.46		
Transferred to General Reserve	_	115.00	_	_		
Interim Dividend	518.82	444.70	_	_		
Transferred to Debenture Redemption Reserve	310.41	303.37	_	_		
Proposed dividend on Equity shares (incl. Dividend						
distribution tax)	696.78	518.88		_		

Financial Highlights

There have been several positive developments in 2015; record annual mined metal production at Zinc-India, record aluminium production as the new Jharsuguda-II and Korba-II smelters are ramping up well, and record alumina production at the Lanjigarh refinery. We have also commenced iron ore production in Karnataka and mining activities in Goa are expected to resume in the latter half of 2015. We have taken actions to maintain financial strength and flexibility during this period of weak commodity prices through capital re-phasing and cost management initiatives. We remain confident of our diversified business model and low cost asset base and will continue to generate attractive returns to our shareholders.

- Strong underlying results, on the back of a diversified portfolio, in a weak commodity price environment
- Revenue at ₹73,364 Crore
- EBITDA at ₹ 22,226 Crore; EBITDA margin of 41%

- Attributable pre-exceptional PAT at ₹ 5,060 Crore
- Gross debt reduced by ₹2,814 Crore during the year, Cash & Cash equivalents of over ₹46,200 Crore
- Free Cash Flow post capex of ₹ 3,425 Crore
- Contribution of ₹27,900 Crore to the Indian Exchequer during the year, in the form of taxes, duties, royalties and profit petroleum
- Exceptional items includes a one-time non cash impairment charge of ₹ 19,956 Crore largely relating to Cairn India acquisition goodwill and the Sri Lanka Block on account of a steep fall in crude oil prices
- Final dividend of ₹2.35 per share; FY 2014-15 total dividend 26% higher at ₹4.1 per Share



VEDANTA LIMITEDRR Donnelley ProFilehkrdoc1 11.6.19HKR aquim0ma24-Jun-2015 08:49 EST942837 EX99_1 7711FORM 6-KSNGrupee10HTM ESS0

Page 1 of 2

We are VedantaCompany OverviewManagement OverviewStatutory ReportsFinancial Statements

Operational Highlights

- Record full year production of mined metal at Zinc India; better positioned for underground transition
- Record full year production of mined metal at Zinc India; underground conversion better positioned
- Record full year Aluminium and Alumina production; started new Jharsuguda-II and Korba-II smelters
- Commenced Iron ore production at Karnataka, final approval awaited at Goa; record annual production of Pig Iron
- Oil & Gas production normalised post shutdown in Q2 FY 2014-15

Name change of the Company

A Scheme of Amalgamation and Arrangement amongst Sterlite Industries (India) Limited (Sterlite), Madras Aluminium Company Limited (MALCO), Sterlite Energy Limited (SEL), Vedanta Aluminium Limited (VAL) and Sesa Goa Limited (Sesa Goa) and their respective shareholders and creditors (Composite Scheme) became effective from August 17, 2013. Post the implementation of the Scheme of Arrangement and Amalgamation, the name of the Company was changed to 'Sesa Sterlite Limited'. This name change was effective from September 18, 2013.

The Company is one of the world's largest diversified natural resources companies. Our business primarily involves exploring, extracting and processing minerals and oil & gas. We produce and process oil and gas, zinc, lead, silver, copper, iron ore, aluminium and commercial power and have a presence across India, South Africa, Namibia, Ireland, Australia, Liberia and Sri Lanka.

The Company is a subsidiary of Vedanta Resources Plc, UK which is listed on London Stock Exchange. In order to have alignment with the brand "Vedanta" and its diversified natural resources business, the name of the Company has been changed from 'Sesa Sterlite Limited' to 'Vedanta Limited' effective April 21, 2015. The same was also approved by the Shareholders by way of Postal Ballot on March 30, 2015.

Management Discussion and Analysis

A detailed report on the Management Discussion and Analysis is provided as a separate section in the Annual Report which forms part of the Directors Report.

Update on the Scheme of Amalgamation & Arrangement

The Hon'ble High Court of Bombay at Goa had approved the Scheme of Amalgamation of the wholly owned subsidiary of the Company, Goa Energy Limited with the Company on

This is in addition to interim dividend of ₹ 1.75 per share declared and paid during the year. The dividend payout is subject to approval of members at the ensuing Annual General Meeting.

Transfer to General Reserve

Out of the total profit of \P 1,927.20 Crore for the financial year, NIL amount is proposed to be transferred to the General Reserve.

Credit Rating

CRISIL Research certifies its ratings of your Company for the financial year. The treasury portfolio of fixed income investments has been consistently evaluated as 'Very Good' (highest safety from credit default on CRISIL's 4 point scale).

Sustainability

As we continue to create value for all our stakeholders, to connect better and communicate Vedanta's social responsibility to all our stakeholders, we have a fourth pillar-strategic communications in our sustainability model, which also comprises of – Responsible Stewardship, Building Strong Relationship and Adding & Sharing Values. The Fourth pillar reflects our commitment to complete transparency and emphasises our principles of community dialogue and mutual respect, including free prior informed consent to access natural resources.

During the year, we have continued to strengthen our Sustainability Framework with the release of guidance notes on safety, environment and community relations. We are using the Vedanta Sustainability Assurance Programme (VSAP) to ensure Framework compliance, including a programme of audits. We now have a platform that measures and reports on the performance of Sustainable Development processes of the Vedanta group. The implementation is based on SAP-Environment Health Safety (EHS) and Sustainability Performance Management (SUPM) modules, a one of a kind initiative by any corporate.

The businesses have performed well on Sustainability aspects like Incident reduction, Energy, Water and Non Hazardous waste and are working towards embedding a zero tolerance culture with a focus on safety, health, and environment. Further as per the community need based assessment, all our operations are making a valuable contribution to the social and economic development of the communities in which we operate.

Risk Management

Pursuant to Clause 49 of the Listing Agreement and the



VEDANTA LIMITED RR Donnelley ProFile 11.6.19 HKR aquim0ma 24-Jun-2015 08:49 EST 942837 EX99_1 77 11

FORM 6-K SNG rupee10 HTM ESS OC

age 2 of 2

March 12, 2015. The appointed date of the Scheme was April 1, 2014 and subsequent to filling the necessary forms, the Scheme has become effective from March 24, 2015.

The Hon'ble High Court of Madras, had on March 25, 2015 approved the Scheme of Amalgamation of the Company's wholly owned subsidiary, Sterlite Infra Limited with the Company. The appointed date for the Scheme was April 1, 2014 and subsequent to filling the necessary forms, the Scheme has become effective from April 8, 2015.

Dividend

The Board of Directors has recommended a final dividend @ 235%, i.e., ₹ 2.35 per equity share of ₹ 1/- each for FY 2014-15.

Companies Act, 2013, the Company has constituted a Risk Management Committee. The details of Committee and its terms of reference are set out in the Corporate Governance Report forming part of the Board's Report.

Our businesses are exposed to variety of risks which are inherent to an international mining and resources organisation. Our risk management framework is designed to be simple, consistent and clear for managing and reporting risks from the Group's businesses to the Board. Our management systems, organisational structures, processes, standards, code of conduct together form the system of internal controls that govern how we conduct the Group's business and manage the associated risks. We have a multi-layered risk management framework aimed at effectively mitigating the various risks which our businesses are exposed to in the course of their operations. Board Level Risk Management Committee supports the Audit Committee and the Board in nurturing the risk management framework in the group. Risks are identified through a consistently applied methodology, the Turnbull Matrix. The Company has in place a mechanism to identify, assess, monitor and mitigate various risks to key business objectives. Major risks identified by the businesses and functions are systematically addressed through mitigating actions. Risk officers have been formally nominated at operating businesses as well as Group level whose role is also to develop the risk management culture within the businesses.



 VEDANTA LIMITED
 RR Donnelley ProFile
 hkrdoc1 11.8.19
 HKR pf_rend
 24-Jun-2015 04:53 EST
 942837 EX99_1 78
 7*

 FORM 6-K
 SNG
 rupee10
 HTM ESS
 0C

Page 1 of 2

Vedanta Limited (formerly known as Sesa Sterlite Ltd. / Sesa Goa Ltd.)

Annual Report 2014-15

Directors' Report

Corporate Social Responsibility

Community well-being and social development is an integral part of the Sustainable Development and 'License to Operate' philosophy of your Company.

This year, in line with your Company's CSR policy, the Company and its subsidiary Companies have initiated community need assessment and impact assessment studies covering its 'Core' and 'Peripheral' area of operation with an objective to understand the impact of ongoing projects mapped to community needs and better align its site specific community development program. We are pleased to inform you that the broad outcome of the studies revealed the need for education, health and livelihood opportunities for the community around the operations. This is in line with current CSR thrust and CSR programs designed by your Company.

The first CSR Committee meeting was held in July 2014. The Committee reviewed and approved the CSR policy which has been circulated within the organisation and is available on the Company's website. The CSR programmes undertaken by the business units and the budgets were presented to the CSR Committee and duly approved.

The community programs are designed to be self – sustainable, interdependent and self-sufficient. Your Company has partnered with the Government of India in creating platforms of childcare and education for children aged 2 to 6 years through the Angawadi program in the areas of our operations. Over 900 children were enrolled for pre-nursery (Anganwadi) education, while 18,000 children were provided midday meals, and 200 students of secondary and higher secondary standards were given scholarships in this year.

The healthcare programmes include Mobile Health Vans (MHV) which benefited about 40,000 patients in the year while medical health camps benefited about 52,000 people around your operation.

In the livelihood programs, the emphasis have been given to vocational skill training for woman and unemployed youth. Your Company supports about 1,750 Self – Help – Groups with over 22,000 women members, earning their livelihood though production of household requirements and food staples such as Agarbatti, Papad, Achar, disinfectant amongst others. In this year, vocational training was given to about 750 youth, while over 1,600 farmers benefited through awareness programmes and provision of modern agricultural technology.

During the year, the divisions of the Company spent ₹25.50 Crore, on CSR activities, which is in line with our sustainability policy, while, your Company, on consolidated basis, has spent about ₹171 Crore on CSR.

Directors/Key Managerial Personnel (KMP) Details

During the year under review, Mr. Thomas Albanese (DIN: 06853915) was appointed Whole-time Director designated Chief Executive Officer for a term of three (3) years effective April 1, 2014 to March 31, 2017. Mr. Tarun Jain (DIN: 00006843) was appointed as Whole-time Director for a term of four (4) years effective April 1, 2014 to March 31, 2018. Mr. Dindayal Jalan (DIN: 00006882) was appointed as Wholetime Director designated as Chief Financial Officer effective April 1, 2014 to September 30, 2014. The aforesaid appointments along with the terms and conditions of their appointment were approved by the Shareholders of the Company in its Annual General Meeting held on July 11, 2014. Mr. Dindayal Jalan was further re-appointed as Whole-time Director designated as Chief Financial Officer effective October 1, 2014 to September 30, 2016 which was approved by the Shareholders through Postal Ballot on October 11, 2014.

The Shareholders of the Company by way of Postal Ballot on March 30, 2015 approved the appointment of the existing Non-Executive Independent Director namely, Mr. Naresh Chandra, (DIN: 00015833) Ms. Lalita Dileep Gupte (DIN: 00043559) and Mr. Ravi Kant (DIN: 00016184) as Non-Executive Independent Directors of the Company as per the provisions of the Companies Act, 2013, for a fixed term of a period of three years from the date of appointment by the Board of Directors of the Company, i.e., from January 29, 2015 to January 28, 2018.

The Board of Directors on April 27, 2015 approved appointment of Ms. Anuradha Dutt (DIN: 00145124), a prominent member of legal fraternity with substantial contributions to the field of law as an Additional Independent Director to hold a fixed term of three (3) years effective April 27, 2015 to April 26, 2018, subject to approval of the Shareholders of the Company in the ensuing Annual General Meeting of the Company.

All the Independent Directors have provided declarations that they meet the criteria of independence as laid down under Section 149(6) of the Companies Act, 2013 and the Listing Agreement.

The Board of Directors of the Company are deeply saddened by the sudden demise of Mr. Gurudas Kamat (DIN:0015932), Non-Executive Independent Director of the Company on January 27, 2015. Mr. Kamat retired as Chief Justice of Gujarat High Court in January 1997 and had over 45 years of experience in the field of legal practice and judiciary. A highly learned, legal luminary and a humble person, Mr. Kamat's contribution and guidance to the Company, during his tenure as an Independent Director will always be valued.

In terms of the provisions of the Companies Act, 2013 and the



 VEDANTA LIMITED
 RR Donnelley ProFile
 hkrdoc1 11.6.19
 HKR pf_rend
 24-Jun-2015 04:53 EST
 942837 EX99_1 78
 7*

 FORM 6-K
 SNG
 rupee10
 HTM ESS
 OC

Page 2 of 2

The Annual Report on CSR activities forms part of the Directors Report and is annexed herewith as "Annexure A".

Articles of Association of the Company, Mr. Thomas Albanese, Whole Time Director and Chief Executive Officer is retiring by rotation and being eligible has offered himself for re-appointment.

Mr. Rajiv Choubey was appointed Whole Time Key Managerial Personnel in terms of Section 203 of the Companies Act, 2013 and as Compliance Officer in terms of the Listing Agreement with stock exchanges effective July 29, 2014 in place of Mr. C. D. Chitnis who ceased as Company Secretary effective May 13, 2014.



VEDANTA LIMITEDRR Donnelley ProFilehkrdoc1
11.6.19HKR aquim0ma24-Jun-2015 08:49 EST942837 EX99_1 7975FORM 6-KSNGHTM ESS00

Page 1 of 2

We are VedantaCompany OverviewManagement OverviewStatutory ReportsFinancial Statements

Company's policy on Directors' appointment and remuneration

The Company has a Nomination and Remuneration Committee (NRC) and the details of Committee and the terms of reference of the NRC Charter are set out in the Corporate Governance Report forming part of the Board's Report.

The Company's Policy for selection and appointment of Directors and their remuneration is derived from its NRC policy which, inter alia, deals with the manner of selection of Board of Directors and such other matters as provided under section 178(3) of the Companies Act, 2013 and such other laws as may be applicable. This Policy is accordingly derived from the said Charter and the scope of the Committee is set out in the Corporate Governance Report.

The Shareholders of the Company may visit the Company's website for the detailed Nomination & Remuneration Policy of the Company on Directors' appointment and remuneration including criteria for determining qualifications, positive attributes, independence of a Director and other matters provided under sub-section (3) of section 178.

Evaluation of performance of the Board, its Committees and individual Directors

As part of good governance practice, Boards evaluate its performance. The Companies Act, 2013 and Clause 49 of the Listing Agreement has mandated the need to ensure effectiveness of the Board governance and requires a statement indicating the manner in which formal annual evaluation has been made by the Board of its own performance and that of its committees and individual directors.

Structured questionnaires/performance evaluations forms were prepared taking into consideration inputs received from the Directors for evaluation of the Board and its Committees, their effectiveness was broadly based on parameters like Strategic and Operational Oversight, the Dynamics, Composition, Level of Expertise, Terms of Reference, Board support and processes, Governance etc.

The Directors evaluation was broadly based on parameters such as understanding of the Company's vision and objective, skills, knowledge and experience, participation and attendance in Board/Committee meetings; governance and contribution to strategy; interpersonal skills etc. The performance evaluation of Chairman of the Company was undertaken by the Independent Directors taking into account the views of Executive Directors and Non-executive Directors. The Independent Directors also assessed the quality, quantity and timeliness of flow of information between the Company management and the Board. The Directors expressed overall satisfaction on the evaluation process.

- Your Company has been promoting leadership development through a structured talent management framework; ensuring robust leadership pipeline for all key and critical positions. A systemic and systematic talent review by the senior team has ensured trust and confidence amongst talented employees regarding addressing their growth needs and aspirations.
- Manpower optimisation for better productivity through redeployment, restructuring and rationalisation of jobs has been a major focus area for your Company. This has not only enabled meeting resource requirements but has also helped many managers in their career advancement and assuming challenging opportunities.
- Your Company has always laid emphasis on hiring young and emerging professionals. Robust plans are in place to draw leadership talent from the pool of young talent available in the Company.
- Building and maintaining proactive relations have been the Company's forte, which has resulted in cordial industrial relationships throughout the year without any major shutdowns. Continuous efforts have been made to remove restrictive practices at the shop floor and provide direction and growth to all strata of employees.
- Company has always encouraged innovation, risk taking and experimentation by promoting small group activities at the shop floor. These have resulted into significant savings and continuous improvement of processes.

Going ahead, your Company has to proactively address further strengthening of performance management systems, best practices benchmarking in the areas of talent development, compensation management and career management. This will enable and prepare us to address future challenges for effective sustainable competitive advantage, growth and harnessing people potential.

Particulars of employees and related disclosures

The statement containing particulars of employees as required under Section 197(12) of the Companies Act, 2013 read with Rule 5(2) of the Companies (Appointment and Remuneration of Managerial Personnel) Rules, 2014 forms part of this report. In terms of Section 136 of the Companies Act, 2013, the same is open for inspection at the Registered Office of your Company. Copies of this statement may be obtained by the members by writing to the Company Secretary of your Company. The full Annual Report including the aforesaid information is being sent electronically to all those members who have registered their email addresses and is available on the Company's website.

The ratio of the remuneration of each director to the median employee's remuneration and other details in terms of subsection 12 of Section 197 of the Companies Act, 2013 read



VEDANTA LIMITEDRR Donnelley ProFilehkrdoc1 11.6.19HKR aquim0ma24-Jun-2015 08:49 EST942837 EX99_1 797*FORM 6-KSNGHTM ESS00

Page 2 of 2

Human Resources (HR)

In line with the Company's philosophy of nurturing talents from within, the Company has a robust process towards generating a reservoir of talent and leaders over the decades.

Few of the noteworthy HR initiatives and focus areas are:

 Continuous improvement through strong performance management system and strong linkage between performance and rewards have resulted in improving people accountability, achievement orientation and have created healthy internal competition for superior performance. with Rule 5(1) of the Companies (Appointment and Remuneration of Managerial Personnel) Rules, 2014, are forming part of this report as "Annexure B".

Corporate Governance Report

Corporate Governance Report detailing inter-alia, the following is attached and forms part of the Directors Report:

(i) all elements of remuneration package such as salary, benefits, bonuses, stock options, pension, etc., of all the directors;



 VEDANTA LIMITED
 RR Donnelley ProFile
 hkrdoc1 11.6.19
 HKR pf_rend
 24-Jun-2015 04:53 EST
 942837 EX99_1 80
 7

 FORM 6-K
 SNG
 rupee10
 HTM ESS
 00

Page 1 of 2

Vedanta Limited (formerly known as Sesa Sterlite Ltd. / Sesa Goa Ltd.)

Annual Report 2014-15

Directors' Report

- (ii) details of fixed component and performance linked incentives along with the performance criteria;
- (iii) service contracts, notice period, severance fees;
- (iv) stock option details, if any, and whether the same has been issued at a discount as well as the period over which accrued and over which exercisable
- (v) number of meetings of the Board and its Committees

Fixed Deposits

As reported last year, the Company has discontinued renewal of its fixed deposits on maturity. As on March 31, 2015 all fixed deposits had matured while deposits amounting to ₹ 54,000 remained unclaimed. Since the matter is sub judice, the Company is maintaining status quo.

Extract of Annual Return

The details forming part of the extract of the Annual Return in form MGT 9 is annexed herewith as "Annexure C".

Subsidiaries/Joint Ventures/Associate Companies

A separate section on the performance and financial position of each of the subsidiaries, associates and joint venture companies in Form AOC- I is part of the report and is annexed on page no. 260 of the Annual Report.

As per the Listing Agreement, a policy on material subsidiaries as approved by the Board of Directors, may be accessed on the Company's website: www.vedantalimited.com.

Internal Financial Controls

As per the provisions of section 134(5)(e) of the Companies Act, 2013, the Directors have an overall responsibility for ensuring that the Company has implemented robust systems/ framework of internal financial controls to provide them with reasonable assurance regarding the adequacy and operating effectiveness of controls with regards to reporting, operational and compliance risks. To enable the Directors to meet these responsibilities, the Board has devised systems/ frameworks which are operating within the Company. In line with best practice, the Board regularly reviews the internal control system to ensure that it remains effective and fit for purpose. Where weaknesses are identified as a result of the reviews, new procedures are put in place to strengthen controls and these are in turn reviewed at regular intervals.

The systems/ frameworks include proper delegation of authority, operating philosophies, policies and procedures, effective IT systems aligned to business requirements, internal

The Group's internal audit activity is managed through the Management Assurance Services ('MAS') function and is an important element of the overall process by which the Board obtains the assurance on the effectiveness of relevant internal controls.

The scope of work, authority and resources of MAS are regularly reviewed by the Audit Committee and its work is supported by the services of leading international accountancy firms (but specifically not including the Group's external auditors).

The Company's system of internal audit includes, covering monthly physical verification of inventory, monthly review of accounts and a quarterly review of critical business processes. To enhance internal controls, the internal audit follows stringent grading mechanism, focusing on the implementation of recommendations of internal auditors. The internal auditors make periodic presentations on audit observations, including follow-up status to the Audit Committee.

The Company is also required to comply with the Sarbanes Oxley Act Sec 404 which pertains to Internal Controls over Financial Reporting (ICOFR). Through the SOX 404 compliance program, which is aligned to the COSO framework, the Board also gains assurance from the management on the adequacy and effectiveness of the ICOFR.

In addition, as part of their role, the Board and its Committees routinely monitor the Group's material business risks. Due to the limitations inherent in any risk management system, the process for identifying, evaluating and managing the material business risks is designed to manage, rather than eliminate, risk and to provide reasonable, but not absolute assurance, against material misstatement or loss.

Since we have strong internal control systems which get further accentuated by review of Clause 49 & SOX compliance by the Statutory Auditors, the CEO & CFO give their recommendation for strong internal financial control to the Board.

Based on information provided, nothing has come to the attention of Directors to indicate that any material breakdown in the function of these controls, procedures or systems occurred during the year under review. There have been no significant changes in our internal financial controls during the year that have materially affected, or are reasonably likely to materially affect, our internal financial controls.

There are inherent limitations to the effectiveness of any system of disclosure controls and procedures, including the possibility of human error and the circumvention or overriding of the controls and procedures. Accordingly, even effective



VEDANTA LIMITED RR Donnelley ProFile hkrdoc1 HKR pf_rend 24-Jun-2015 04:53 EST 942837 EX99_1 80

SNG

TupeeTo

Page 2 of 2

audit framework, ethics framework, risk management framework and adequate segregation of duties to ensure an acceptable level of risk. Your Company has also adopted SAP GRC (Governance, Risk and Compliance) framework to further strengthen the internal control and segregation of duties/ access. Your Company also follows a half yearly process of management certification through the Control Self-Assessment framework including on financial controls/ exposures.

FORM 6-K

Your Company has a documented Standard Operating Procedures (SOPs) for procurement, project / expansion management capex, human resources, sales and marketing, finance, treasury, compliance, safety, health and environment (SHE) and manufacturing.

disclosure controls and procedures can only provide reasonable assurance of achieving their control objectives. Further, in the design and evaluation of our disclosure controls and procedures, our management was necessarily required to apply its judgment in evaluating the cost-benefit relationship of possible controls and procedures.

Details of Loans/Guarantees/Investment made by the Company

The full particulars of the loans given, investment made or guarantee given or security provided and the purpose for which the loan or guarantee or security is proposed to be utilised as per the provisions of Section 186 of the Companies Act, 2013 are given in the notes to the Financial Statements (Refer note no. 49).



VEDANTA LIMITEDRR Donnelley ProFilehkrdoc1
11.6.19HKR aquim0ma24-Jun-2015 08:49 EST942837 EX99_1 8110°FORM 6-KSNGHTM ESS00°

Page 1 of 2

We are VedantaCompany OverviewManagement OverviewStatutory ReportsFinancial Statements

Related Party Transactions

All the related party transactions including in relation to its international direct/ indirect subsidiaries, are strictly done on an arm's length basis and in ordinary course of business. The Company presents a detailed landscape of all related party transactions before the Audit Committee, specifying the nature, value, and terms and conditions of the transaction. Transactions with related parties are conducted in a transparent manner with the interest of the Company and Stakeholders as utmost priority. The Company has developed a Related Party Transactions Manual-Standard Operating Procedures for purpose of identification and monitoring of such transactions.

The policy on Related Party Transactions as approved by the Board is uploaded on the Company's website.

Since all Related Party Transactions entered into by the Company were in ordinary course of business and were on arms' length basis, Form AOC-2 is not applicable to the Company.

Material changes affecting the Company

There have been no material changes and commitments, affecting the financial position of the Company which have occurred between the end of the financial year of the Company to which the financial statements relate and the date of the report and there has been no change in the nature of business.

The details of significant and material orders passed by the regulators or courts or tribunals impacting the going concern status and Company's operations in future are:

1. a) Iron ore Division - Goa Operations

The Supreme Court on October 5, 2012 suspended mining operations and transportation of material of all miners in Goa (including your Company) following allegations of illegal mining and based on the M. B. Shah Commission Report. Separately, Government of Goa similarly banned all mining and transportation of iron ore in Goa and the Ministry of Environment and Forest (MOEF) suspended Environmental Clearances of all mining leases within State of Goa.

The Supreme Court on April 21, 2014 has lifted the above mentioned ban subject to certain conditions inter alia limiting the maximum annual excavation to 20 million tonnes subject to determination of final capacity by the Expert Committee appointed by it and 10% of the sale proceeds of the iron ore to be appropriated towards a sustainability fund. The Supreme Court has held that all mining leases in the State of Goa, including those of the Company, had

Clearances. The Company is working towards registering the mining lease deeds and securing the necessary permissions for commencement of operations at the earliest.

b) Iron ore Division - Karnataka Operations

Mining operations in Karnataka were banned in July 2011 following allegations of illegal mining. The Supreme Court allowed resumption of Company's Karnataka mine in April 2013 with the cap of 2.29 million tonnes. The Company restarted operations on December 28, 2013 which resulted in production of 1.5 million tonnes in FY 2014. The mining was stopped in August 2014; however, following mining lease renewal and receipt of statutory clearances in March 2015, the mining has resumed.

2. Aluminium Division

Lanjigarh Bauxite:

Niyamgiri Bauxite mine was to be one of the sources of supply of bauxite to the Alumina refinery at Laniigarh under the Joint Venture Agreement with Orissa Mining Corporation (OMC) dated October 05, 2004 and MOU dated June 7, 2003 with the Government of Odisha (GOO), under which 150 million tonnes of bauxite was to be made available to the Company. The Ministry of Environment & Forest ('MoEF') on August 24, 2010 declined to grant the forest clearance for the Niyamgiri Mines to OMC. This was challenged by OMC in March 2011 before Supreme Court. The Supreme Court vide order dated April 18, 2013 directed GOO to place any unresolved issues and claims of the local communities under the Forest Rights Act and applicable rules before the Gram Sabha, the council representing the local community. GOO completed the process of conducting Gram Sabha meetings and submitted its report to the MoEF in January 2014, reiterating the rejection of grant of Stage II forest clearance for the Niyamgiri project of OMC.

The Company is presently sourcing bauxite and laterite from alternate sources to support refinery operations from various sources including imports. Further, in view of recent amendment in the MMDR Act promoting auction of bauxite mines in the state and approval of policy for long term linkage of raw material to the MOU based industries by State of Odisha, we are hopeful that these auctions will enable the Company to provide raw-material security for the Alumina Refinery, Lanjigarh.

Alumina Expansion:



 VEDANTA LIMITED
 RR Donnelley ProFile
 hkrdoc1 11.6.19
 HKR aquim0ma
 24-Jun-2015 08:49 EST
 942837 EX99_1 81
 10°

FORM 6-K SNG HTM ESS 00

Page 2 of 2

expired in 2007 and consequently, no mining operations can be carried out until renewal/execution of mining lease deeds by the Goa government.

On August 13, 2014, the High Court of Goa passed a common order directing the State of Goa to renew the mining leases for which stamp duty was collected in accordance with the Goa Mineral Policy (2013) and to decide the other applications for which no stamp duty was collected within three months thereof. As on date, in relation to the Company, lease deeds have been executed for all the 9 working mining leases and are pending registration. The Govt. of Goa in January 2015 revoked the order suspending mining operations in Goa as well as issued a subsequent order in March 2015 revoking suspension of Environment

The public hearing regarding alumina expansion from 1 MTPA to 6 MTPA [Phase-I - 2 MTPA, Phase-II - 4 MTPA and Phase-II - 6 MTPA] was held in July 2014. The Expert Appraisal Committee (EAC) of MOEF in January 2015 has recommended Environment Clearance (EC) subject to fulfilment of certain conditions. The Company is in the process of complying with the conditions and the expansion of the Lanjigarh refinery will commence once we receive the EC.



 VEDANTA LIMITED
 RR Donnelley ProFile
 hkrdoc1 11.6.19
 HKR pf_rend
 24-Jun-2015 04:53 EST
 942837 EX99_1 82
 5

 FORM 6-K
 SNG
 HTM ESS
 0

Page 1 of 2

Vedanta Limited (formerly known as Sesa Sterlite Ltd. / Sesa Goa Ltd.)

Annual Report 2014-15

Directors' Report

3. Copper Division

In March 2013, Tamil Nadu Pollution Control Board (TNPCB) ordered the closure of the copper smelter at Tuticorin due to complaints regarding alleged gas leak by local residents. The Company had immediately moved the National Green Tribunal (NGT) challenging the order of the TNPCB on the basis that the plant's emissions were within permissible limits. The NGT passed an interim order in May 2013 allowing the smelter to recommence operations subject to certain conditions. The Company recommenced operations on June 16, 2013. The Expert Committee constituted by the NGT submitted a report on the operation of the plant on July 10, 2013 stating that the plant's emissions were within the prescribed standards and based on this report, the NGT, on July 15, 2013, ordered that the smelter could re-commence its operations. On August 8, 2013, the NGT confirmed its May 2013 order and held that there was no health impact owing to the operations, with directions to comply with the recommendations made by the committee to further improve the working of the plant within a time bound schedule. TNPCB has filed civil appeal against the orders of the NGT which is pending before the Supreme Court. We don't believe there to be any significant impact since we have implemented all the recommendations during FY 2013-14 and the copper smelter continues to operate at rated capacity.

Directors Responsibility Statement

Pursuant to section 134 of the Companies Act, 2013, with respect to Directors' Responsibility Statement it is hereby confirmed that:

- (a) in the preparation of the annual accounts, the applicable accounting standards had been followed and there is no material departures from the same;
- (b) the Directors had selected such accounting policies and applied them consistently and made judgments and estimates that are reasonable and prudent so as to give a true and fair view of the state of affairs of the Company at the end of the financial year, i.e., March 31, 2015 and of the profit and loss of the Company for that period;
- (c) the Directors had taken proper and sufficient care for the maintenance of adequate accounting records in accordance with the provisions of the Companies Act, 2013 for safeguarding the assets of the Company and for preventing and detecting fraud and other irregularities;
- (d) the Directors had prepared the annual accounts on a going concern basis;
- (e) the Directors, had laid down internal financial controls to be followed by the Company and that such internal

Committee of VRPlc may find eligible, be entitled to the Stock Options under VRPlc Scheme. The Employees will be eligible for stock options either under VEDL India or VRPlc Scheme and not both.

The Shareholders may also note that wherever the subsidiaries of VEDL, India have their own stock option schemes, such employees will be eligible and governed by the stock option schemes of the respective companies.

Vigil Mechanism

Your Company has established a robust vigil mechanism for reporting of genuine concerns through the Whistle Blower Policy of the Company. As per the whistleblower policy adopted by various businesses in the group, all complaints are reported to Director - Management Assurance who is independent of operating management and businesses. In line with global practices, dedicated email IDs and centralised database have been created to facilitate receipt of complaints. A 24X7 whistle blower hotline cum web based portal was also launched during the year. All employees and stakeholders can register their integrity related concerns either by calling on a toll free number or by writing on the web based portal that is managed by a third party. The hotline provides multiple local language options. After the investigation, established cases are brought to Group Ethics Committee for decision making. All cases reported as part of whistle blower mechanism are taken to their logical conclusion within a reasonable timeframe. The details of the same are also provided in the Corporate Governance Report and the Whistle Blower Policy is also posted on the website of the Company.

Prevention, Prohibition and Redressal of Sexual Harassment at Workplace

The Company as part of Vedanta Group is an equal opportunity employer and believes in providing opportunity and key positions to women professionals. It has been the endeavour of the Group to encourage women professionals by creating proper policies to tackle issues relating to safe and proper working conditions for them and create and maintain a healthy and conducive work environment, free of discrimination. This includes discrimination on any basis, including gender and any form of sexual harassment.

As per the provisions of Section 21 and 22 of the Sexual Harassment of Women at Workplace (Prevention, Prohibition and Redressal) Act, 2013, the report on the details of the number of cases filed under Sexual Harassment and their disposal is as under:

Number of cases pending as on the beginning of the financial year



 VEDANTA LIMITED
 RR Donnelley ProFile
 hkrdoo1 11.6.19
 HKR pf_rend
 24-Jun-2015 04:53 EST
 942837 EX99_1 82
 5*

 FORM 6-K
 SNG
 HTM ESS
 00

Page 2 of 2

financial controls are adequate and were operating effectively; and

(f) the Directors had devised proper systems to ensure compliance with the provisions of all applicable laws and that such systems were adequate and operating effectively.

Employees Stock Option Plan

The Shareholders of the Company by way of Postal Ballot on March 30, 2015 approved the Vedanta Employees Stock Option Scheme (ESOS) and issue of Securities to the Employees of Vedanta Limited, India (VEDL, India) and that of the Holding/Subsidiary Company(ies) of VEDL, India and it also authorised the ESOS trust for Secondary Acquisition. No options have been granted to any Employees under the Scheme till date.

Vedanta Resources Plc, UK (VRPlc), the Holding Company has already in place its Stock Option Scheme under which certain employees of VEDL have received Stock Options. The Shareholders may kindly note that on the VEDL's ESOS Scheme becoming effective, the employees of VEDL, India will be entitled to stock options of VEDL, India only. Except for such employees as the Nomination & Remuneration

Number of complaints filed during the year Number of cases pending as on the end of the financial year

3 NIL

Auditors

• Statutory Auditors

Statutory auditors of the Company, M/s. Deloitte Haskins & Sells, LLP Chartered Accountants, (FRN 117366W/W-100018) hold office until the conclusion of the ensuing Annual General Meeting. They have confirmed their eligibility and willingness to accept office of Auditors. The Audit Committee and the Board of Directors therefore recommend M/s. Deloitte Haskins & Sells, LLP Chartered Accountants as Statutory Auditors of the Company for FY 2015-16 for the approval of shareholders.



VEDANTA LIMITEDRR Donnelley ProFilehkrdoc1 11.6.19HKR aquim0ma24-Jun-2015 08:50 EST942837 EX99_1 839FORM 6-KSNGHTM ESS0

Page 1 of 1

We are VedantaCompany OverviewManagement OverviewStatutory ReportsFinancial Statements

The Audit Committee/ Board of Directors are cognizant of the need for rotation of the Statutory Auditors in line with the requirement of the Companies Act, 2013 and the high Governance Standards that the Company is committed to. The Company will approach the shareholders in this regard at the appropriate time.

The Notes on Financial Statements referred to in the Auditors Reports are self-explanatory and do not call for any comments and explanation.

Cost Auditors

The Company has appointed the below mentioned cost auditors conducting the audit of cost records of the Company for FY 2014-15.

i. Copper - M/s Ramnath Iyer & Co., Cost

Accountants

ii. Iron Ore - M/s R. J. Goel & Co., Cost Accountants iii. Aluminium - M/s Chandra Wadhwa & Co., Cost

Accountants

iv. Power - M/s Chandra Wadhwa & Co., Cost

Accountants

· Secretarial Auditor

Pursuant to the provisions of Section 204 of the Companies Act, 2013 and The Companies (Appointment and Remuneration of Managerial Personnel) Rules, 2014, the Company has appointed M/s Chandratre, a firm of Company Secretaries in Practice to undertake the Secretarial Audit of the Company. The Report of the Secretarial Audit Report in the Form MR-3 is annexed herewith as "Annexure D".

Depository System and Listing of shares

Details of the depository system and listing of shares are given in the section "Additional Shareholder Information", which forms a part of the Corporate Governance Report and is attached with the Annual Accounts.

The Company has paid the listing fee for FY 2015-16 to BSE and NSE.

Registrar and Share Transfer Agent

M/s. Karvy Computershare Private Limited, Hyderabad, is the Registrar and Share Transfer Agent of the Company. Details of the depository system and listing of shares are given in the section "Additional Shareholder Information", which forms a part of the Corporate Governance Report and is attached with the Annual Accounts.

Energy Conservation, Technology Absorption, Foreign Exchange Earnings And Outgo

The information on conservation of energy, technology absorption stipulated under Section 134(3)(m) of the Companies Act, 2013 read with Rule, 8 of The Companies (Accounts) Rules, 2014, is annexed herewith as "Annexure E".

The details of the Foreign Exchange Earnings and Outgo is as under:

Particulars	Year Ended	Year Ended
	March 31, 2015	March 31, 2014
Expenditure in foreign		
currency	458.52	788.56
Earnings in foreign		
currency	14,429.18	12,695.22
CIF value of imports	19,077.84	18,800.44

Acknowledgement

Your Company maintained healthy, cordial and harmonious industrial relations at all levels. The enthusiasm and unstinting efforts of the employees have enabled your Company to remain at the forefront of the industry. The Directors place on record, their sincere appreciation for the significant contributions made by the employees through their dedication, hard work and commitment towards the success and growth of the Company.

The Directors also acknowledge the support and assistance extended to us by the Government of India, various state governments, and government departments, financial institutions, bankers, community, shareholders and investors at large, and look forward to having the same support in our endeavours.

For and on behalf of the Board of Directors

Navin Agarwal Executive Chairman

Place : Mumbai Date : April 29, 2015



VEDANTA LIMITED RR Donnelley ProFile 24-Jun-2015 04:54 EST HKR pf rend 942837 EX99 FORM 6-K

SNG

Vedanta Limited (formerly known as Sesa Sterlite Ltd. / Sesa Goa Ltd.)

Annual Report 2014-15

Annexure A

Annual Report on Corporate Social Responsibility Activities

As prescribed under Section 135 of the Companies Act, 2013 read with Companies (Corporate Social Responsibility Policy) Rules, 2014

A brief outline of the company's CSR policy, including overview of projects or programs proposed to be undertaken and a reference to the web-link to the CSR policy and projects or programs:

Vedanta Limited, a subsidiary of Vedanta Resources Plc. is India's largest diversified natural resources company. committed to conduct its business in a socially responsible, ethical and environmentally friendly manner and to continuously work towards improving the quality of life of the communities in its operational areas.

Vedanta Limited has a well-established commitment and history of working with partners, communities and stakeholders. We believe, that in partnership with the Government of India, and other development players we can positively impact and contribute to the realisation of integrated development for rural, semi-urban and urban areas.

Our key focus areas of CSR are health, education, livelihood and environmental protection. The focus on health, education and women empowerment have led to integrated rural development which is focussed on enrolment, retention, educational attainment, awareness on hygienic sanitation facilities and promoting employability and entrepreneurship.

Over the years, Vedanta has focussed on skills building, farm and non-farm initiatives, entrepreneurship building and local sourcing which has created opportunities for economic development. There has been a tremendous socio-economic development as a result of encouragement of local and social entrepreneurship establishment, and sustenance and skilling to integrate with new age employment, livelihood and technology.

More on the policy may be seen at: www.vedantalimited.com/investor-relations/corporategovernance.aspx

2. The Composition of the CSR Committee:

In line with the requirements of the CSR rule under the Companies Act, 2013, the Board held a meeting on March 29, 2014 and constituted a CSR Committee comprising of Mr. Naresh Chandra as Chairman of CSR Committee, Mr. Ravi Kant, Independent Director. Mr. Tom Albanese, CEO & Whole- Time Director and Mr. Tarun Jain, Whole-time Director.

Average net profit of the Company for the three financial years

The company, at an average, has been at loss for the last 3 financial years.

Prescribed CSR Expenditure (two percent of the amount shown as in item 3 above):

We are not required to spend any budget towards the mandatory CSR spend under the CSR rule as per the Companies Act, 2013 since the company has been at a loss, at an average, for last 3 financial years.



(Lakhs)

14* 0C 24-Jun-2015 08:50 EST 942837 EX99 1 85 **VEDANTA LIMITED** RR Donnelley ProFile hkrdoc1 11.6.19 HKR aquim0ma HTM ESS 01
Page 1 of 2
We are Vedanta FORM 6-K SNG ∞ 4 S. No. 5 & 6. 9 6 S 2 Copper Copper Copper Copper Copper **Business Division** Copper VEDL - Iron Ore Business VEDL - Iron Business Business Copper Ore Business Business VEDL -VEDL -VEDL -Business VEDL -Business VEDL -Business VEDL -Business VEDL spend has been given below in the required format: financial years or any part thereof, the company shall provide the reasons for not spending the amount in its Board report Details of CSR spent during the financial year and in case the company has failed to spend the two per cent of the average net profit of the last three The Company in line with responsible Business Stewardship has spent ₹25.50 Crore in the year 2014 - 15 for which the detailed business unit wise CSR Community Medical Centres (CMCs), Mobile development and livelihood Promoting education in Anganwadi and school CSR policy or activity identified Health Vans Promoting livelihood infrastructure Projects Rural development livelihood program - Sakhi empowerment and CSR support Activities Agriculture practices through Sustainable Promoting Women program – Tamiramuthukal Promoting Skill Mobile Van unit promoting Health through Infrastructure Development project is covered Sustainable Common CSR Empowerment Livelihood making Promoting activities Bio investment Health Education Sector in which the health care preventive Women Goa, operational operational Thoothukudi (Tamil Nadu) areas across Jharkhand areas across Thoothukudi Karnataka Thoothukudi Thoothukudi (Tamil Nadu) Thoothukudi Thoothukudi Thoothukudi Local area or Project or Programme
Specify the state Thoothukudi (Tamil Nadu) Goa & (Tamil Nadu) (Tamil Nadu) (Tamil Nadu) Goa, Chitradurga (Tamil Nadu) projects or programs were undertaken North Goa, South & Jharkhand) & Seraikela-North Goa, South Rajkharsawan Goa, Karnataka Γhoothukudi Thoothukudi Γhoothukudi [hoothukudi [hoothukudi Choothukudi and district where Company Overview programs wise Amount outlay (budget) 264.94 254.32 121.40 88.48 23.10 27.66 or. 16.07 0 Management on projects or Review expenditure programs. projects or programs
Direct Amount spent on the 219.11 278.32 25.74 20.78 22.15 44.55 74.41 44.22 Overheads 0.00 0.00 0.00 0.00 0.00 0.00 0.00 0.00 Statutory Reports expenditure Cumulative reporting upto the period 219.11 278.32 74.41 25.74 20.78 22.15 44.55 44.22 Statements Implementing Agency* Implementing Agency* Implementing Agency* Direct or through Financial implementing Amount spent: Implementing agency Agency*

Direct

Direct

Direct

Direct



VEDANTA LIMITED 24-Jun-2015 08:50 EST 942837 EX99 RR Donnelley ProFile hkrdoc1 11.6.19 HKR aquim0ma FORM 6-K

99_1 85 14* HTM ESS 0C Page 2 of 2 SNG 10 7 16 13 1 15 12 Ore Business VEDL - Iron Sesa Technical School Supporting School Health check-up and Sanitation units Sesa Study centres Mining department - Goa Academy (SFA) (STS) & Sesa Football Promoting education - B.E. Awareness camps Vedanta Bal Shakti project Drinking water project Education available safe drinking water malnutrition & livelihood vocation skills Enhancing Education preventive Sanitation Promoting eradicating Education Education health care Promoting other Goa Goa panchwadi Sirsaim & Sanquelim, areas across Operational areas across Operational Chitradurga in Goa and mining belt across projects at Goa State B.E. Mining Navelim Amona & Chitradurga Karnataka level and Chikbellapur (Karnataka) 83 North & South Goa (Goa) (Karnataka) Chitradurga (Goa & Karnataka) Goa (Goa) Goa (Goa) North & South Goa (Goa) district Chikbellapur North & South North Goa, South North Goa (Goa) Chitradurga 222.00 920.30 250.00 11.25 35.50 44.14 10.00 18.40 222.00 138.64 180.85 21.25 4.63 4.22 7.64 0.00 0.00 0.00 0.00 0.00 0.00 0.00 0.00 222.00 138.64 180.85 7.64 4.22 Implementing Agency* Implementing Agency* Implementing Agency* Direct Direct Direct Direct Both*

5 & 6.

942837 EX99_{_} **VEDANTA LIMITED** RR Donnelley ProFile 24-Jun-2015 05:06 EST hkrdoc1 11.6.19 HKR pf_rend FORM 6-K SNG

| * | C | Vedanta Limited (formerly known as Sesa Sterlite Ltd. / Sesa Goa Ltd.)
| * | Vedanta Limited (formerly known as Sesa Sterlite Ltd. / Sesa Goa Ltd.)
| * | Vedanta Limited (formerly known as Sesa Sterlite Ltd. / Sesa Goa Ltd.)
| * | Vedanta Limited (formerly known as Sesa Sterlite Ltd. / Sesa Goa Ltd.)
| * | * | Vedanta Limited (formerly known as Sesa Sterlite Ltd. / Sesa Goa Ltd.)
| * | Vedanta Limited (formerly known as Sesa Sterlite Ltd. / Sesa Goa Ltd.)
| * | Vedanta Limited (formerly known as Sesa Sterlite Ltd. / Sesa Goa Ltd.)
| * | Vedanta Limited (formerly known as Sesa Sterlite Ltd. / Sesa Goa Ltd.)
| * | Vedanta Limited (formerly known as Sesa Sterlite Ltd. / Sesa Goa Ltd.)
| * | Vedanta Limited (formerly known as Sesa Sterlite Ltd. / Sesa Goa Ltd.)
| * | Vedanta Limited (formerly known as Sesa Sterlite Ltd. / Sesa Goa Ltd.)
| * | Vedanta Limited (formerly known as Sesa Sterlite Ltd. / Sesa Goa Ltd.)
| * | Vedanta Limited (formerly known as Sesa Sterlite Ltd. / Sesa Goa Ltd.)
| * | Vedanta Limited (formerly known as Sesa Sterlite Ltd. / Sesa Goa Ltd.)
| * | Vedanta Limited (formerly known as Sesa Sterlite Ltd. / Sesa Goa Ltd.)
| * | Vedanta Limited (formerly known as Sesa Sterlite Ltd. / Sesa Goa Ltd.)
| * | Vedanta Limited (formerly known as Sesa Sterlite Ltd. / Sesa Goa Ltd.)
| * | Vedanta Limited (formerly known as Sesa Sterlite Ltd. / Sesa Goa Ltd.)
| * | Vedanta Limited (formerly known as Sesa Sterlite Ltd. / Sesa Goa Ltd.)
| * | Vedanta Limited (formerly known as Sesa Sterlite Ltd. / Sesa Goa Ltd.)
| * | Vedanta Limited (formerly known as Sesa Sterlite Ltd. / Sesa Goa Ltd.)
| * | Vedanta Limited (formerly known as Sesa Sterlite Ltd. / Sesa Goa Ltd.)
| * | Vedanta Limited (formerly known as Sesa Sterlite Ltd. / Sesa Goa Ltd.)
| * | Vedanta Limited (formerly known as Sesa Sterlite Ltd. / Sesa Goa Ltd.)
| * | Vedanta Limited (formerly known as Sesa Sterlite Ltd. / Sesa Goa Ltd.)
| * | Vedanta Limited (formerly known as Sesa Sterlite Ltd. / Sesa Goa Ltd.)
| * | Vedanta Limited (formerly know

The Company in line with responsible Business Stewardship has spent ₹25.50 Crore in the year 2014 - 15 for which the detailed business unit wise CSR spend has been given below in the required format: (Contd.) financial years or any part thereof, the company shall provide the reasons for not spending the amount in its Board report. Details of CSR spent during the financial year and in case the company has failed to spend the two per cent of the average net profit of the last three

Annual Report 2014-15

Direct	2.95	0.00	2.95	8.70	Chitradurga district & North Goa (Goa & Karnataka)	Operational villages in Chitradurga & Surla village in Goa	Promotion of sport and culture activity	Sports & cultural activities at local level	VEDL - Iron Ore Business	22
Direct	72.44	0.0	72.44	131.09	North Goa, (Goa)	Amona & Navelim	Social infrastructure (rural development	Promoting social and cultural program	VEDL - Iron Ore Business	21
Implementing Agency*	3.84	0.00	3.84	8.00	Chitradurga (Karnataka)	mining belt villages in Chitradurga	Women Empowerment	Women SHG formation & training	VEDL - Iron Ore Business	20
Direct	38.61	0.00	38.61	112.60	operational areas of Goa North, South Goa and & Chitradurga Chitradurga (Goa & Karnataka)	operational areas of Goa and Chitradurga	livelihood enhancement	Agriculture rejuvenation and dairy farming project	VEDL - Iron Ore Business	19
Direct	14.03	0.00	14.03	42.10	Chitradurga and North goa (Goa & Karnataka)	Operational villages in Chitradurga & Amona in Goa	Education	Support towards educational needs such as notebooks, books, uniform, Education	VEDL - Iron Ore Business	18
Both*	1.20	0.00	1.20	1.32	North Goa, South Goa, & Seraikela- Rajkharsawan (Goa & Jharkhand)	Sanquelim, Codli, Rivona, Usgaon & Kharsawan	Enhancing vocation skills & livelihood	Enhancing Vedanta Computer training vocation skills & livelihood	VEDL - Iron Ore Business	17
		Overheads	Direct expenditure on projects or programs.		Specify the state and district where projects or programs were undertaken	Local area or other	ı			
(Lakhs) Amount spent: Direct or through implementing agency	Cumulative expenditure upto the reporting period	nt on the programs	Amount spent on the	Amount outlay (budget) or programs wise	Project or Programme	Projec	Sector in which the	S. No. Business Division CSR policy or activity identified	ło. Business Divisio	S



 VEDANTA LIMITED
 RR Donnelley ProFile
 hkrdoc1 11.6.19
 HKR pf_rend
 24-Jun-2015 05:06 EST
 942837 EX99_1 86
 9*

 FORM 6-K
 SNG
 rupee10 rupee10 rupee8
 HTM ESS OC

HTM ESS 0C Page 2 of 2 31 29 30 28 27 26 25 Business VEDL -Business VEDL -Ore Business VEDL - Iron Ore Business Business Aluminium VEDL -VEDL -Business Aluminium Aluminium VEDL -VEDL -Aluminium Ore Business VEDL - Iron Aluminium Business Aluminium Business VEDL - Iron through Baseline Capability development Tree plantation platforms, drains, temples community centres, sitting Rural Infrastructure Project Janani CSR consultants, Village Co-ordinators and External Agency (Construction of into Resettlement colony Mobile Health unit Programme Coordination Impact / Social Study by Development Activities assessment CSR support activities projects Rural Rural development development development Rural Rural development preventive health projects projects projects Rural development preventive health promoting promoting Rural projects development projects Environment villages Nagar Maa Navelim Amona & Navelim Peripheral Local Local Kodli Local villages Peripheral villages Peripheral Samaleswari Jharsuguda Amona & Peripheral 12 Local **Iharsuguda** (Odisha) North Goa (Goa) (Odisha) North Goa (Goa) South Goa (Goa) (Odisha) Jharsuguda (Odisha) Jharsuguda (Odisha) Jharsuguda Jharsuguda Jharsuguda (Odisha) 41.00 35.00 20.04 75.89 10.00 10.00 5.00 6.00 7.70 109.45 20.18 44.39 33.66 15.17 3.88 3.14 0.72 8.99 0.00 0.00 0.00 0.00 0.00 0.00 0.00 0.00 0.00 109.45 20.18 44.39 33.66 15.17 3.88 8.99 3.14 0.72 Implementing Agency* Implementing Implementing Agency* Agency* Direct Direct Direct Direct Direct Direct



24-Jun-2015 08:50 EST 942837 EX99 1 87 **VEDANTA LIMITED** RR Donnelley ProFile hkrdoc1 11.6.19 HKR aquim0ma HTM ESS OC Page 1 of 2

We are Vedanta FORM 6-K SNG 37 5 & 6. 35 3332 S. No. Business Division CSR policy or activity identified project is covered 39 38 36 34 Business VEDL -VEDL -VEDL -Aluminium Aluminium VEDL -Business Business Business VEDL -Business Aluminium Aluminium VEDL -Business Aluminium Aluminium VEDL -Aluminium Business Aluminium VEDL -Business spend has been given below in the required format: (Contd.) financial years or any part thereof, the company shall provide the reasons for not spending the amount in its Board report. Details of CSR spent during the financial year and in case the company has failed to spend the two per cent of the average net profit of the last three The Company in line with responsible Business Stewardship has spent ₹25.50 Crore in the year 2014 - 15 for which the detailed business unit wise CSR Cleaning Cooperative programme Training to Unemployed Youth & Other Livelihood Villages, Vocational CCA & Other Education Computer Literacy, Programme, Vedanta DAV scholarship Vikas Yojana Project Vedanta Vidyarthi Rural Sanitation Construction of Toilet Health Awareness camps, Implementation of Project enhancement Jana Jivika Yojana Project Vedanta Integrated Programme Programme-Village Programme Drinking water facilities & (VIJJY)- Subhalaxmi l'ailoring Centres in skills and enhancement Promoting Promoting promoting skills and skills and enhancement education promoting Promoting projects livelihood Promoting projects livelihood Promoting education Promoting education sanitation health care preventive livelihood villages villages villages School, 10 Local villages Periphera 54 Local Peripheral Debadilhi High 05 Local Jharsuguda Jharsuguda Periphera Periphera 02 Local Periphera 12 Local Local area or other Project or Programme Jharsuguda (Odisha) Jharsuguda (Odisha) Jharsuguda (Odisha) (Odisha) (Odisha) Jharsuguda (Odisha) Jharsuguda (Odisha) Jharsuguda projects or programs Jharsuguda harsuguda were undertaken Specify the state and district where Overview Company Amount outlay (budget) programs 27.60 30.00 56.00 18.00 46.00 or. 16.00 14.40 Management Review on projects or expenditure programs. projects or programs Amount spent on the Direct 14.46 36.38 20.93 13.71 10.09 10.69 2.98 Overheads 0.00 0.00 0.00 0.00 0.00 0.00 0.00 Statutory Reports Cumulative expenditure reporting upto the period 14.46 13.71 36.38 20.93 10.09 10.69Implementing Agency* Statements Direct or through Implementing Financial Implementing Implementing Implementing Amount spent: implementing agency Agency* Agency* Agency* (Lakhs) Direct Direct Direct



VEDANTA LIMITED RR Donnelley ProFile hkrdoc1 11.6.19 HKR aquim0ma 24-Jun-2015 08:50 EST 942837 EX99_1 87 11 FORM 6-K

HTM ESS OC Page 2 of 2 43 45 46 4 42 VEDL -Business VEDL -VEDL -VEDL -Business Aluminium VEDL -Business Aluminium VEDL -Aluminium Aluminium -VEDL -Lanjigarh Aluminium -Lanjigarh Aluminium -Lanjigarh Aluminium -Centre Sports & cultural Activities through Mid Day Meal Science (KISS) Kalinga Institute of Social through Supporting Programme Village Computer literacy through Khushi Child Care Eradicating malnutrition Conservation Activity Environmental Plantation/ Social Forestry Veggie-Kart Promoting education Promoting education program sustainability sustainability environmental environmental activities cultural sports and Promoting Promoting projects Education Promoting Education Education K.Singpur Block (Odisha) Jharsuguda villages Bissamcuttack, Muniguda, Muniguda Block (Odisha) Muniguda Block (Odisha) Jharsuguda Local Peripheral Jharsuguda Jharsuguda Bissamcuttack & Rayagada Lanjigarh, Lanjigarh Block Lanjigarh & (Odisha) Jharsuguda (Odisha) Rayagada Rayagada (Odisha) Jharsuguda (Odisha) Kalahandi & Kalahandi & Kalahandi (Odisha) 23.50 50.00 7.00 0.00 20 40 65 19 37.29 20.70 40.58 29.06 13.42 0.00 2.05 0.00 0.00 0.00 0.00 0.00 0.00 0.00 117.11 37.29 40.58 20.70 29.06 13.42 Implementing Agency* Implementing Agency* Implementing Agency* Implementing Agency* Implementing Agency* Agency* Direct Direct

942837 EX99 VEDANTA LIMITED RR Donnelley ProFile hkrdoc1 11.6.19 HKR capim0ma 24-Jun-2015 05:09 EST FORM 6-K SNG

S **6**.

| 2 | Second | Nedanta Limited (formerly known as Sesa Sterlite Ltd. / Sesa Goa Ltd.)
| 188 | Second | Nedanta Limited (formerly known as Sesa Sterlite Ltd. / Sesa Goa Ltd.)
| 188 | Second | Nedanta Limited (formerly known as Sesa Sterlite Ltd. / Sesa Goa Ltd.)
| 188 | Second | Nedanta Limited (formerly known as Sesa Sterlite Ltd. / Sesa Goa Ltd.)
| 188 | Second | Nedanta Limited (formerly known as Sesa Sterlite Ltd. / Sesa Goa Ltd.)
| 188 | Second | Nedanta Limited (formerly known as Sesa Sterlite Ltd. / Sesa Goa Ltd.)
| 188 | Second | Nedanta Limited (formerly known as Sesa Sterlite Ltd. / Sesa Goa Ltd.)
| 188 | Second | Nedanta Limited (formerly known as Sesa Sterlite Ltd. / Sesa Goa Ltd.)
| 188 | Second | Nedanta Limited (formerly known as Sesa Sterlite Ltd. / Sesa Goa Ltd.)
| 188 | Second | Nedanta Limited (formerly known as Sesa Sterlite Ltd. / Sesa Goa Ltd.)
| 188 | Second | Nedanta Limited (formerly known as Sesa Sterlite Ltd. / Sesa Goa Ltd.)
| 188 | Second | Nedanta Limited (formerly known as Sesa Sterlite Ltd. / Sesa Goa Ltd.)
| 188 | Second | Nedanta Limited (formerly known as Sesa Sterlite Ltd. / Sesa Goa Ltd.)
| 188 | Second | Nedanta Limited (formerly known as Sesa Sterlite Ltd. / Sesa Goa Ltd.)
| 188 | Second | Nedanta Limited (formerly known as Sesa Sterlite Ltd. / Sesa Goa Ltd.)
| 188 | Second | Nedanta Limited (formerly known as Sesa Sterlite Ltd. / Sesa Goa Ltd.)
| 188 | Second | Nedanta Limited (formerly known as Sesa Sterlite Ltd. / Sesa Goa Ltd.)
| 188 | Second | Nedanta Limited (formerly known as Sesa Sterlite Ltd. / Sesa Goa Ltd.)
| 188 | Second | Nedanta Limited (formerly known as Sesa Sterlite Ltd. / Sesa Goa Ltd.)
| 188 | Second | Nedanta Limited (formerly known as Sesa Sterlite Ltd. / Sesa Goa Ltd.)
| 188 | Second | Nedanta Limited (formerly known as Sesa Sterlite Ltd. / Sesa Goa Ltd.)
| 188 | Second | Nedanta Limited (formerly known as Sesa Sterlite Ltd. / Sesa Goa Ltd.)
| 188 | Second | Nedanta Limited (formerly known as Sesa Sterlite Ltd. / Sesa Goa Ltd.)
| 188 | Second | Nedanta

Annual Report 2014-15

The Company in line with responsible Business Stewardship has spent ₹25.50 Crore in the year 2014 - 15 for which the detailed business unit wise CSR spend has been given below in the required format: (Contd.) financial years or any part thereof, the company shall provide the reasons for not spending the amount in its Board report. Details of CSR spent during the financial year and in case the company has failed to spend the two per cent of the average net profit of the last three

54 VE Alu	53 VE Alu Lar	52 VE Alu Lar	51 VE Alu Lar	50 VE Alu Lar	49 VE Alu Lar	48 VE Alu Lar	47 VE Alu Lar		S. No. Busi
VEDL - Aluminium -	VEDL - Aluminium - Lanjigarh	VEDL - Aluminium - Lanjigarh	VEDL - Aluminium - Lanjigarh	VEDL - Aluminium - Lanjigarh	VEDL - Aluminium - Lanjigarh	VEDL - Aluminium - Lanjigarh	VEDL - Aluminium - Lanjigarh		Business Division
,	Education Scholarship	Support to schools	Providing Safe Drinking Water	conducting Health and awareness camps	Promote Preventive health through instituting Mobile Health Unit	Promoting Preventive health through Vedanta Hospital	Rural development project - Niyamgiri Vedanta Nagar		CSR policy or activity identified
	Education	Education	Health	Health	Health	Health	Rural Development		Sector in which the
Lanjigarh	Lanjigarh & Muniguda Block	Lanjigarh	Lanjigarh & Muniguda Block	Lanjigarh & Muniguda Block	Lanjigarh & Muniguda Block	Lanjigarh	Lanjigarh	Local area	Projec
	Kalahandi & Rayagada (Odisha)	Kalahandi (Odisha)	Kalahandi & Rayagada (Odisha)	Kalahandi & Rayagada (Odisha)	Kalahandi & Rayagada (Odisha)	Kalahandi (Odisha)	Kalahandi (Odisha)	Specify the state and district where projects or programs were undertaken	Project or Programme
	2	10	1.5	_	2	215	13		Amount outlay (budget) or programs wise
	2.48	5.79	0.01	0.47	0.20	178.05	22.10	Direct expenditure on projects or programs.	Amount spent on the projects or programs
	0.00	0.00	0.00	0.00	0.00	0.00	0.00	Overheads	t on the
	2.48	5.79	0.01	0.47	0.20	178.05	22.10		Cumulative expenditure upto the reporting period
	Direct	Direct	Direct	Implementing Agency*	Direct	Implementing Agency*	Direct		(Takhs) Amount spent: Direct or through implementing agency



24-Jun-2015 05:09 EST 942837 EX99 **VEDANTA LIMITED** RR Donnelley ProFile hkrdoc1 11.6.19 HKR capim0ma FORM 6-K SNG

HTM ESS 0C Page 2 of 2 62 61 60 58 57 56 59 VEDL -VEDL -VEDL -Aluminium -Aluminium -VEDL -VEDL -Aluminium -Aluminium -Aluminium -Lanjigarh Alumınıum -Lanjigarh Aluminium -Aluminium -Lanjigarh VEDL -Lanjigarh Lanjigarh VEDL -Lanjigarh Lanjigarh Lanjigarh Lanjigarh tanker in Kesinga & Promoting cultural Maa Santoshi Jankalyan Common CSR activities Common CSR activities Promotion SHG skill development platform Construction of tube well Water Supply through water Rural BPO Baseline Husbandry project Promoting Animal Agriculture practices promoting sustainable activities Hospital, Bankakundru Sustainable Livelihood Women Health activities Safe Drinking Empowerment Sustainable Promoting activities Common CSR Sustainable Common CSR Livelihood Livelihood Muniguda Block Muniguda Block Kesinga Muniguda Block Muniguda Rayagada Block (Odisha) Lanjigarh Lanjigarh Lanjigarh Lanjigarh Lanjigarh Langigarh (Odisha) Lanjigarh (Odisha) Rayagada Rayagada (Odisha) (Odisha) Rayagada (Odisha) Kalahand (Odisha) Kesinga (Odisha) (Odisha) Kalahandi Kalahandi & Kalahandi Kalahandi & Kalahand Kalahandi & 9.5 20 20 0 2 0 0 10 10.70 16.21 53.5 9.06 4.01 2.50 1.90 7.0 0.00 0.00 0.00 0.00 0.00 0.00 0.00 0.00 53.48 10.70 16.21 9.06 7.03 4.01 2.50 1.90 Implementing Agency* Implementing Agency* Implementing Agency* Implementing Agency* Direct Direct Direct Direct Direct

HTM ESS OC Page 1 of 2 We are Vedanta 24-Jun-2015 08:50 EST 942837 EX99 HKR aquim0ma SNG 2 63S. No. Business Division CSR policy or activity identified Lanjigarh Aluminium -VEDL -Lanjigarh Aluminium -VEDL been given below in the required format: (Contd.) financial years or any part thereof, the company shall provide the reasons for not spending the amount in its Board report Details of CSR spent during the financial year and in case the company has failed to spend the two per cent of the average net profit of the last three The Company in line with responsible Business Stewardship has spent ₹ 25.50 Crore in FY 2014 -15 for which the detailed business unit wise CSR spend has Mining area Promoting cultural Community Welfare in Common CSR Integrated Promoting program Development Sector in which the project is covered Muniguda, Bissamcutak Lanjigarh Local area or Project or Programme Langigarh (Odisha) Rayagada (Odisha) Kalahandi (Odisha) projects or programs and district where were undertaken Specify the state Overview Company programs Amount (budget) 0 0 Management on projects or expenditure Amount spent on the 57.8 Overheads 0.00 0.00 Statutory expenditure Cumulative reporting upto the period 57.83 13.24 Implementing Agency* Statements Amount spent: implementing Financial

Solution Pvt. Ltd, Bhubneshwar (41) ASTHA Marjual Assocaites, Jharsuguda (43) Nandhi Foundation, Hyderabad (44),(45,(46), (64) Vedanta Foundation, Mumbai Social Trust, Dhyaaggam Welfare Trust, Tuticorin (8 Matruchaya - Goa, Speech - Karnataka and Punaruthan - Jharkhand (9) Nandhi Foundation, Hyderabad (10), institution, New Delhi (36) Vedanta Foundation, Mumbai (38) Subhalaxmi Bahumukhi Mahila Sambaya Samiti ltd, Jharsuguda (39) E-Kutir Rural Management Bangalore (28) Seed, New Delhi (30) Ziquitsa Health Care Services, Mumbai (31) Orrissis, Jharsuguda (34) Anchalik Jan Kalyan Anusthan, Jharsuguda (35) DAV (17) Vedanta Foundation, Mumbai (15) Centre for Development, Planning and Research, Pune(16) Sesa Community Development Foundation, Goa (20) Myrada -Foundation, Bolangir (61) Maa Santoshi Jankalyan Trust; Haridwar (48), (50) Nirmal Kruti Bikas Trust, Bhubneshwar (54) Sadhana Rural Trust, Muniguda (56) XISS, Ranchi & Shakti Foundation, Rayagada (58) MahaShakti Implementing agency in case (1) Nandhi Foundation, Hyderabad (3) IL&FS, New Delhi (4) Able Foundation, Bell education & Women Welfare Society, Thulasi

RR Donnelley ProFile

hkrdoc1 11.6.19

66

VEDL

Salary

Lanjigarh

Total

65

CSR support initiative

initiative

Langigarh

0

3.67

0.00

3.67

Implementing

Direct

3671 120

2428.66

121.00 121.00

2549.66

121.00

Direct

Aluminium – VEDL -


India, as your company has not made any average profit over last 3 years, yet your company has spent ₹25.50 Crore in FY 2014 – 15 in line with its sustainability While there is no obligation for your company to spend money on CSR, under the CSR rule, 2014 formulated by the Ministry of Corporate Affairs, Government of A responsibility statement of the CSR Committee that the implementation and monitoring of CSR Policy, is in compliance with CSR objectives and

Policy of the company.

VEDANTA LIMITED

FORM 6-K

The CSR Committee of the Company hereby confirms that the implementation and monitoring of CSR Policy, is in compliance with CSR objectives and Policy



VEDANTA LIMITED FORM 6-K 24-Jun-2015 08:50 EST RR Donnelley ProFile hkrdoc1 11.6.19 HKR aquim0ma SNG

87

Non-Executive and Independent Director (Chairman of CSR Committee)
DIN: 00015833 Sd/-Naresh Chandra



 VEDANTA LIMITED
 RR Donnelley ProFile
 hkrdoc1 11.6.19
 HKR pf_rend
 24-Jun-2015 04:54 EST
 942837 EX99_1 90
 12'

 FORM 6-K
 SNG
 HTM ESS
 00

Page 1 of 1

Vedanta Limited (formerly known as Sesa Sterlite Ltd. / Sesa Goa Ltd.)

Annual Report 2014-15

Annexure B

Disclosure in Board's report as per provisions of Section 197 of the Companies Act, 2013 read with Rule 5(1) of the Companies (Appointment and Remuneration of Managerial Personnel) Rules, 2014

Sr. No.	Requirement	Disclosure		
1	Ratio of the remuneration of each director to the median	Name of the Director	Category	Ratio
	remuneration of the employees of the company for the	Navin Agarwal	Chairman	292.77 X
	financial year	Din Dayal Jalan	Whole-time Director and Chief Financial Officer	100 X
		Tarun Jain	Whole-time Director	212.63 X
		Thomas Albanese	Whole-time Director and Chief Executive Officer	110.90 X
2	Percentage increase in remuneration of each director,	Name	Category	Increment Percentage
	Chief Financial Officer, Chief Executive Officer,	Navin Agarwal	Chairman	9%
	Company Secretary or Manager, if any, in the financial year	Din Dayal Jalan	Whole-time Director and Chief Financial Officer	17.7%
		Tarun Jain	Whole-time Director	15%
		Tom Albanese	Whole-time Director and Chief Executive Officer	NA*
		Rajiv Choubey	Company Secretary	11%
		and Chief Executive Of	was appointed as Whole-ti fficer of the Company effe overed under the appraisal	ctive April 1,
3	Percentage increase in the median remuneration of employees in the financial year	The median remuneration increased by 11.20%	of the employees in the fi	nancial year was
4	Number of permanent employees on the rolls of company	There were 7,299 employ Sesa Sterlite Limited/Sesa	ees of Vedanta Limited (for a Goa Limited) as on Marc	
5	Explanation on the relationship between average increase in remuneration and company performance	The prevalent market tren arriving at increment and projected by Aon Hewitt	the average salary increase	

• Financial Performance:

The Group has put in strong performance driven by a diversified portfolio of world-class, low cost and long-life scalable assets in the current challenging environment and has also undertaken significant increase in reserves.

• Strategic:

With an aim to improve on diversity and inclusion, we have made progressive steps through induction of women professional in Vedanta board and at leadership positions in functions like Corporate Communications, CSR, Treasury, Business CEOs, HR etc.

· Sustainability:

We continue to maintain our good track record in managing health and environment performance. There were no significant environmental incidents during the year and no significant health related observations in the same period. While the leading indicators such as Lost Time Injuries Frequency Rate per million man-hours worked have shown an improving trend, we remain concerned about high impact low probability incidents.

6 Comparison of the remuneration of the Key Managerial Personnel (KMPs) against the performance of the company

For the FY 2014-15, KMPs were paid approximately 1.98% of the net profit for the year



VEDANTA LIMITEDRR Donnelley ProFilehkrdoc1 11.6.19HKR aquim0ma24-Jun-2015 08:50 EST942837 EX99_1 9133FORM 6-KSNGrupee10HTM ESS0

Page 1 of 2

We are Vedanta

Company Overview Management Review Statutory Reports Financial Statements

7 Requirement
Variations in the market capitalisation of the company, price earnings ratio as at the closing date of the current financial year and previous financial year and percentage increase over decrease in the market

and percentage increase over decrease in the market quotations of the shares of the company in comparison to the rate at which the company came out with the last public offer in case of listed companies

Disclosure

March 31, 2015 March 31, 2014 **Particulars** Market Capitalisation (₹ Crore) (as per BSE) 56,165.76 55,721.43 Market Capitalisation (₹ Crore) (as per NSE) 56,180.58 55,899.31 Price Earnings Ratio (as per BSE) 29.15 51.21 Price Earnings Ratio (as per 29.15 NSE) 51.38

The Company (erstwhile Sesa Goa Limited) came with an Initial Price Offer (IPO) in 1981. The IPO of Equity Shares of ₹ 10/- was issued at ₹12.50. The face value of the Equity shares of the Company as on March 31, 2015 is ₹ 1. In absolute percentage terms, the growth in share price of the Company in last 33 years is 16464% (164 times). The Company has given a Compounded Annual Growth Rate (CAGR) of 16.75%. This excludes the dividend accrued and benefit on account of other corporate actions. During the year 2013, under a Scheme of Amalgamation and Arrangement (Scheme) erstwhile Sterlite Industries (India) Limited [SIIL], Sterlite Energy Limited [SEL], Vedanta Aluminium Limited [VAL] and The Madras Aluminium Company Limited [MALCO] merged as per the Scheme with the Company and hence the above return includes the impact of the Scheme.

8 Average percentile increase already made in the salaries of employees other than the managerial personnel in the last financial year and its comparison with the percentile increase in the managerial remuneration and justification thereof and point out if there are any exceptional circumstances for increase in the managerial remuneration

Comparison of the each remuneration of the Key Managerial Personnel against the performance of the Company

9

Average increment for Managerial Personnel (M4 and Above): 11.50%

Average Increment for non Managerial Personnel (M5 and Below): 10.08%

No exceptional increase given for any managerial personnel.

Name	Category	% to performance of the Company
Navin Agarwal	Chairman	0.79%
D. D. Jalan	Whole-time Director and Chief Financial	
	Officer	0.27%
Tarun Jain	Whole-time Director	0.56%
Tom Albanese	Whole-time Director and Chief Executive	
	Officer	0.28%
Rajiv Choubey	Company Secretary	0.04%

10 Key parameters for any variable component of remuneration availed by the Directors

Financial Performance

EBITDA

Free Cash Flow

Personal Objectives

Sustainability scorecard

Serious injury avoidance strategic initiatives

Risk Management



VEDANTA LIMITED RR Donnelley ProFile HKR aquim0ma 24-Jun-2015 08:50 EST hkrdoc1 11.6.19

SNG

HTM ESS

Individual Performance

Ratio of the remuneration of the highest paid director 11 to that of the employees who are not directors but receive remuneration in excess of the highest paid director during the year

Nil

12 Affirmation that the remuneration is as per the remuneration policy of the company

FORM 6-K

Yes

Disclosure pursuant to Section 197 (14) of the 13 Companies Act, 2013: Any director who is in receipt of any commission from the company and who is a managing or whole-time director of the company shall not be disqualified from receiving any remuneration or commission from any holding company or subsidiary company of such company subject to its disclosure by the company in the Board's report

As per contractual term of Mr. Navin Agarwal, Chairman and Whole-time Director and Mr. Thomas Albanese, Chief Executive Officer and Whole-time Director received remuneration from Vedanta Resources Plc, UK, the Holding Company amounting to ₹83.77 Lakhs and ₹794.83 Lakhs respectively for the financial year ending March 31, 2015. Mr. Navin Agarwal also received commission from Hindustan Zinc Limited, subsidiary of the Company amounting to ₹7.5 Lakhs for the financial year ending March 31, 2015.



VEDANTA LIMITEDRR Donnelley ProFilehkrdoc1 11.6.19HKR capim0ma24-Jun-2015 05:24 EST942837 EX99_1 929FORM 6-KSNGHTM ESS0

Page 1 of 1

Vedanta Limited (formerly known as Sesa Sterlite Ltd. / Sesa Goa Ltd.)

Annual Report 2014-15

Annexure C

Form No. MGT-9

Extract Of Annual Return

as on the financial year ended on March 31, 2015 [Pursuant to section 92(3) of the Companies Act, 2013 and rule 12(1) of the Companies (Management and Administration) Rules, 2014]

I. Registration and other details:

i) CIN : L13209GA1965PLC000044

ii) Registration Date : June 25, 1965

iii) Name of the Company : VEDANTA LIMITED

iv) Category / Sub-Category of the Company : PUBLIC LISTED COMPANY

Address of the Registered office and contact details : Sesa Ghor, 20 Edc Complex, Patto, Panaji

(GOA) - 403 001 EMAIL ID:

comp.sect@vedanta.co.in 0832 2460600

vi) Whether listed company : YES

vii) Name, Address and Contact details of Registrar and Transfer Agent, if

Karvy Computershare Pvt. Ltd

Karvy Selenium Tower No.b, Plot No. 31-32, Gachibowli, Financial

District

Nanakramguda, Serilingampally Hyderabad: 500 032, India

II. Principal business activities of the company

All the business activities contributing 10 % or more of the total turnover of the company shall be stated:-

S. No.	Name and Description of main products / services	NIC Code of the Product/service	% to total turnover of the company
1	Aluminum & Aluminum products	24202	25.03%
2	Copper & copper products	24201	50.3%

III. Particulars of Holding, Subsidiary and associate Companies

			Holding/ Subsidiary/		Applicable
S. No.	Name and Address of The Company	CIN/GLN	Associate	% of Shares Held	Section
Holdin	ng Company				·
1	Twin Star Holdings Limited*	_	Holding Company	46.53%	2 (46)
2	Finsider International Company Limited	_	Holding Company	13.54%	2 (46)
3	Westglobe Limited		Holding Company	1.50%	2 (46)
4	Welter Trading Limited	_	Holding Company	1.29%	2 (46)

Note:

(1) All the above entities are subsidiaries of Volcan Investments Limited, the ultimate holding company

* Represented by 24,823,177 American Depository Shares (ADS)



VEDANTA LIMITEDRR Donnelley ProFilehkrdoc1 11.6.19HKR aquim0ma24-Jun-2015 08:50 EST942837 EX99_1 939*FORM 6-KSNGHTM ESS0C

Page 1 of 1

We are VedantaCompany OverviewManagement OverviewStatutory ReportsFinancial Reports

III. Particulars of Holding, Subsidiary and associate Companies (Contd.)

S. No.	Name and Address of The Company	CIN/GLN	Holding/Subsidiary/ Associate	% of Shares Held	Applicable Section
Subsid	iaries				
1	Hindustan Zinc Limited (HZL)	L27204RJ1966PLC001208	Subsidiaries	64.92%	2(87)
2	Bharat Aluminium Company Limited (BALCO)	U74899DL1965PLC004518	Subsidiaries	51%	2(87)
3	MALCO Energy Limited (Earlier Vedanta Aluminium Limited)	U31300TN2001PLC069645	Subsidiaries	100%	2(87)
4	Copper Mines of Tasmania Pty Limited (CMT)	_	Subsidiaries	100%	2(87)
5	Thalanga copper mines Pty Limited (TCM)	_	Subsidiaries	100%	2(87)
6	Monte Cello B.V. (MOBV)	_	Subsidiaries	100%	2(87)
7	Talwandi Sabo Power Limited (TSPL)	U40101PB2007SGC031035	Subsidiaries	100%	2(87)
8	Sesa Resources Limited	U13209GA1965PLC000030	Subsidiaries	100%	2(87)
9	Sesa Mining Corporation Limited	U13209GA1969PLC000091	Subsidiaries	100%	2(87)
10	Bloom Fountain Limited	_	Subsidiaries	100%	2(87)
11	Twin Star Energy Holdings Limited	_	Subsidiaries	100%	2(87)
12	Twin Star Mauritius Holdings Limited ('TMHL')	_	Subsidiaries	100%	2(87)
13	Western Clusters Limited	<u> </u>	Subsidiaries	100%	2(87)
14	Sterlite (USA) Inc.	-	Subsidiaries	100%	2(87)
15	Fujairah Gold FZC	<u> </u>	Subsidiaries	100%	2(87)
16	THL Zinc Ventures Ltd.	-	Subsidiaries	100%	2(87)
17	THL Zinc Ltd.	_	Subsidiaries	100%	2(87)
18	THL Zinc Holding B.V.	_	Subsidiaries	100%	2(87)
19	THL Zinc Namibia Holdings (Proprietary) Limited	_	Subsidiaries	100%	2(87)
20	Skorpion Zinc (Proprietary) Limited	_	Subsidiaries	100%	2(87)
21	Skorpion Mining Company (Proprietary) Limited	_	Subsidiaries	100%	2(87)
22	Namzine (Proprietary) Limited	<u> </u>	Subsidiaries	100%	2(87)



VEDANTA LIMITEDRR Donnelley ProFilehkrdoc1 11.6.19HKR pf_rend24-Jun-2015 04:54 EST942837 EX99_1 948FORM 6-KSNGHTM ESS00

Page 1 of 1

Vedanta Limited (formerly known as Sesa Sterlite Ltd. / Sesa Goa Ltd.)

Annual Report 2014-15

Annexure C

III. Particulars of Holding, Subsidiary and associate Companies (Contd.)

S. No.	Name and Address of The Company	CIN/GLN	Holding/ Subsidiary/ Associate	% of Shares Held	Applicable Section
23	Amica Guesthouse				
	(Proprietary) Limited	<u> </u>	Subsidiaries	100%	2(87)
24	Rosh Pinah Health Care				
	(Proprietary) Limited	_	Subsidiaries	69%	2(87)
25	Black Mountain Mining				
	(Proprietary) Limited	<u> </u>	Subsidiaries	74%	2(87)
26	Vedanta Lisheen Holdings Limited (earlier Vedanta Lisheen Finance Limited)	_	Subsidiaries	100%	2(87)
27	Vedanta Lisheen Mining Limited	_	Subsidiaries	100%	2(87)
28	Killoran Lisheen Mining Limited	_	Subsidiaries	100%	2(87)
29	Killoran Lisheen Finance		~		- (-
	Limited		Subsidiaries	100%	2(87)
30	Lisheen Milling Limited	_	Subsidiaries	100%	2(87)
31	Vedanta Exploration Ireland		~		
	Limited		Subsidiaries	100%	2(87)
32	Sterlite Ports Limited	U40109TN2010PLC084216	Subsidiaries	100%	2(87)
33	Maritime Ventures Private		a	1000/	• (0=)
2.4	Limited	U61200TN2013PTC091762	Subsidiaries	100%	2(87)
34	Sterlite Infraventures Limited	U28113TN2010PLC083718	Subsidiaries	100%	2(87)
35	Pecvest 17 Proprietary Limited	_	Subsidiaries	100%	2(87)
36	Vizag General Cargo Berth Private Limited	U35100TN2010PTC075408	Subsidiaries	99.99%	2(87)
37	Paradip Multi Cargo Berth				
	Private Limited	U35100TN2011PTC079116	Subsidiaries	74%	2(87)
38	Lakomasko BV	-	Subsidiaries	100%	2(87)
39	Cairn India Limited	L11101MH2006PLC163934	Subsidiaries	59.88%	2(87)
40	Cairn India Holdings Limited	_	Subsidiaries	59.88%	2(87)
41	Cairn Energy Holdings Limited	_	Subsidiaries	59.88%	2(87)
42	Cairn Energy Hydrocarbons Ltd.	_	Subsidiaries	59.88%	2(87)
43	Cairn Exploration (No. 7) Limited	_	Subsidiaries	59.88%	2(87)
44	Cairn Exploration (No. 6) Limited	<u> </u>	Subsidiaries	59.88%	2(87)
45	Cairn Exploration (No. 2) Limited	_	Subsidiaries	59.88%	2(87)
46	Cairn Energy Gujarat Block 1 Limited	_	Subsidiaries	59.88%	2(87)



VEDANTA LIMITED RR Donnelley ProFile 24-Jun-2015 08:50 EST hkrdoc1 11.6.19 HKR aquim0ma 942837 EX99_1 95 FORM 6-K HTM ESS 00 Page 1 of 1 00 SNG

Company Overview Management Review Statutory Reports Financial We are Vedanta Statements

III. Particulars of Holding, Subsidiary and associate Companies (Contd.)

S. No.	Name and Address of The Company	CIN/GLN	Holding/ Subsidiary/ Associate	% of Shares Held	Applicable Section
47	Cairn Energy Discovery Limited	_	Subsidiaries	59.88%	2(87)
48	Cairn Energy Australia Pty Limited	_	Subsidiaries	59.88%	2(87)
49	Cairn Energy India Pty Limited	_	Subsidiaries	59.88%	2(87)
50	CIG Mauritius Holdings Private Limited	_	Subsidiaries	59.88%	2(87)
51	CIG Mauritius Private Limited	_	Subsidiaries	59.88%	2(87)
52	Cairn Lanka (Pvt.) Ltd.		Subsidiaries	59.88%	2(87)
53	Cairn South Africa Proprietary Limited	-	Subsidiaries	59.88%	2(87)
Assoc	iate				
1	RoshSkor Township (Pty) Ltd.	_	Associate	50%	2(6)
2	Gaurav Overseas Private Limited	U45200MH1989PTC052534	Associate	50%	2(6)
3	Raykal Aluminium Company Private Limited	U13203OR1999PTC005673	Associate	24.5%	2(6)



1@apyckv9!&gr 942837 <u>EX99</u> **VEDANTA LIMITED** RR Donnelley ProFile hkrdoc1 24-Jun-2015 04:54 EST 10* HKR of rend FORM 6-K

Vedanta Limited (formerly known as Sesa Sterlite Ltd. / Sesa Goa Ltd.)

Sesa Goa Ltd.)

He per Annexure C

Annual Report 2014-15

% Change During the Year

0.00

0.00 0.00 0.00 0.00

MIT	ΓΕΙ	<u> </u>					RR	Dor	nne	ley	ProF	ile	11	rdoc1 .6.19	1				of_re	end			24	Jun-2	201	5 04	:54	ES'	<u> </u>			94	2837	/
																	SN	NG.																_
(h)	(8)	Ð	e	(d)		<u></u>	<u>Б</u>	(a)	<u>(1)</u>	B)			(e)	(d)	<u>(c)</u>	<u>(</u>		(a)	(2)		(e)	(d)	(c)	3)	(a)		A	Œ	Category Code)	i)	IV. S	
Qualified Foreign Investor	Foreign Venture Capital Investors	Foreign Institutional Investors	Insurance Companies	Venture Capital Funds	Government(s)	Central Government / State	Financial Institutions /Banks	Mutual Funds /UTI	Institutions	Public Shareholding	Total $A=A(1)+A(2)$	Sub-Total A(2):	Others	Qualified Foreign Investor	Institutions	Bodies Corporate	Individuals)	Individuals (NRIs/Foreign	Foreign	Sub-Total A(1):	Others	Financial Institutions /Banks	Bodies Corporate	Government(s)	Central Government/State	Individual /HUF	Indian	Promoter and Promoter Group	(II)	Category of Shareholder		Category-wise Share Holding	Share Holding Pattern (Equity Share Capital Breakup as percentage of total Equity)	
100	0	532780006	30786700	0	0		116037327	73878428			1629343945	1628741709	0	0	0	1628741709	0			602236	0	0	121740	0		480496			(III)	Demat	No. of Sha		Capital Breaku _l	
0	0	14584	104000	0	1680		47620	11280			0	0	0	0	0	0	0			0	0	0	0	0		0			(IV)	Physical	res Held at ti		p as percei	
100	0	532794590	30890700	0	1680		116084947	73889708			1629343945	1628741709	0	0	0	1628741709	0			602236	0	0	121740	0		480496			(V)	Total	No. of Shares Held at the Beginning of the year 31/03/2014		ntage of total E	
0.00	0.00	17.97	1.04	0.00	0.00		3.92	2.49			54.96	54.94	0.00	0.00	0.00	54.94	0.00			0.02	0.00	0.00	0.00	0.00		0.02			(VI)	% of Total Shares	year		quity)	
0	0	514265707	28507503	0	0		98651691	40574561			1764732660	1764165424	0	0	0	1764165424	0			567236	0	0	121740	0		445496			(VII)	Demat	No. of S			
0	0	14584	104000	0	1680		47620	9280			0	0	0	0	0	0	0			0	0	0	0	0		0			(VIII)	Physical	hares Held a 31/03			
0	0	514280291	28611503	0	1680		98699311	40583841			1764732660	1764165424	0	0	0	1764165424	0			567236	0	0	121740	0		445496			(IX)	Total	No. of Shares Held at the end of the Year 31/03/2015			
0.00	0.00	17.35	0.97	0.00	0.00		3.33	1.37			59.53	59.51	0.00	0.00	0.00	59.51	0.00			0.02	0.00	0.00	0.00	0.00		0.02			(X)	% of Total Shares	ar			

0.00 0.00 (0.07) (0.62) 0.00

(1.12) (0.59)

0.00 4.57 0.00 0.00 0.00 4.57 4.57



VEDANTA LIMITED FORM 6-K 24-Jun-2015 08:50 EST RR Donnelley ProFile hkrdoc1 11.6.19 HKR aquim0ma

																				IIII								apycN8				
ED			R	R D	onne	elley	Pro	File	h 1	krdod 1.6.19	1			KR :	aqu	imC)ma		24-J	ın-2015	08:	50 E	ST			rupe		4283	37	EX99	_1 97 TM ESS	14* 0C
													J	NU																	age 1 o	of 1
	2)	Ξ			3				(d)								<u>િ</u>				<u></u>	(a)	(2)		Ξ	Category Code				IV.	We:	
																										ory		IJ	,	\mathbf{S}	are	
Grand Total (A+B+C):	Public	Promoter and Promoter Group*	Depository Receipts have been issued	against which	Shares held by custodians,	Total (A+B):	Total $B=B(1)+B(2)$:	Sub-Total B(2):	Qualified Foreign Investor	Trusts	Non Resident Indians	Foreign Nationals	Foreign Bodies-Dr	Foreign Bodies	Directors	Clearing Members	Others	of₹1 lakh	(ii) Individuals holding nominal share capital in excess	(i) Individuals holding nominal share capital upto ₹ 1 lakh	Individuals	Bodies Corporate	Non-Institutions	Sub-Total B(1):	Others	Car		Cat)	Share Holding Pattern (Equity Share Capital Breakup as percentage of total Equity)	We are Vedanta	
Tota		er and	ory k	Whi	held	\+B)	= B(1	tal B	d Fo		siden	Nati	Bod	Bod	S.	Me		kh	vidu: shai	idua pital	ıals	Corp	stitu	tal B		Category of Shareholder		Category-wise Share Holding (Contd.)		ding		
I (A-		1 Pro	(ecei	'n	by c	••)+ B	(2)	reigr		t Inc	onal	ies-I	ies		mbe			e caj	ls ho uptc		orate	tions	Ξ		v of S		y-wi		Pati		
±B±€		mot	pts h		usto		2):		ı İnv		lians	S	ĭ			S			oldin pital	lding ₹1		.,	•			hareh		se S	2	ern		
 G		er G	ave		diar				esto										E G	g noi lakh						ıoldeı		ıare		(Eq		
		roup	beei	•	ıs,				_										xces	mina						•		Hol	1	uity		
الما		*	ב			ادما	احدا		l										S					ı			ı	ding	•	Shaı		
2898890209	149	99				2649779729	1020435784	266		2	4		6			5		20		136		91		753		De		(C)	ì	re C		
8902	149817772	99292708				7797	4357	266953223		2836324	4412624	52	6073297	7.7	2(5433155		20284725		136071567		91826270		753482561		Demat	- Z	intd.		apit		
9	172	708				729	784	23	0	324	524	5467	97	7794	2000	155		725		567		270		61	0		of S	٠	•	al Bı		
65						65	65	65		42										21		_				P	No. of Shares Held at the Beginning of the year 31/03/2014			eak		
65784278						65784278	65784278	65605114		42610540	218422									21446441		1329711		179164		Physical	Held			g dn		
278	0	ı				278	278	[14	0	40	122	0	0	0	0	0		0		41		711		<u>[</u> 2	0	al	d at the Beg 31/03/2014			s pe		
29						27	10	ယ	Ì											_				7			e Beg 2014			rcen		
646	498	992				155	862	325		454.	46.		60			54		202		575		931:		536		Total	innin			tage		
2964674487	149817772	99292708				2715564007	1086220062	332558337		45446864	4631046	5467	6073297	7794	2000	5433155		20284725		157518008		93155981		753661725		al	g of t			of t		
 3	12	∞ ∞				13	2	7	0	4	6	7	Ž	4	ŏ	Ċ,		Ċ		∞̃		==		ĊĬ	0		he ye			otal		
10						9	دى	1																2		% of Total Shares	ar			Equ		
100.00	5.05	3.35				91.60	36.64	11.22	0.00	1.53	0.16	0.00	0.20	0.00	0.00	0.18		0.68		5.31		3.14		25.42	0.00	Total ires				ity)	Ονε	Cor
							. — I								_												I				Overview	Company
2900222774	122	99				2678890986	914	232		4	4		2					17		125		76		681		De					W	₹
2227	122039080	99292708				8909	914158326	232158864		4082513	4113090	5400	2957757	77		975006		17665216		125605529		76746559		681999462		Demat						
74	80	80				86	26	64	0	13	90	8	57	7794	0	06		16		29		59		62	0		No. of Shares Held at the end of the Year 31/03/2015]	Ma
64.						64	64.	64:		42										20		<u></u>				PI	Shar				Review	Management
64471465						64471465	64471465	64294301		42611296	209302									20144742		1328961		177164		Physical	es He				ew	mer
65	0	ı				65	65	01	0	96	0 2	0	0	0	0	0		0		42		61		2	0	<u>-</u>	Held at the 31/03/2015					=
29	1					27	9	2												_				6			the e 2015					
2964694239	122039080	99292708				2743362451	978629791	296453165		4669	43		29			9		176		145750271		78075520		682176626		Total	nd of				Re	Sta
9423	3908	9270				6245	2979	5316		46693809	4322392	5400	2957757	7794		975006		17665216		5027		7552		7662		al	the				Reports	Statutory
■	Ö	∞ ∞				1	1	<u>Ori</u>	0	9	õ	ŏ	7	4	0	5		6		1		Ö		6	0		-				ts	Ŋ
=						2	دين	1																2		% of Sha						
100.00	4.12	3.35				92.53	33.01	10.00	0.00	1.57	0.15	0.00	0.10	0.00	0.00	0.03		0.60		4.92		2.63		23.01	0.00	% of Total Shares					7.0	
") "	, . 	<u>ر</u>				, 			. -	7	J 1	_	_	_	_	<u></u>		_		, ,					_		-				Statements	Fina
	$\overline{\mathbf{c}}$						\odot	(1			$\overline{}$		$\widehat{}$			$\widehat{}$		$\overline{}$		$\widehat{\underline{}}$		\overline{c}		2)	(During the Year	% Change				men	Financial
	(0.93)	ı				0.93	(3.63)	(1.22)	0.00	0.04	(0.01)	0.00	(0.10)	0.00	0.00	(0.15)		(0.08)		(0.39)		(0.51)		(2.41)	0.00	g the	ınge				ts	_
											-		-																	ı	1	

Twinstar Holdings limited (Foreign Promoter holds 24823177 American Depository Shares (ADS) representing 9,92,92,708 equity shares. One (1) ADS represents Four (4) equity shares.



 VEDANTA LIMITED
 RR Donnelley ProFile
 hkrdoc1 11.8.19
 HKR pf_rend
 24-Jun-2015 03:31 EST
 942837 EX99_1 98
 7*

 FORM 6-K
 SNG
 HTM ESS
 OC

Page 1 of 1

Vedanta Limited (formerly known as Sesa Sterlite Ltd. / Sesa Goa Ltd.)

Annual Report 2014-15

Annexure C

IV. Share Holding Pattern (Equity Share Capital Breakup as percentage of total Equity)

(ii) Shareholding of Promoters

			ng at the beginner (01/04/20)			lding at the 6 ar (31/03/20)		Change in Shareholding during the year	
Sl. No.	Shareholder's Name	No. of Shares	% of total Shares of the Company	% of Shares pledged / encumbered to total shares	No. of Shares	% of total Shares of the Company	% of Shares pledged / encumbered to total shares	No. of shares	%
1	Twin Star Holdings Limited *	1144661034	38.61	0	1280084749	43.18	0	135423715	4.57
2	Finsider International Company								
	Limited	401496480	13.54	0	401496480	13.54	0	0	0.00
3	Westglobe Limited	44343139	1.50	0	44343139	1.50	0	0	0.00
4	Welter Trading Limited	38241056	1.29	0	38241056	1.29	0	0	0.00
5	Ankit Agarwal	195200	0.01	0	195200	0.01	0	0	0.00
6	Pratik Agarwal	179600	0.01	0	144600	0.00	0	(35000)	0.00
7	Agarwal Galvanising P Ltd	121740	0.00	0	121740	0.00	0	0	0.00
8	Suman Didwania	87696	0.00	0	87696	0.00	0	0	0.00
9	Sakshi Mody	18000	0.00	0	18000	0.00	0	0	0.00
	Total	1629343945	54.96	0.00	1764732660	59.52	0.00	135388715	4.57

^{*} Twinstar Holdings Limited (Foreign Promoter) holds ADS representing 99292708 equity share. One (1) American Depository Shares represents Hour (4) equity shares.

(iii) Change in Promoters' Shareholding (please specify, if there is no change)

		Shareholdin beginning of (01/04/20	the year 114)	Transaction details			Cumulative l during the 2014 - 20	Reason	
Sl. No	Shareholder's Name	No. of shares	% of total Shares of the Company	Sale	Purchase	Date	No. of shares	% of total Shares of the Company	
1	Twinstar Holdings Limited	1144661034	38.61						
	J			0	10096118	23/05/2014	1154757152	38.95	Transfer
				0	22652539	30/05/2014	1177409691	39.71	Transfer
				0	15332992	06/06/2014	1192742683	40.23	Transfer
				0	7720339	20/06/2014	1200463022	40.49	Transfer
				0	6540718	30/06/2014	1207003740	40.71	Transfer
				0	536760	07/04/2014	1207540500	40.73	Transfer
				0	7649383	07/11/2014	1215189883	40.99	Transfer
				0	20536336	18/07/2014	1235726219	41.68	Transfer
				0	2593068	08/08/2014	1238319287	41.77	Transfer
				0	790877	09/12/2014	1239110164	41.80	Transfer
				0	10015292	19/09/2014	1249125456	42.13	Transfer
				0	20302133	30/09/2014	1269427589	42.82	Transfer
				0	461000	10/03/2014	1269888589	42.83	Transfer
				0	5289618	10/10/2014	1275178207	43.01	Transfer
				0	4906542	17/10/2014	1280084749	43.18	Transfer
				0	0	31/03/2015	1280084749	43.18	
2	Pratik Agarwal	179600	0.01	0	0	31/03/2014			
				15000	0	23/05/2014	164600	0.01	Transfer
				20000	0	06/06/2014	144600	0.00	Transfer
				0	0	31/03/2015	144600	0.00	

Other than the promoters mentioned above, there is no other change in any other Promoter Shareholding



VEDANTA LIMITED HKR aquim0ma RR Donnelley ProFile hkrdoc1 11.6.19 24-Jun-2015 08:50 EST 942837 EX99_1 99 FORM 6-K SNG HTM ESS 00

Page 1 of 1

Company Management Statutory Financial We are Vedanta Overview Review Reports Statements

Shareholding Pattern of top ten Shareholders (other than Directors, Promoters and Holders of GDRs and ADRs):

	_	Shareholding at the begin the year (01/04/201		0	(31/0 the year (31/0			Change i Shareholdi	
Sl. No.	Shareholder's Name	No. of shares	%	% of shares pledged / encumbered	No. of shares	%	% of shares pledged / encumbered	No. of shares	%
1	FRANKLIN TEMPLETON								
	INVESTMENT FUNDS	69906539	2.36	0	69906539	2.36	0	0	0.00
2	LIFE INSURANCE								
	CORPORATION OF INDIA	47272186	1.59	0	52386117	1.77	0	5113931	0.17
3	BHADRAM JANHIT SHALIKA	42608460	1.44	0	42608460	1.44	0	0	0.00
4	VANGUARD EMERGING MARKETS STOCK INDEX								
	FUND, ASERIE	23417537	0.79	0	24628653	0.83	0	1211116	0.04
5	STICHTING PENSIOENFONDS ABP	24315396	0.82	0	23112976	0.78	0	(1202420)	(0.04)
6	HSBC GLOBAL INVESTMENT FUNDS A/C HSBC GIF MAURITIUS	15613029	0.53	0	8162462	0.28	0	(7450567)	(0.25)
7	LIC OF INDIA MARKET PLUS 1	13013029	0.55	U	0102402	0.20	U	(7430307)	(0.23)
,	GROWTH FUND	16624989	0.56	0	8036152	0.27	0	(8588837)	(0.29)
8	MACQUARIE BANK LIMITED	25048286	0.84	0	0	0.00	0	(25048286)	(0.84)
9	TEMPLETON EMERGING MARKETS INVESTMENT							`	
	TRUST PLC	20990989	0.71	0	0	0.00	0	(20990989)	(0.71)
10	MORGAN STANLEY ASIA (SINGAPORE) PTE.	18191645	0.61	0	0	0.00	0	(18191645)	(0.61)

Change in top ten Shareholders Shareholding (please specify, if there is no change)

		Shareholo	ling		Transaction	details	Cumulative during th 2014 -	ie year	Reason
Sl. No.	Name of the Shareholder	No. of shares at the beginning of the year (01/04/2014)	% of total Shares of the Company	Sale	Purchase	Date	No. of shares	% of total Shares of the Company	
1	FRANKLIN TEMPLETON								
	INVESTMENT FUNDS	69906539	2.36	—	_	_	69906539	2.36	None
2	LIFE INSURANCE	47272186	1.59	_					
	CORPORATION OF INDIA				1054877	18/07/2014	48327063	1.63	Transfer
					1414732	08/01/2014	49741795	1.68	Transfer
					2644322	08/08/2014	52386117	1.77	Transfer
3	BHADRAM JANHIT SHALIKA	42608460	1.44	_	_	_	42608460	1.44	None
4	VANGUARD EMERGING	23417537	0.79					_	
	MARKETS STOCK INDEX FUND,			0	100880	04/04/2014	23518417	0.79	Transfer
	ASERIE			0	123578	04/11/2014	23641995	0.80	Transfer
				0	17654	18/04/2014	23659649	0.80	Transfer
				0	45396	23/05/2014	23705045	0.80	Transfer



 VEDANTA LIMITED
 RR Donnelley ProFile
 11.6.19
 HKR pf_rend
 24-Jun-2015 03:31 EST
 942837 EX99_1 100
 6*

 FORM 6-K
 SNG
 HTM ESS
 0C

Page 1 of 1

Vedanta Limited (formerly known as Sesa Sterlite Ltd. / Sesa Goa Ltd.)

Annual Report 2014-15

Annexure C

IV. Share Holding Pattern (Equity Share Capital Breakup as percentage of total Equity) Change in top ten Shareholders Shareholding (please specify, if there is no change) (contd.)

		Shareholo	ding	Т	ransaction de	tails	Cumulative during th 2014 -	ie year	Reason
Sl. No		No. of shares at the beginning of the year (01/04/2014)	% of total Shares of the Company	Sale	Purchase	Date	No. of shares	% of total Shares of the Company	
4	VANGUARD EMERGING			0	566028	06/06/2014	24271073	0.82	Transfer
	MARKETS STOCK INDEX			0	88270	07/11/2014	24359343	0.82	Transfer
	FUND, ASERIE			0	114600	25/07/2014	24473943	0.83	Transfer
	•			0	183360	08/01/2014	24657303	0.83	Transfer
				0	71625	22/08/2014	24728928	0.83	Transfer
				0	80220	09/12/2014	24809148	0.84	Transfer
				0	80220	28/11/2014	24889368	0.84	Transfer
				0	71625	12/05/2014	24960993	0.84	Transfer
				117465	0	01/09/2015	24843528	0.84	Transfer
				51570	0	16/01/2015	24791958	0.84	Transfer
				48705	0	23/01/2015	24743253	0.83	Transfer
				14325	0	02/06/2015	24728928	0.83	Transfer
				57300	0	13/02/2015	24671628	0.83	Transfer
				42975	0	31/03/2015	24628653	0.83	
5	STICHTING	24315396	0.82		 .	 .	 		_
	PENSIOENFONDS ABP			0	2460000	04/04/2014	26775396	0.90	Transfer
				0	750000	11/04/2014	27525396	0.93	Transfer
				0	670000	23/05/2014	28195396	0.95	Transfer
				2989000	0	30/05/2014	25206396	0.85	Transfer
				852000	0	06/06/2014	24354396	0.82	Transfer
				550000	0	13/06/2014	23804396	0.80	Transfer
				578020	0	18/07/2014	23226376	0.78	Transfer
				0	27154	08/01/2014	23253530	0.78	Transfer
				287740	0	22/08/2014	22965790	0.77	Transfer
				749910	0	09/12/2014	22215880	0.75	Transfer
				1128910	0	19/09/2014	21086970	0.71	Transfer
				150263	100000	10/10/2014	20936707	0.71	Transfer
				0	190000	31/10/2014	21126707	0.71	Transfer
				0	323130	12/05/2014	21449837	0.72	Transfer
				0	663139	12/12/2014	22112976	0.75	Transfer
				0	1000000	01/09/2015	23112976	0.78 0.78	Transfer
				0	0	31/03/2015	23112976	0.78	



VEDANTA LIMITED 942837 EX99_1 101 9* 0C RR Donnelley ProFile hkrdoc1 11.6.19 HKR aquim0ma 24-Jun-2015 08:53 EST

FORM 6-K SNG HTM ESS 00 Page 1 of 1

Management Review Statutory Reports Company Overview Financial We are Vedanta Statements

		Shareholo	ding	Transaction details			Cumulative during th 2014 -	ne year	Reason
Sl.		No. of shares at the beginning of the year (01/04/2014)	% of total Shares of the Company	Sale	Purchase	Date	No. of shares	% of total Shares of the Company	
6	HSBC GLOBAL	15613029	0.53		_	_	_		
	INVESTMENT FUNDS A/C			0	1358728	05/09/2014	16971757	0.57	Transfer
	HSBC GIF MAURITIUS			0	685270	16/05/2014	17657027	0.60	Transfer
				277833	0	23/05/2014	17379194	0.59	Transfer
				2471754	0	30/05/2014	14907440	0.50	Transfer
				1867269	0	06/06/2014	13040171	0.44	Transfer
				486554	0	13/06/2014	12553617	0.42	Transfer
				196225	0	20/06/2014	12357392	0.42	Transfer
				290917	0	30/06/2014	12066475	0.41	Transfer
				2598810	0	18/07/2014	9467665	0.32	Transfer
				675289	0	22/08/2014	8792376	0.30	Transfer
				240543	0	29/08/2014	8551833	0.29	Transfer
				110756	0	19/09/2014	8441077	0.28	Transfer
				278615	0	31/12/2014	8162462	0.28	Transfer
				0	0	31/03/2015	8162462	0.28	
7	LIC OF INDIA MARKET	16624989	0.56					_	
	PLUS 1 GROWTH FUND			344221	0	13/06/2014	16280768	0.55	Transfer
				1710935	0	20/06/2014	14569833	0.49	Transfer
				2050000	0	30/06/2014	12519833	0.42	Transfer
				1585000	0	07/04/2014	10934833	0.37	Transfer
				1016770	0	07/11/2014	9918063	0.33	Transfer
				400000	0	18/07/2014	9518063	0.32	Transfer
				200500	0	09/05/2014	9317563	0.31	Transfer
				600000	0	09/12/2014	8717563	0.29	Transfer
				578911	0	19/09/2014	8138652	0.27	Transfer
				102500	0	30/09/2014	8036152	0.27	Transfer
				0	0	31/03/2015	8036152	0.27	
8	MACQUARIE BANK								
	LIMITED	25048286	0.84	4001511				_	T. 0
				4831711	0	04/04/2014	20216575	0.68	Transfer
				6051604	0	04/11/2014	14164971	0.48	Transfer
				1471979	0	18/04/2014	12692992	0.43	Transfer
				543368	0	25/04/2014	12149624	0.41	Transfer
				518695	0	05/02/2014	11630929	0.39	Transfer
				6449	0	05/09/2014	11624480	0.39	Transfer
				4359000	0	16/05/2014	7265480	0.25	Transfer



 VEDANTA LIMITED
 RR Donnelley ProFile
 11.6.19
 HKR pf_rend
 24-Jun-2015 03:31 EST
 942837 EX99_1 102
 5*

 FORM 6-K
 SNG
 HTM ESS
 0C

Page 1 of 1

Vedanta Limited (formerly known as Sesa Sterlite Ltd. / Sesa Goa Ltd.)

Annual Report 2014-15

Annexure C

IV. Share Holding Pattern (Equity Share Capital Breakup as percentage of total Equity) Change in top ten Shareholders Shareholding (please specify, if there is no change) (contd.)

Name of the Shareholder Name of the Shareholder Sale Purchase Sale Purchase Sale Purchase Name of the Shareholder Name of the Sh		Shareholo	ding	Tra	ansaction de	tails	Cumulative during th 2014 - 2	ie year	Reason
LIMITED		No. of shares at the beginning of the year	% of total Shares of the	Sale	Purchase	Date		Shares of the	
0	8 MACQUARIE BANK			7228460	0	23/05/2014	37020	0.00	Transfer
1020				36000	0	30/05/2014	1020	0.00	Transfer
9 TEMPLETON EMERGING MARKETS INVESTMENT TRUST PLC 20990989 0.71 — — — — — — — — — — — — — — — — — — —				0	406278	13/06/2014	407298	0.01	Transfer
TEMPLETON EMERGING 20990989 0.71				1020	0	18/07/2014	406278	0.01	Transfer
9 TEMPLETON EMERGING MARKETS INVESTMENT 2330000 0 05/02/2014 18660989 0.63 Transfer TRUST PLC 4552365 0 05/09/2014 14108624 0.48 Transfer 12065609 0 16/05/2014 2043015 0.07 Transfer 2043015 0 23/05/2014 0 0.00 Transfer 0 0 31/03/2015 0 0.00 Transfer 0 0 31/03/2015 0 0.00 Transfer 2043015 0 23/05/2014 1 0 0.00 Transfer 0 0 31/03/2015 0 0.00 Transfer 0 0 0 31/03/2015 0 0.00 Transfer 2043015 0 0 0.00 Transfer 0 0 0 0 0 0 0 0 0 0 0 0 0 0 0 0 0 0 0				406278			0		Transfer
MARKETS INVESTMENT 2330000				0	0	31/03/2015	0	0.00	
TRUST PLC		20990989	0.71						
12065609									
2043015 0 23/05/2014 0 0.00 Transfer	TRUST PLC								
10 MORGAN STANLEY ASIA (SINGAPORE) PTE. 18191645 0.61									
10 MORGAN STANLEY ASIA (SINGAPORE) PTE. 2302952									Transfer
(SINGAPORE) PTE. 2302952	10. MODGANIGEAN EVAGA	10101645	0.61	0	0	31/03/2015	0	0.00	
3238823		18191645	0.61	2202052		04/04/2014	15000602	0.54	ТС
424608 0 18/04/2014 12225262 0.41 Transfer 600000 0 25/04/2014 11625262 0.39 Transfer 1067970 0 05/02/2014 10557292 0.36 Transfer 905616 0 05/09/2014 9651676 0.33 Transfer 1739217 0 16/05/2014 7912459 0.27 Transfer 7650503 0 23/05/2014 261956 0.01 Transfer 261956 0 30/05/2014 0 0.00 Transfer 0 34109 06/06/2014 34109 0.00 Transfer 0 460636 13/06/2014 494745 0.02 Transfer 11117 0 30/06/2014 766278 0.03 Transfer 15598 0 07/04/2014 750680 0.03 Transfer 638000 0 07/11/2014 112680 0.00 Transfer 0 19 18/07/2014 112699 0.00 Transfer	(SINGAPORE) PIE.								
600000 0 25/04/2014 11625262 0.39 Transfer 1067970 0 05/02/2014 10557292 0.36 Transfer 905616 0 05/09/2014 9651676 0.33 Transfer 1739217 0 16/05/2014 7912459 0.27 Transfer 7650503 0 23/05/2014 261956 0.01 Transfer 261956 0 30/05/2014 0 0.00 Transfer 0 34109 06/06/2014 34109 0.00 Transfer 0 460636 13/06/2014 494745 0.02 Transfer 11117 0 30/06/2014 777395 0.03 Transfer 15598 0 07/04/2014 750680 0.03 Transfer 638000 0 07/11/2014 112680 0.00 Transfer 0 19 18/07/2014 112699 0.00 Transfer									
1067970 0 05/02/2014 10557292 0.36 Transfer 905616 0 05/09/2014 9651676 0.33 Transfer 1739217 0 16/05/2014 7912459 0.27 Transfer 7650503 0 23/05/2014 261956 0.01 Transfer 261956 0 30/05/2014 0 0.00 Transfer 0 34109 06/06/2014 34109 0.00 Transfer 0 460636 13/06/2014 494745 0.02 Transfer 0 282650 20/06/2014 777395 0.03 Transfer 11117 0 30/06/2014 766278 0.03 Transfer 15598 0 07/04/2014 750680 0.03 Transfer 638000 0 07/11/2014 112680 0.00 Transfer 0 19 18/07/2014 112699 0.00 Transfer									
905616 0 05/09/2014 9651676 0.33 Transfer 1739217 0 16/05/2014 7912459 0.27 Transfer 7650503 0 23/05/2014 261956 0.01 Transfer 261956 0 30/05/2014 0 0.00 Transfer 0 34109 06/06/2014 34109 0.00 Transfer 0 460636 13/06/2014 494745 0.02 Transfer 0 282650 20/06/2014 777395 0.03 Transfer 11117 0 30/06/2014 766278 0.03 Transfer 15598 0 07/04/2014 750680 0.03 Transfer 638000 0 07/11/2014 112680 0.00 Transfer 0 19 18/07/2014 112699 0.00 Transfer									
1739217									
7650503 0 23/05/2014 261956 0.01 Transfer 261956 0 30/05/2014 0 0.00 Transfer 0 34109 06/06/2014 34109 0.00 Transfer 0 460636 13/06/2014 494745 0.02 Transfer 0 282650 20/06/2014 777395 0.03 Transfer 11117 0 30/06/2014 766278 0.03 Transfer 15598 0 07/04/2014 750680 0.03 Transfer 638000 0 07/11/2014 112680 0.00 Transfer 0 19 18/07/2014 112699 0.00 Transfer				,					
261956 0 30/05/2014 0 0.00 Transfer 0 34109 06/06/2014 34109 0.00 Transfer 0 460636 13/06/2014 494745 0.02 Transfer 0 282650 20/06/2014 777395 0.03 Transfer 11117 0 30/06/2014 766278 0.03 Transfer 15598 0 07/04/2014 750680 0.03 Transfer 638000 0 07/11/2014 112680 0.00 Transfer 0 19 18/07/2014 112699 0.00 Transfer									
0 34109 06/06/2014 34109 0.00 Transfer 0 460636 13/06/2014 494745 0.02 Transfer 0 282650 20/06/2014 777395 0.03 Transfer 11117 0 30/06/2014 766278 0.03 Transfer 15598 0 07/04/2014 750680 0.03 Transfer 638000 0 07/11/2014 112680 0.00 Transfer 0 19 18/07/2014 112699 0.00 Transfer									
0 460636 13/06/2014 494745 0.02 Transfer 0 282650 20/06/2014 777395 0.03 Transfer 11117 0 30/06/2014 766278 0.03 Transfer 15598 0 07/04/2014 750680 0.03 Transfer 638000 0 07/11/2014 112680 0.00 Transfer 0 19 18/07/2014 112699 0.00 Transfer							34109		
0 282650 20/06/2014 777395 0.03 Transfer 11117 0 30/06/2014 766278 0.03 Transfer 15598 0 07/04/2014 750680 0.03 Transfer 638000 0 07/11/2014 112680 0.00 Transfer 0 19 18/07/2014 112699 0.00 Transfer				0					
11117				0	282650	20/06/2014	777395		Transfer
638000 0 07/11/2014 112680 0.00 Transfer 0 19 18/07/2014 112699 0.00 Transfer				11117	0	30/06/2014	766278		Transfer
0 19 18/07/2014 112699 0.00 Transfer				15598	0	07/04/2014	750680	0.03	Transfer
				638000	0	07/11/2014	112680	0.00	Transfer
0 317670 25/07/2014 430369 0.01 Transfer				0	19	18/07/2014	112699	0.00	Transfer
				0	317670	25/07/2014	430369	0.01	Transfer



VEDANTA LIMITED 24-Jun-2015 08:53 EST 7* 0C RR Donnelley ProFile hkrdoc1 11.6.19 HKR aquim0ma 942837 EX99_1 103

FORM 6-K SNG HTM ESS 00 Page 1 of 1

Management Review Statutory Reports Company Overview Financial We are Vedanta Statements

							Cumulative during the	he year	_
		Sharehol		1	Transaction d	letails	2014 -		Reason
Sl. No.	Name of the Shareholder	No. of shares at the beginning of the year (01/04/2014)	% of total Shares of the Company	Sale	Purchase	Date	No. of shares	% of total Shares of the Company	
10	MORGAN STANLEY ASIA	(01/04/2014)	Company	0	26000	08/01/2014	456369	0.02	Transfer
10									
	(SINGAPORE) PTE.			0	681477	08/08/2014	1137846	0.04	Transfer
				0	107489	15/08/2014	1245335	0.04	Transfer
				524093	0	22/08/2014	721242	0.02	Transfer
				101489	0	29/08/2014	619753	0.02	Transfer
				0	183473	09/05/2014	803226	0.03	Transfer
				0	56000	09/12/2014	859226	0.03	Transfer
				0	108690	19/09/2014	967916	0.03	Transfer
				858690	0	30/09/2014	109226	0.00	Transfer
				109226	0	10/10/2014	0	0.00	Transfer
				0	634211	17/10/2014	634211	0.02	Transfer
				300732	0	31/10/2014	333479	0.01	Transfer
				127542	0	14/11/2014	205937	0.01	Transfer
				0	534851	21/11/2014	740788	0.02	Transfer
				0	44673	28/11/2014	785461	0.03	Transfer
				73058	0	12/05/2014	712403	0.02	Transfer
				59048	0	12/12/2014	653355	0.02	Transfer
				653355	0	19/12/2014	0	0.00	Transfer
				0	0	31/03/2015	0	0.00	



VEDANTA LIMITED 24-Jun-2015 03:31 EST 942837 EX99_1 104 RR Donnelley ProFile hkrdoc1 11.6.19 HKR pf_rend FORM 6-K HTM ESS 00 Page 1 of 1 00 SNG

Vedanta Limited (formerly known as Sesa Sterlite Ltd. / Sesa Goa Ltd.)

Annual Report 2014-15

Annexure C

Shareholding of Directors and Key Managerial Personnel: (v)

S. No.	1		g at the beginning the year		ve Shareholding ng the year
			% of total shares of		% of total shares of
	For Each of the Directors and KMP	No. of shares	the company	No. of shares	the company
Navii	n Agarwal – Executive Chairman				
	At the beginning of the year	0	0	0	0
	Date wise Increase / Decrease in Shareholding during the year specifying the reasons for increase / decrease				
	(e.g. allotment / transfer / bonus/ sweat equity etc.):	0	0	0	0
	At the End of the year	0	0	0	0
S. No.	2		ig at the beginning the year		ve Shareholding ng the year
			% of total shares of		% of total shares of
	For Each of the Directors and KMP	No. of shares	the company	No. of shares	the company
Thon	nas Albanese – WTD & CEO				
	At the beginning of the year	0	0	0	0
	Date wise Increase / Decrease in Shareholding during				
	the year specifying the reasons for increase / decrease				
	(e.g. allotment / transfer / bonus/ sweat equity etc.):	0	0	0	0
	At the End of the year	0	0	0	0
CN	·		ig at the beginning		ve Shareholding
S. No.	3	OI			
			the year	durir	ng the year
	For Each of the Directors and KMP	No. of shares	% of total shares of the company	No. of shares	% of total shares of the company
Taru	n Jain – WTD	No. of shares	% of total shares of the company	No. of shares	% of total shares of
Taru	n Jain – WTD At the beginning of the year		% of total shares of		% of total shares of
Taru	At the beginning of the year Date wise Increase / Decrease in Shareholding during the year specifying the reasons for increase / decrease	No. of shares	% of total shares of the company	No. of shares	% of total shares of the company
Taru	At the beginning of the year Date wise Increase / Decrease in Shareholding during	No. of shares	% of total shares of the company	No. of shares	% of total shares of the company
Taru	At the beginning of the year Date wise Increase / Decrease in Shareholding during the year specifying the reasons for increase / decrease	No. of shares	% of total shares of the company 0	No. of shares	% of total shares of the company 0
Taru S. No.	At the beginning of the year Date wise Increase / Decrease in Shareholding during the year specifying the reasons for increase / decrease (e.g. allotment / transfer / bonus/ sweat equity etc): At the End of the year	No. of shares 0 0 Shareholdin	% of total shares of the company 0 0 g at the beginning the year	No. of shares 0 0 Cumulativ	% of total shares of the company 0 0 ve Shareholding ag the year
S. No.	At the beginning of the year Date wise Increase / Decrease in Shareholding during the year specifying the reasons for increase / decrease (e.g. allotment / transfer / bonus/ sweat equity etc): At the End of the year 4 For Each of the Directors and KMP	No. of shares 0 0 Shareholdin	% of total shares of the company 0 0 g at the beginning	No. of shares 0 0 Cumulativ	% of total shares of the company 0 0 ve Shareholding
S. No.	At the beginning of the year Date wise Increase / Decrease in Shareholding during the year specifying the reasons for increase / decrease (e.g. allotment / transfer / bonus/ sweat equity etc): At the End of the year	No. of shares 0 0 Shareholdin	% of total shares of the company 0 0 g at the beginning the year % of total shares of	No. of shares 0 0 Cumulative during	% of total shares of the company 0 0 0 ve Shareholding the year % of total shares of
S. No.	At the beginning of the year Date wise Increase / Decrease in Shareholding during the year specifying the reasons for increase / decrease (e.g. allotment / transfer / bonus/ sweat equity etc): At the End of the year 4 For Each of the Directors and KMP	No. of shares 0 0 Shareholdin	% of total shares of the company 0 0 g at the beginning the year % of total shares of	No. of shares 0 0 Cumulative during	% of total shares of the company 0 0 0 ve Shareholding the year % of total shares of
S. No.	At the beginning of the year Date wise Increase / Decrease in Shareholding during the year specifying the reasons for increase / decrease (e.g. allotment / transfer / bonus/ sweat equity etc): At the End of the year 4 For Each of the Directors and KMP Jalan – WTD & CFO	No. of shares 0 0 Shareholdin of	% of total shares of the company 0 0 g at the beginning the year % of total shares of the company	No. of shares 0 0 Cumulative during No. of shares	% of total shares of the company 0 0 0 ve Shareholding the year % of total shares of the company
S. No.	At the beginning of the year Date wise Increase / Decrease in Shareholding during the year specifying the reasons for increase / decrease (e.g. allotment / transfer / bonus/ sweat equity etc): At the End of the year 4 For Each of the Directors and KMP Jalan – WTD & CFO At the beginning of the year Date wise Increase / Decrease in Shareholding during the year specifying the reasons for increase / decrease	No. of shares 0 0 Shareholdin of	% of total shares of the company 0 0 g at the beginning the year % of total shares of the company	No. of shares 0 0 Cumulative during No. of shares	% of total shares of the company 0 0 0 ve Shareholding the year % of total shares of the company
S. No.	At the beginning of the year Date wise Increase / Decrease in Shareholding during the year specifying the reasons for increase / decrease (e.g. allotment / transfer / bonus/ sweat equity etc): At the End of the year 4 For Each of the Directors and KMP Jalan – WTD & CFO At the beginning of the year Date wise Increase / Decrease in Shareholding during	No. of shares 0 0 0 Shareholdin of No. of shares	% of total shares of the company 0 0 g at the beginning the year % of total shares of the company 0	No. of shares 0 Cumulative during No. of shares 0	% of total shares of the company 0 0 0 ve Shareholding the year % of total shares of the company 0



9_1 105 8* HTM ESS 0C Page 1 of 1 VEDANTA LIMITED FORM 6-K 24-Jun-2015 08:53 EST 942837 EX99_1 105 RR Donnelley ProFile hkrdoc1 11.6.19 HKR aquim0ma SNG

We are Vedanta	Company Overview		Statutory Reports	Financial Statements
S. No. 5	Shareholding at the of the yea			Shareholding the year
For Each of the Directors and KMP	No. of shares	% of total shares of the company	No. of shares	% of total shares of the company
Lalita D Gupte – NED & ID				
At the beginning of the year	0	0	0	0
Date wise Increase / Decrease in Shareholding during the year specifying the reasons for increase / decrease (e.g. allotment / transfer /				
bonus/ sweat equity etc.):	0	0	0	0
At the End of the year	0	0	0	0
S. No. 6	Shareholding at the of the yea	r		Shareholding the year
For Each of the Directors and KMP	No. of shares	% of total shares of the company	No. of shares	% of total shares of the company
Naresh Chandra – NED & ID				
At the beginning of the year	0	0	0	0
Date wise Increase / Decrease in Shareholding during the year specifying the reasons for increase / decrease (e.g. allotment / transfer / bonus/ sweat equity etc.):	0	0	0	0
S. No. 7	Shareholding at the of the yea	r		Shareholding the year
For Each of the Directors and KMP	No. of shares	% of total shares of the company	No. of shares	% of total shares of the company
Ravi Kant – NED & ID	rvo. or shares	the company	110. Of Shares	the company
At the beginning of the year	1000	0	1000	0
Date wise Increase / Decrease in Shareholding during the year specifying the reasons for increase / decrease (e.g. allotment / transfer / bonus/ sweat equity etc.): At the End of the year	Sold 1000 shares on 11/04/2014 0	0	0	0
<u>S. No.</u> 8	Shareholding at the of the yea	r		Shareholding the year
For Each of the Directors and KMP	No. of shares	% of total shares of the company	No. of shares	% of total shares of the company
Rajiv Choubey - Company Secretary				
At the beginning of the year Date wise Increase / Decrease in Shareholding during the year specifying the reasons for increase / decrease (e.g. allotment / transfer /	123	0	123	0
bonus/ sweat equity etc.):	No change	0	123	0
At the End of the year	123	0	123	0



 VEDANTA LIMITED
 RR Donnelley ProFile
 hkrdoc1 11.6.19
 HKR pf_rend
 24-Jun-2015 03:32 EST
 942837 EX99_1 106
 13

 FORM 6-K
 SNG
 rupee10 rupee8
 HTM ESS
 0

age 1 of 1

Vedanta Limited (formerly known as Sesa Sterlite Ltd. / Sesa Goa Ltd.)

Annual Report 2014-15

Annexure C

V. Indebtedness

Indebtedness of the Company including interest outstanding/accrued but not due for payment

	Secured Loans excluding deposits	Unsecured Loans	Deposits	(▼ In Crore) Total Indebtedness
Indebtedness at the beginning of the			<u> </u>	
financial year				
i) Principal Amount	27,313.74	11,629.60		38,943.35
ii) Interest due but not paid	-	_	_	_
iii) Interest accrued but not due	418.92	93.52		512.44
Total (i+ii+iii)	27,732.66	11,723.12	_	39,455.79
Change in indebtedness during the			·	
year				
 Addition 	17,468.58	44,603.23	_	62,071.81
 Reduction 	15,576.45	47,794.92	_	63,371.37
Net Change relating to principle				
amount	1,892.14	(3,191.67)	_	(1,299.54)
Indebtedness at the end of the				
financial year				
i) Principal Amount	29,205.87	8,437.91	_	37,643.79
ii) Interest due but not paid		_	_	_
iii) Interest accrued but not due	481.95	3.96		485.91
Total (i+ii+iii)	29,687.83	8,441.87		38,129.70

VI. Remuneration of Directors and Key Managerial Personnel

A. Remuneration to Managing Director, Whole-time Directors and/or Manager:

		Name of MD/ WTD/Manager				Total Amount
S. No.	Particulars of Remuneration	Navin Agarwal	Thomas Albanese	Tarun Jain	DD Jalan	
1.	Gross salary (a) Salary as per provisions contained in section 17					
	(1) of the Income-tax Act, 1961	8,56,18,845	4,89,76,871	6,26,76,004	3,06,74,496	22,79,46,216
	(b) Value of perquisites u/s 17(2) Income-tax Act, 1961	52,06,520	41,25,055	3,82,279	1,51,157	98,65,011
	(c) Profits in lieu of salary under section 17(3) Income-tax Act, 1961					
2.	Stock Option	96,49,689	_	1,96,04,188	1,07,21,877	3,99,75,754
3.	Sweat Equity					
4.	Commission					
	- as % of profit					
	- others, specify (Annual Performance Bonus)	3,75,00,000	_	175,00,000	85,00,000	6,35,00,000
5.	Others, please specify (PF, Superannuation, Medical					
	& LTA)	1,28,58,360	48,97,725	97,24,176	19,81,856	2,94,62,117
	Total (A)	15,08,33,414	5,79,99,651	10,98,86,647	5,20,29,386	37,07,49,098
	Ceiling as per Act			10% o	f net profit, i.e.	₹ 96.05 Crore

Note: As the liabilities for defined benfit plan i.e. gratuity are provided on acrual basis for the Company as a whole, the amounts pertaining to key management personnel are not included above.



VEDANTA LIMITED RR Donnelley ProFile 24-Jun-2015 08:53 EST hkrdoc1 11.6.19 HKR aquim0ma FORM 6-K 00 SNG rupee10

HTM ESS 00 Page 1 of 1

Company Overview Management Review Statutory Reports Financial We are Vedanta Statements

B. **Remuneration to other directors:**

S. No.	Particulars of Remuneration	Name of Directors	Total Amount
3.	Independent Directors		
	 Fee for attending board / committee 		
	Meetings	Ms. Lalita Dileep Gupte	4,80,000
		Mr. Naresh Chandra	5,40,000
		Mr. Ravi Kant	4,85,000
		Mr. G.D. Kamat (ceased effective	
		January 27, 2015 on his demise)	3,35,000
	 Commission 	Ms. Lalita Dileep Gupte	55,00,000
		Mr. Naresh Chandra	55,00,000
		Mr. Ravi Kant	55,00,000
		Mr. G.D. Kamat (ceased to be Director	
		January 27, 2015 on his demise)	45,83,333
	 Others, please specify 		
	Total (1)		2,29,23,333
4.	Other Non-Executive Directors		
	 Fee for attending board / committee 		
	meetings		
	 Commission 		
	• Others, please specify (includes salary,		
	allowances, contribution to PF &		
	superannuation, perquisites & LTIP		
	value)		
	Total (2)		NIL
	Total (B)= $(1+2)$		2,29,23,333
	Overall Ceiling as per the Act for Directors		=
	who are neither MD or WTD	1% of net profit, i.	e. ₹ 9.60 Crore
	Total Managerial Remuneration		
	(A) + (B)		39,36,72,431
	Overall Managerial Remuneration Ceiling	110/ 0 ~ ~	-
	as per the Act	11% of net profit, i.e.	₹ 105.65 Crore



 VEDANTA LIMITED
 RR Donnelley ProFile
 hkrdoc1 11.6.19
 HKR pf_rend
 24-Jun-2015 03:32 EST
 942837 EX99_1 108
 8'

 FORM 6-K
 SNG
 HTM ESS
 00

Page 1 of 1

Vedanta Limited (formerly known as Sesa Sterlite Ltd. / Sesa Goa Ltd.)

Annual Report 2014-15

Annexure C

C. Remuneration to Key Managerial Personnel Other Than MD/Manager/WTD

		Key Managerial Personnel			
S. No.	Particulars of Remuneration	CEO	Company Secretary	CFO	Total
1.	Gross salary				
	(a) Salary as per provisions contained in section 17(1) of				
	the Income-tax Act, 1961	4,89,76,871	52,22,108	3,06,74,496	8,48,73,475
	(b) Value of perquisites u/s 17(2) Income-tax Act, 1961	41,25,055	39,600	1,51,157	43,15,812
	(c) Profits in lieu of salary under section 17(3) Income				
	tax Act, 1961		_	_	_
2.	Stock Option	_	9,71,276	1,07,21,877	1,16,93,153
3.	Sweat Equity	_	_		_
4.	Commission				
	- as % of profit	Nil			
	- others, specify (Annual Performance Bonus)		10,54,389	85,00,000	95,54,389
5.	Others, please specify (PF, Superannuation, Medical &				
	LTA)	48,97,725	6,10,210	19,81,856	74,89,791
	Total	5,79,99,651	78,97,583	5,20,29,386	11,79,26,620

VII. Penalties / Punishment/ Compounding Of Offences: Nil

Туре	Section of the Companies Act	Brief Description	Details of Penalty / Punishment/ Compounding fees imposed	Authority [RD / NCLT/ COURT]	Appeal made, if any (give Details)
Penalty					
Punishment			NIL		
Compounding					

C. Other Officers in Default-None

Type
Penalty
Punishment NIL
Compounding



VEDANTA LIMITEDRR Donnelley ProFilehkrdoc1 11.6.19HKR aquim0ma24-Jun-2015 08:53 EST942837 EX99_1 1099FORM 6-KSNGHTM ESS0

Page 1 of 1

We are VedantaCompany
OverviewManagement
ReviewStatutory
ReportsFinancial
Statements

Annexure D

Secretarial Audit Report For the Financial year ended 31 March 2015

[Pursuant to section 204(1) of the Companies Act, 2013 and rule 9 of the Companies (Appointment and Remuneration of Managerial Personnel) Rules, 2014]

To, The Members, Vedanta Limited, (formerly Sesa Sterlite Limited/Sesa Goa Ltd.) Sesa Ghor, 20 EDC Complex, Patto, Panaji Goa 403001

I have conducted the secretarial audit of the compliance of applicable statutory provisions and the adherence to good corporate practices by Vedanta Limited (hereinafter called the Company). Secretarial Audit was conducted in a manner that provided me a reasonable basis for evaluating the corporate conducts/statutory compliances and expressing my opinion thereon.

Based on my verification of the Company's books, papers, minute books, forms and returns filed and other records maintained by the company and also the information provided by the Company, its officers, agents and authorized representatives during the conduct of secretarial audit, I hereby report that in my opinion, the company has, during the audit period covering the financial year ended on 31 March 2015 ('Audit Period') complied with the statutory provisions listed hereunder and also that the Company has proper Board-processes and compliance-mechanism in place to the extent, in the manner and subject to the reporting made hereinafter:

I have examined the books, papers, minute books, forms and returns filed and other records maintained by the Company for the financial year ended on 31 March 2015 according to the provisions of:

- (i) The Companies Act, 2013 (the Act) and the rules made thereunder;
- (ii) The Securities Contracts (Regulation) Act, 1956 ('SCRA') and the rules made thereunder;
- (iii) The Depositories Act, 1996 and the Regulations and Byelaws framed thereunder;
- (iv) Foreign Exchange Management Act, 1999 and the rules and regulations made thereunder to the extent of Foreign Direct Investment, Overseas Direct Investment and External Commercial Borrowings;
- (v) The following Regulations and Guidelines prescribed under the Securities and Exchange Board of India Act, 1992 ('SEBI Act'):—

- (a) The Securities and Exchange Board of India(Substantial Acquisition of Shares and Takeovers)Regulations, 2011;
- (b) The Securities and Exchange Board of India (Prohibition of Insider Trading) Regulations, 1992;
- (c) The Securities and Exchange Board of India (Issue of Capital and Disclosure Requirements) Regulations, 2009 (Not applicable to the Company during the Audit Period);
- (d) The Securities and Exchange Board of India (Employee Stock Option Scheme and Employee Stock Purchase Scheme) Guidelines, 1999 and The Securities and Exchange Board of India (Share Based Employee Benefits) Regulations, 2014 notified on October 28, 2014;
- (e) The Securities and Exchange Board of India (Issue and Listing of Debt Securities) Regulations, 2008;
- (f) The Securities and Exchange Board of India (Registrars to an Issue and Share Transfer Agents) Regulations, 1993 regarding the Companies Act and dealing with client;
- (g) The Securities and Exchange Board of India (Delisting of Equity Shares) Regulations, 2009 (Not applicable to the Company during the Audit Period); and
- (h) The Securities and Exchange Board of India (Buyback of Securities) Regulations, 1998 (Not applicable to the Company during the Audit Period).
- (vi) I further report that, having regard to the compliance system prevailing in the Company and on examination of the relevant documents and records in pursuance thereof, the Company has complied with the following laws applicable specifically to the Company:
 - Mines and Minerals (Development Regulation) Act, 1957 Act and amended and other Acts/Rules as applicable to Mining activities
 - 2. The Electricity Act, 2003
 - 3. National Tariff Policy
 - 4. Indian Boilers Act, 1923
 - 5. Explosives Act, 1884
 - Manufacture, Storage and Import of Hazardous Chemical Rules, 1989.



VEDANTA LIMITEDRR Donnelley ProFilehkrdoc1 11.6.19HKR pf_rend24-Jun-2015 03:32 EST942837 EX99_1 1106FORM 6-KSNGHTM ESS0

Page 1 of 1

Vedanta Limited (formerly known as Sesa Sterlite Ltd. / Sesa Goa Ltd.)

Annual Report 2014-15

Annexure D

I have also examined compliance with the applicable clauses of the following:

- (i) Secretarial Standards issued by The Institute of Company Secretaries of India (Not notified hence not applicable to the Company during the audit period).
- (ii) The Listing Agreements entered into by the Company with Stock Exchanges.

During the period under review the Company has complied with the provisions of the Act, Rules, Regulations, Guidelines, Standards, etc. mentioned above.

I further report that

- The Board of Directors of the Company is duly constituted with proper balance of Executive Directors, Non-Executive Directors and Independent Directors. The changes in the composition of the Board of Directors that took place during the period under review were carried out in compliance with the provisions of the Act.
- Adequate notice is given to all directors to schedule the Board Meetings, agenda and detailed notes on agenda were generally sent at least seven days in advance, and a system exists for seeking and obtaining further information and clarifications on the agenda items before the meeting and for meaningful participation at the meeting.

 All decisions at Board Meetings and Committee Meetings are carried out unanimously as recorded in the minutes of the meetings of the Board of Directors or Committee of the Board, as the case may be.

I further report that there are adequate systems and processes in the Company commensurate with the size and operations of the company to monitor and ensure compliance with applicable laws, rules, regulations and guidelines.

I further report that during the audit period:

- (a) The Company redeemed on October 31, 2014 Foreign Currency Convertible Bonds of US\$ 216.80 million.
- (b) The Company repaid on October 30, 2014 Foreign Currency Convertible Bonds of US\$ 500 million issued by the erstwhile Sterlite Industries (India) Limited.
- (c) The members of the Company have approved by postal ballot on March 30, 2015 adoption of new Articles of Association in conformity with Provisions of the Companies Act, 2013.
- (d) Amalgamation of Goa Energy Limited (wholly-owned subsidiary of the Company) with the Company became effective on March 24, 2015.
- (e) Amalgamation of Sterlite Infra Limited (wholly-owned subsidiary of the company) was approved by the High Court of Madras on March 25, 2015 and became effective on April 8, 2015.

Dr. K. R. Chandratre FCS No. 1370, C P No: 5144

Place: Pune

Date: April 29, 2015



VEDANTA LIMITED RR Donnelley ProFile HKR aquim0ma 24-Jun-2015 08:53 EST 942837 EX99 1 111 FORM 6-K SNG HTM ESS

We are Vedanta

Company Overview Management Review

Statutory Reports

Financial Statements

Annexure E

Conservation Of Energy: (A)

Conservation of natural resources continues to be the key focus area of your Company. Some of the important steps taken in this direction follow.

Copper Business:

- Current efficiency at Tuticorin Refining at 98% which is highest ever.
- Increase in Anode casting rate at 98 tph, thereby reducing LPG consumption to 6.8 Kg/T achieved last year.
- Steam Audit done to arrest all steam leakages and rectified, steam traps which increases the in house power generation by OJMW.

Iron Ore Business:

- Automation of BF#3 hot well pump by temperature setting.
- ii. Optimisation of oxygen compressor loading through logic modification at O2-N2 plant.
- Elimination of BF1 venturi pump operation by iii. tapping the pipeline from GCS water line.
- Automation of C4 conveyor to start/stop through iv. gate valve logic automation at Sinter plant.
- Elimination of C1 & C2 conveyor in Sinter plant operation by providing bypass chute.
- Elimination of C4 conveyor by extending C3 vi. conveyor at BF3.
- Starter modification (delta/star) for conveyor belt vii. no. 1 and cooling tower fan no. 1 at BF3.
- Switching off 2 Nos. of under loaded transformers in Sinter plant by transforming the load to single transformer.
- Optimising the voltage of distribution ix. transformer's secondary to 410V by reducing tap setting at Sinter plant.

Power Business:

- Single CW pump operation during part load operation.
- Number of mill running optimisation with respect ii. to coal flow.

- Unit startup time optimisation done to reduce oil consumption as well as Aux power consumption.
- Boiler modification done in all unit to reduce ix. SH & RH spray and improve RH temp.
- Χ. CW and CEP modification done in U#4 to reduce Aux power consumption.
- Fabric filter replaced in U#2 to reduce DP hence xi. decrease in ID fan loading.
- Optimisation of RH spray and RH steam xii. temperature.
- Reduction of DM water make-up by optimising xiii. cycle chemistry & arresting passing/leaking valves.
- Charging of aux steam header through 4th xiv. Extraction steam to improve heat rate.
- Improving Combustion Efficiency by optimising XV. O2 at APH inlet and reducing LOI.
- Operational Excellence Reduction of Auxiliary xvi. power by optimising running of drives & stopping idle equipment, Heat Rate gap analysis and action plan to address, Optimising start up time, Improving CHP belt utilisation.
- Installing Natural Draft Cooling Tower, High Concentration Slurry Disposal system.

Aluminium Business:

- Installations of new smaller size Industrial cooling water pump for partial load operation of boiler.
- Installation of a new lower capacity LP pump at ii. AHP (18.5 KW) instead of 45 KW pump for carrying out normal ash disposal cycle (95% of total running hours of old motor).
- Replacement of FBC pump with lower optimised iii. capacity model i.e. from 75 KW fixed drive to 30 KW fixed drive to avoid throttling operation without affecting the process parameter.
- De-Staging of boiler feed pump for optimising iv. throttling loss in feed regulation system.
- Replacement of BYPASS flow control to VFD v. control for CCBT pump in hydrate classification area to increase system reliability and energy reduction by avoiding recirculation.
- vi. With all above (i) to (v) point there will be potential saving of approx. 395,703 KWH



VEDANTA LIMITEDRR Donnelley ProFilehkrdoc1 11.6.19HKR aquim0ma24-Jun-2015 08:53 EST942837 EX99_1 1116*FORM 6-KSNGHTM ESS0.0

Page 2 of 2

- iii. APH seal replaced with flexible seal to reduce APH leakages in U#2.
- iv. Condenser tube cleaning by bullet to improve in condenser vacuum.
- v. VFD installed for Bottom Ash Slurry Pump in Unit 1, 2.
- vi. Modification of LP dosing line from TDBFP A suction line to DP discharge line.
- vii. Ceramic coating of Unit 2, 3 OCCW casing internal surface to improve the pump efficiency.

vii. Unit is also exploring options for utilising alternative source of energy. In this regard Solar Energy projects has been taken up.



 VEDANTA LIMITED
 RR Donnelley ProFile
 hkrdoc1 11.6.19
 HKR pf_rend
 24-Jun-2015 03:32 EST
 942837 EX99_1 112
 6

 FORM 6-K
 SNG
 HTM ESS
 0

Page 1 of 2

Vedanta Limited (formerly known as Sesa Sterlite Ltd. / Sesa Goa Ltd.)

Annual Report 2014-15

Annexure E

Smelter Plant Jharsuguda:

ELECTRICAL ENERGY:

DC Energy saving

- i. CVD reduction in pot cathode.
- ii. Modification in cathode collector bar dimension and chemical composition.

AC auxiliary Energy saving

- i. Installation of VFD in pumps and fans at different areas.
- ii. Reduction of Compressed air consumption By HP and LP line interconnection.
- iii. Use of energy efficient lights like LED and induction lamp in place of MH lamp.
- iv. Reduction of HTM heater tripping in GAP.
- v. Low pressure blower runtime optimisation in FTA-4.
- vi. Specific energy consumption reduction in cast house Homo furnace.
- vii. Reduction of Melt rate from 715kwh/mt to 650 kwh/mt in rodding plant.

CPP Plant Jharsuguda:

- CT Fans blades replacement, Replacement of BFP Recirculation valves, Condenser bullet cleaning, Optimisation of Hoppers heaters in ESP Fields, APH baskets & seals replacement, Selective Sootblowing, Operational improvement, Optimisation of compressors. CW Interconnection.
- ii. Optimisation of RH spray and RH steam temperature, water chemistry, running of drives & stopping idle equipment, startup & shut down time.
- iii. Improving CHP belt utilisation

Alumina Plant Lanjigarh:

- i. Installation of new Industrial cooling water pump.
- ii. Installations of new smaller size LP pump in AHP.
- iii. Installation of new pump and motor in FBC cooling tower.

CPP Plant Lanjigarh:

- i. Installation of new Industrial cooling water pump.
- ii. Installations of new smaller size LP pump in AHP.

HFO & DIESEL OIL CONSUMPTION REDUCTION:

Smelter Plant Jharsuguda:

i. Reduction of HFO consumption in Bake Oven by Process optimisation.

CPP Plant Jharsuguda:

- i. Reliability Improvement in Oil guns hence improvement in startup & shut down time.
- ii. Reliability improvement of critical equipment, Mills & feeders.

(B) Additional Investments and Proposals, If any, Being Implemented For Reduction Of Consumption Of Energy

Copper Business:

- i. Current Efficiency (CE) improvement in Tuticorin refinery from 97% to 98% to reduce power consumption at Tuticorin Unit.
- ii. Increase in Current Efficiency in Refinery to 97.5 % at Silvassa Unit.
- iii. Boiler feed pump de-staging in the Alumina Plant at Lanjigarh.
- iv. Replacement of BYPASS flow control to VFD control for CCBT pump in hydrate classification area at Alumina Plant.

Iron Ore Business:

- Starter modification (delta/star) for under loaded drives at BF3 & Sinter Plant.
- ii. Optimising the compressor air consumption by conducting air leakage audit at BF3.
- iii. Improvement of LT side Power Factor using Automatic PF controller at Sinter Plant.
- iv. Installing variable Frequency Drive for Hot Well pumps at BF#3
- v. Installing energy efficient rotor for 6.5 MW blower at BF3.
- vi. Impeller replacement of BF3 HBS combustion air fan with energy efficient one.
- vii. Impeller replacement of PCI ID fan with energy efficient one.
- viii. Installing variable Frequency Drive for Cooling Water pump at Sinter plant.



 VEDANTA LIMITED
 RR Donnelley ProFile
 hkrdoc1 11.6.19
 HKR pf_rend
 24-Jun-2015 03:32 EST
 942837 EX99_1 112
 6*

 FORM 6-K
 SNG
 HTM ESS
 0C

Page 2 of 2

- iii. Boiler feed pump de-staging from 3-stage to 2-stage operation.
- iv. Reduction in auxiliary power consumption in CPP from 19.33 % to 17.88 %.
- v. Optimisation of two coal mill operation instead of designed three mill operation.
- vi. Usage of Ash Handling Plant compressors by connecting the main service air tank & AHP air receiver tank.
- ix. Installation of lower capacity cooling water pump to match the water requirement for the heat load & save power consumption, at power plant (GEL).
- x. Installed higher capacity BFG blower to replace 02 lower capacity BFG fans & reduce auxiliary consumption, at Power plant.
- xi. Installation of voltage controller for lighting feeders at BF#3, Sinter plant & O2N2 plant
- xii. Bypassing furnace coaling plate water directly to the cololing tower and avoid return water pumping



VEDANTA LIMITED RR Donnelley ProFile hkrdoc1 11.6.19 HKR aquim0ma 24-Jun-2015 08:53 EST 942837 EX99_1 113 7
FORM 6-K SNG rupee10 HTM ESS 0

Page 1 of 1

We are VedantaCompany OverviewManagement OverviewStatutory ReportsFinancial Statements

Power Business:

- i. CW and CEP modification to be done for Aux power reduction in Unit #1,2,3 of Power Business.
- Solar panel to be installed for street light and admin building of IPP unit.
- iii. Sky tubes (Natural light) to be installed in conveyor gallery at Power plant.
- iv. VFD to be installed in bottom ash slurry pump in unit # 3, 4 of Power Business.

Aluminium Business:

Smelter Plant Jharsuguda:

- Cooling tower CT fill changing and overhauling along with Fan operation optimisation in compressor house.
- Installation of Energy saver panel in lighting circuit to save energy.

CPP Plant Jharsuguda:

- i. Installation of VFD's for HT DRIVES.
- Addition of new CT Cells & Augmentation of new CT Fills.
- iii. Modification of fly ash conveying system in phase-
- iv. Conversion of HFO to LDO.
- v. Installation of vapor absorption chillers.
- vi. Installation of energy efficient driers.
- vii. Truck tippler for phase-2.

Alumina Plant Lanjigarh:

- Boiler feed pump de-staging.
- Replacement of BYPASS flow control to VFD control for CCBT pump in hydrate classification area.

(C) Impact of Above Measures in A) and B) for Reduction of Energy Consumption and Consequent Impact of Cost of Production of Goods

Copper Business:

i. The energy consumption per ton of anode produced was at 6.91 GJ/T which is the second lowest in the world among all Copper Smelter.

ii. There is a potential saving of 1424.53146 GJ from the above projects in Alumina plant.

Iron Ore Business:

- i. Energy Conservation measures at Iron Ore Business mentioned in Annexure A (A), have an annual saving potential of 1.5 MU per annum.
- ii. Energy Conservation measures at Iron Ore Business mentioned in Annexure A (B), have an annual saving potential of 10 MU per annum.

Power Business:

- i. Heat Rate Improvement.
- ii. Auxiliary Power Reduction at Power plant.
- Reduction of Specific Coal Consumption in Power Business.
- Reduction of Specific Oil Consumption in Power Business.

Aluminium Business:

Smelter Plant Jharsuguda:

i. For Smelter Plant, the total energy saved from the energy saving measures by hot metal production is 22 Kwh/MT and hence COP reduction is by ₹ 52/MT.

CPP Plant Jharsuguda:

i. There is a potential saving of 1,04,547 GJ/Annum from the above projects

Alumina Plant Lanjigarh:

i. There is a potential saving of 1424.53146 GJ from the above projects

(D) The Steps Taken by the Company for Utilising Alternate Sources of Energy

Aluminium Business:

i. 150 Watt peak Solar Energy project taken up.



 VEDANTA LIMITED
 RR Donnelley ProFile
 hkrdoc1 11.6.19
 HKR pf_rend
 24-Jun-2015 03:32 EST
 942837 EX99_1 114
 7

 FORM 6-K
 SNG
 rupee10
 HTM ESS
 0

Page 1 of 1

Vedanta Limited (formerly known as Sesa Sterlite Ltd. / Sesa Goa Ltd.)

Annual Report 2014-15

Annexure E

Disclosure of particulars with respect to conservation of energy

Particulars	Unit	Year Ended March 31, 2015	Year Ended March 31, 2014	Year Ended March 31, 2015	Year Ended March 31, 2014	Year Ended March 31, 2015	Year Ended March 31, 2014
Business Unit	Cint	Cop		March 31, 2013		inium	Water 51, 2014
			T-	Lanj	igarh	Jhars	ıguda
A. Power and Fuel Consumption							
Electricity							
Purchase Unit	MWH	89,076	432,805	1741	2800	33738	13112
Total Amount (Exc Demand Chgs)	₹ Crore	73.62	266.36	0.98	1.23	17.54	7
Rate/Unit	₹	8.26	6.15	5614.88	4390	5200	5200
Own generation Unit*	MWH	13,267	46,287	353,256.00	194,420.00	8,759,343	8,816,836
Unit per unit of fuel		19.16	5.54	468.19	499.024		
Cost/Unit	₹	8.19	8.78	2.55	2.46	2.38	2.21
Furnace Oil							
Quantity**	KL	12,631	21,564	442	52.21	15,905	16903
Total Amount	₹ Crore	42	86	2	0.22	59.91	74.46
Average Cost per litre	₹	33.47	39.74	40	41.91	37.67	44.049
Diesel Oil	`	00.17	37.71		11.51	07.07	11.019
Quantity	KL	223	236	30		Nil	
Total Amount	₹ Crore	1.39	1.34	0.19		NA	
Average Cost per litre / Unit per litre of Oil		62.38	56.86	NA C22C4		NA	
Cost per Unit	₹			63264			
L.P.G./LNG/Propane/IPA	MT	5 202	4.225	XI.I	3.1.1	NT*I	
Quantity	MT	5,303	4,235	Nil	Nil	Nil	
Total Amount	₹ Crore	30.98	29.61	<u>NA</u>	NA NA	<u>NA</u>	
Average Cost per litre	₹	58.42	69.93	NA	NA	NA	
Natural Briqutte/ Coal							
Quantity	MT			754037	389552	6,387,541	6,799,032
Total Amount	₹ Crore	_	_	172	86.90	1,529	1479.56
Average Cost per MT	₹	_		2287	2231	2,393	2176.13
B. Consumption per MT of Production	`					,	
Copper /Iron-Ore							
Electricity	MWH	0.31	1.63				
Furnace Oil	KL	0.04	0.07				
Diesel	KL	0	0				
L.P.G./Propane/IPA	MT	0.02	0.01				
Production of Cathode	MT	330,140	294,434				
Alumina		,	_, ,,				
Electricity	Kwh/MT			277			
Coal for Steam	MT/MT			0.267			
Furnance Oil for Calcinaton	Kg/MT			71.61			
Hot Metal	118/1/11			, 1,01			
Electricty (Total AC for electrolysis and							
auxillary energy	Kwh/MT					14204.94	14226
Billet (including alloy rods)							
Electricity	Kwh/MT					296.46	299
Furnace Oil	KL					NA	NA
Ingots						1 17 %	1121
Electricity	Kwh/MT					29.84	29
Furnace Oil	KL					NA	NA
Wire Rods						1111	1 12 1
Electricity	Kwh/MT					75.45	75
Furnace Oil	KL					NA	NA
T WITHOUT OIL	TLL.					11/1	11/1



942837 EX99_1 115 **VEDANTA LIMITED** 24-Jun-2015 08:54 EST RR Donnelley ProFile HKR aquim0ma hkrdoc1 11.6.19 FORM 6-K rupee8

SNG

00 HTM ESS

Page 1 of 1

Company Overview Management Statutory Financial We are Vedanta Review Reports Statements

Particulars	Unit	Year Ended March 31, 2015	Year Ended March 31, 2014		Year Endo March 31, 2			Year Ende March 31, 20	
Business Unit		Pov	wer			Iron-	-Ore		
				Met Coke Division	Pig Iron Division	Power Plant (WHR)	Met Coke Division	Pig Iron Division	Power Plant (WHR)
A. Power and Fuel Consumption									
Electricity									
Purchase Unit	MWH	2180	7909	7,263	161,683	27.22	6,865	149.307	40.31
Total Amount (Exc Demand Chgs)	₹ Crore	1.61	5.61	0.51	35.81	0.01	1.00	43.06	0.01
Rate/Unit	₹	7370	7080	0.7	2.2	3.7	1.5	2.9	2.4
Own generation Unit*	MWH	8,267,000	7,639,920	0.05	26.5	368468	0.5	114.6	262742
Unit per unit of fuel									
Cost/Unit	₹	2.01	2.1	117	28.66	0	10	21	0
Furnace Oil									
Quantity**	KL	3105	4642	Nil	Nil	Nil	Nil	Nil	Nil
Total Amount	₹ Crore	18.18	28.52	NA	NA	NA	NA	NA	NA
Average Cost per litre	₹	58.54	61.42	NA	NA	NA	NA	NA	NA
Diesel Oil	`								- ,
Quantity	KL			0.10	12.73	1.02	0.10	32.48	2.37
Total Amount	₹ Crore			0.001	0.076	0.006	0.001	0.207	0.015
Average Cost per litre / Unit per litre				0.001	0.070	0.000	0.001	0.207	0.018
of Oil	₹/KWH	r		59.7 / 5	59.7 / 3.5	59.7 / 5	63.64 / 5	63.64 / 3.5	63.64 / 5
Cost per Unit	₹ / KWII	<u>.</u>		117	29	131	13	19	118
L.P.G./LNG/Propane/IPA	<			11/	29	131	13	19	110
Quantity	MT			Nil	Nil	Nil	Nil	Nil	Nil
Total Amount	₹ Crore			NA	NA	NA NA	NA	NA NA	NA NA
Average Cost per litre	₹			NA	NA	NA	NA	NA	NA
Natural Briqutte/ Coal	MT	E (25 200	(120270	NIST	NEL	N!!	NI:1	NEI	NI:1
Quantity	MT	5,625,289	6139379	Nil	Nil	Nil	Nil	Nil	Nil
Total Amount	₹ Crore	1169.99	1234.77	<u>NA</u>	<u>NA</u>	NA	<u>NA</u>	<u>NA</u>	<u>NA</u>
Average Cost per MT	₹	2080	2011	NA	NA	NA	NA	NA	NA
B. Consumption per MT of									
Production									
Copper /Iron-Ore) (IIII				260	11 220/	1.7	202	1.4.000/
Electricity	MWH			15	268	11.32%	17	293	14.08%
Furnace Oil	KL			Nil	Nil	Nil	Nil	Nil	Nil
Diesel	KL			8.7	26.1	4.22	2.8	20.6	2.41
L.P.G./Propane/IPA	MT			NA NA	NA	NA NA	NA	NA	NA
Production of Cathode Alumina	MT			NA	NA	NA	NA	NA	NA
Electricity	Kwh/MT	,		NA	NA	NA	NA	NA	NA
Coal for Steam	MT/MT			NA NA	NA NA	NA NA	NA NA	NA NA	NA NA
Furnance Oil for Calcinaton	Kg/MT			NA NA	NA NA	NA NA	NA NA	NA NA	NA NA
Hot Metal	Kg/IVI I			IVA	IIA	IVA	INA	11/1	11/1
Electricty (Total AC for electrolysis									
and auxillary energy	Kwh/MT	,		NA	NA	NA	NA	NA	NA
Billet (including alloy rods)	12 (V11/1V11			1121	1171	1171	1171	1171	11/1
Electricity	Kwh/MT	,		NA	NA	NA	NA	NA	NA
Furnace Oil	KL			NA.	NA	NA NA	NA	NA	NA
Ingots						- 1,12		1.121	
Electricity	Kwh/MT	,		NA	NA	NA	NA	NA	NA
Furnace Oil	KL			NA	NA	NA	NA	NA	NA
Wire Rods								2.22	
Electricity	Kwh/MT			NA	NA	NA	NA	NA	NA
Furnace Oil	KL			NA	NA	NA	NA	NA	NA

This includes the WHRB Generation also. This includes the FO consumed in CPP also.

^{***} This includes Generation from DG Set also.



 VEDANTA LIMITED
 RR Donnelley ProFile
 hkrdoc1 11.6.19
 HKR pf_rend
 24-Jun-2015 03:32 EST
 942837 EX99_1 116
 11

 FORM 6-K
 SNG
 rupee10
 HTM ESS
 0

Page 1 of 2

Vedanta Limited (formerly known as Sesa Sterlite Ltd. / Sesa Goa Ltd.)

Annual Report 2014-15

Annexure E

FORM OF DISCLOSURE OF PARTICULARS WITH RESPECT TO TECHNOLOGY ABSORPTION RESEARCH AND DEVELOPMENT (R & D)

Copper business:

Specific areas in which R&D carried out by the company

- Copper recovery from Slag by dumping hot slag crushing floating.
- Nickel extraction from tank-house electrolyte.
- Briquetting of feed.
- Producing copper sulphate from tank-house electrolyte.
- Extraction of Tellurium from Anode Slime.
- Copper dust injection in Converter.

Benefits as a result of R&D

- Increase in copper recovery.
- Increase revenue.
- Increase productivity.

Future plan of action

• Order placement and project execution.

Expenditure on R&D

Capital : ₹ 5 Crore
 Recurring : Not applicable
 Total : ₹ 5 Crore

Iron Ore - Value Addition Business:

Specific areas in which R&D carried out by the company

- 20-40 mm Coke, which is a new product from MCD is being consumed in Blast Furnace 3.
- Replacement of graphite powder with PCI Coal in mould spraying solution of PCM.
- Installation of electromagnet in the product circuit of the sinter plant.

Benefits as a result of R&D

Optimum utilisation of natural resources & Reduction in COP.

- Unit-1 station battery bank replaced by PLANTE type, TUBULAR type in Unit-2,3.
- Modification of coal feeder O/L gate.
- Relocation of lube oil pump of Mills, PA fan & ID fans.
- Indigenisation of Bus-1, 400 KV breakers.
- Interconnection of Geho Pump Discharge line in Phase I & Phase II.
- Mill motor terminal box modification to prevent flashover.
- Mill Liners replacement with Hi chrome liners.
- Up gradation of Mill lubrication system.
- Surface treatment of ID fan impeller & casing.
- CAVT study & accordingly necessary modification in Boiler.
- Boiler modification completed in U#3 to minimise SH & RH spray quantity.

Aluminium Business:

Future plan of action:

Smelter Plant Jharsuguda:

- i. Advanced Pot Controller implementation and magnetic field compensation in pots.
- ii. Advanced Cathode for pots.
- iii. Use of VFD in pumps and fans.
- iv. Use of solar
- v. Cell in plant lighting and other office loads.
- vi. Use of sky pipe in CMW and Cast house.
- vii. Use of energy efficient LED and LEP lights for street lights.
- viii. Use of corrocoat coating for pumps of RPH.

CPP Plant Jharsuguda:

- i. Installation of VFD's for HT DRIVES.
- ii. Truck tippler for phase-2.



 VEDANTA LIMITED
 RR Donnelley ProFile
 hkrdoc1 11.6.19
 HKR pf_rend
 24-Jun-2015 03:32 EST
 942837 EX99_1 116
 11*

 FORM 6-K
 SNG
 rupee10
 HTM ESS
 0C

Page 2 of 2

- Reduction in COP.
- Improvement in Plant Availability & OEE.

Power Business:

Specific areas in which R&D carried out by the company Detailed study of debottlenecking and carried out some improvement projects, such as

 Commissioning ultrafiltration system to improve water chemistry & there by reducing make up water.



VEDANTA LIMITEDRR Donnelley ProFilehkrdoc1
11.6.19HKR aquim0ma24-Jun-2015 08:54 EST942837 EX99_1 1178'FORM 6-KSNGHTM ESS00

Page 1 of 1

We are VedantaCompany OverviewManagement OverviewStatutory ReportsFinancial Statements

Technology Absorption, Adaptation and Innovation

Efforts in brief made towards technology absorption, adaptation and innovation

Benefits derived as a result of

product development, import

above efforts e.g., product improvement, cost reduction,

Substitution

Copper Business:

- In house punching machine for P-S Convertor.
- Ceramic blades for paddle mixer.
- Matte pouring from SCF.
- High impact pneumatic hammers in WHRB.
- Replacement of CI with Alloy pipes in Acid plant.
- ISA Duct replacement.

Iron Ore - Value Addition Business:

- Relining of BF2 & change in furnace shell.
- Introduction of GPH in Blast Furnace 2.
- Non Drainable Runner in Blast Furnace 2.
- In house development of Process Monitoring Model using Visual Basic Programme via PLC Server.
- Usage of Maximum Low Grade Goan Iron Ore in Blast Furnace.
- Dust extraction system while charging coal cake in coke ovens.
- Increasing semisoft coal to 44% in coal blend & Introducing 5% PCI Coal in Coal Blend.

Aluminium Business:

CPP Plant Jharsuguda:

- Selective Soot blowing in boilers.
- Condenser Chemical Cleaning.

Copper Business:

- Improvement in Working environment.
- Increase productivity.

Iron Ore - Value Addition Business:

- Increase in productivity & consistent operation.
- Complete utilisation of Waste gas heat & Reduction in usage of Fuel rate.
- Reduction in generation of Secondary low value products.
- Reduction in Off Grade & Customer Satisfaction.
- Reduction in Cost of Production.
- Clean Environment.
- Reduction in Cost of Production.

Aluminium Business:

CPP Plant Jharsuguda:

- Reduction in flue gas temperature hence boiler efficiency.
- Improvement in Station Vacuum.

In case of imported technology (imported during the last 5 years reckoned from the beginning of the financial year), the following information may be furnished:

Copper Division	Technology imported Prebaked aluminium smelter and power plant equipment.	Year of import 2006	Has technology been fully absorbed Yes
Iron Ore - Value Addition Business:	Blast Furnace 3 with advanced Pulverised Coal Injection & O2 Enrichment facility/ Sintering Technology - Agglomeration of Iron	2012 [BF & SP)	Yes
	Ore, Coke, and Flux Fines into Sintered Lumps/ New Pig Casting Machine is Imported under EPCG	2014 [New PCM]	
Aluminium Business	Plant commissioned to its full capacity.	2006	Yes



 VEDANTA LIMITED
 RR Donnelley ProFile
 hkrdoc1 11.6.19
 HKR pf_rend
 24-Jun-2015 03:32 EST
 942837 EX99_1 118
 6

 FORM 6-K
 SNG
 HTM ESS
 0

Page 1 of 1

Vedanta Limited (formerly known as Sesa Sterlite Ltd. / Sesa Goa Ltd.)

Annual Report 2014-15

Report on Corporate Governance

Vedanta Limited aims to build sustainable value for its stakeholders. The goal of the Company is to create a world-class diversified natural resource company. The vision of the Company is to be the leading natural resources company and to build a progressive organisation that all the stakeholders are proud of. Sustainability is at the core of Vedanta's strategy, with a strong focus on health, safety and environment and on enhancing the lives of local communities. Through oversight, review, and counsel, the Board establishes and promotes Vedanta's business and organisational objectives and works towards achieving the same.

Company Philosophy on Corporate Governance

Corporate governance essentially involves balancing the interests of the many stakeholders in a company – these include its shareholders, management, customers, suppliers, financiers, government and the community, the system of rules, practices and processes by which a company is directed and controlled. It is about promoting corporate fairness, transparency and accountability. It ensures:

- Adequate disclosures and effective decision making to achieve corporate objectives;
- Transparency in business transactions;
- Statutory and legal compliances;
- Protection of shareholder interests;
- Commitment to values and ethical conduct of business

The Company believes that its affairs shall be conducted by following the best practices and principles, irrespective of its relation to the customers, employees, stakeholders or the community. Its Corporate Governance structure is based on the following principles:

- Trusteeship: A transparent and independent Board with a balanced composition and size can provide effective leadership to the Company. The Board is the trustee for all stakeholders.
- Aim: Accountability, independence, effective internal surveillance, voluntary legal compliance and governing rules and procedures drive the Company's Corporate Governance.
- Entrepreneurship: The Company empowers the management and employees, especially women, to showcase strength, ownership, innovation and passion to excel and lead.
- Creating value: The Company undertakes efficient resource management to enhance enterprise value and return on investment.

 Concern and respect for people and environment: The Company works for the society and community.

Board of Directors

The Board of Directors (the "Board") is the trustee to the stakeholders and is responsible for corporate strategy, drives strategic decisions, reviews major plans of action, including decisions concerning the

Company's capital, such as capital restructure, capital returns and security issue and buy backs, and so on. Besides, the plans of action also include risk policy, review and approval of annual budgets and business plans and monitor performance against corporate strategy on a regular basis.

Composition, Directorship and Meetings

As on March 31, 2015 the Board comprised of seven Directors with Mr. Navin Agarwal as Executive Chairman, Mr. Thomas Albanese Chief Executive Officer, Mr. Tarun Jain, Whole Time Director and Mr. Dindayal Jalan, Whole Time Director & Chief Financial Officer and three Independent Non-Executive Directors Mr. Naresh Chandra, Mr. Ravi Kant and Ms. Lalita D. Gupte.

Mr. Gurudas Kamat Independent Director ceased as a member of the Board effective January 27, 2015 on his demise. Pursuant to Clause 49 of the Listing Agreement, the Board of Directors of the Company shall have an combination of Executive and Non-Executive Directors and not less than fifty percent of the Board of Directors comprising non-executive Director. A vacancy of Independent Director was created on the demise of Mr. Kamat.

Ms. Anuradha Dutt was appointed as an Additional and Independent Director for a fixed term of three (3) years effective April 27, 2015 to April 26, 2018 subject to shareholders approval.

The names and categories of the Directors on the Board, their attendance at Board meetings during the year and at the last Annual General Meeting, as also the number of Directorships and Committee memberships held by them in other companies are given below in Table A.

During the FY 2014-15, six (6) board meetings were held and the gap between two meetings did not exceed one hundred and twenty days. The dates of the meeting held were April 29, 2014, July 29, 2014, September 5, 2014, October 29, 2014, January 29, 2015 and March 27, 2015.



VEDANTA LIMITEDRR Donnelley ProFilehkrdoc1
11.6.19HKR aquim0ma24-Jun-2015 08:54 EST942837 EX99_1 11911°FORM 6-KSNGHTM ESS00

Page 1 of 1

i aye i ui i

We are VedantaCompany OverviewManagement NatureStatutory ReportsFinancial Statements

Table A:

			luring the	Whether attended last AGM held on July 11,	Number of Directorships in other public	positions h	Committee** eld in other
Name of the Directors	Category		014-15	2014	companies		mpanies *
Navin Agarwal (1) (DIN: 00006303)	Executive Chairman	Held 6	Attended 6	Yes	3	<u>Member</u> Nil	<u>Chairman</u> Nil
Naresh Chandra (DIN: 00015833)	Independent Director	6	6	Yes	8	8	Nil
Gurudas Kamat (2) (DIN: 00015932)	Independent Director	6	4	Yes	NA	NA	NA
Ravi Kant (DIN: 00016184)	Independent Director	6	5	Yes	1	Nil	Nil
Lalita Dileep Gupte (DIN: 00043559)	Independent Director	6	6	Yes	5	3	Nil
Anuradha Dutt (DIN:00145124)(3)	Independent Director	Nil	Nil	No	Nil	Nil	Nil
Thomas Albanese (4) (DIN: 06853915)	Chief Executive Officer	6	6	Yes	_	Nil	Nil
Tarun Jain (5) (DIN: 00006843)	Whole Time Director	6	5	Yes	3	3	Nil
Dindayal Jalan (6) (DIN: 00006882)	Whole Time Director & Chief Financial Officer	6	6	Yes	4	2	1

- * excluding private limited companies, foreign companies and Companies under Section 8 of the Companies Act, 2013.
- ** only Audit Committee and Stakeholders Relationship Committee has been considered as per Clause 49 of the Listing Agreement.

Note: video/ tele-conferencing facilities were facilitated to members travelling in India or abroad for participation in the meeting on requirement basis.

Note:

- (1) Mr. Navin Agarwal was appointed as Executive Vice Chairman on August 17, 2013 for a period of five (5) years till July 31, 2018. He was re-designated as Chairman of the Company effective April 1, 2014.
- (2) On the sudden demise of Mr. G. D. Kamat he ceased to be an Independent Director effective January 27, 2015.
- (3) Ms. Anuradha Dutt was appointed as an Additional and Independent Director for a fixed term of three (3) years effective from April 27, 2015 to April 26, 2018 subject to shareholders approval.
- (4) Mr. Thomas Albanese was appointed Whole-time Director designated Chief Executive Officer for a term of three (3) years effective April 1, 2014 to March 31, 2017. This appointment was approved by the shareholders at the 49th Annual General Meeting held on July 11, 2014.
- (5) Mr. Tarun Jain was appointed Whole-time Director for a term of four (4) years effective April 1, 2014 to March 31, 2018. This appointment was approved by the shareholders at the 49th Annual General Meeting held on July 11, 2014.

- (6) Mr. Dindayal Jalan was appointed Whole-time Director designated as Chief Financial Officer effective April 1, 2014 to September 30, 2014 which was approved by the shareholders at the 49th Annual General Meeting held on July 11, 2014. This was further extended for a term of two (2) years effective October 1, 2014 to September 30, 2016 which was approved by shareholders through postal ballot results dated October 11, 2014.
- (7) The Independent Directors meets the criteria of being an Independent Director and an Independency certificate from them has been obtained.
- (8) The Independent Directors do not serve as Independent Director in more than seven listed companies and none of the Whole Time Directors serves as a Whole Time Director in more than three listed companies
- (9) The Term of the Independent Directors namely Mr. Naresh Chandra, Mr. Ravi Kant and Ms. Lalita D. Gupte has been fixed for a period of three years, i.e. January 29, 2015 to January 28, 2018.
- (10) None of the Independent Director is a member of more than ten committees or act as Chairman of more than five committees across all companies in which he / she is a member.
- (11) The Independent Directors of the Company meet the criteria of being an Independent Director as laid down in Clause 49 (II)(B) of the Listing Agreement.



VEDANTA LIMITED RR Donnelley ProFile 24-Jun-2015 03:32 EST 942837 EX99 1 120 HKR pf rend FORM 6-K SNG

Vedanta Limited (formerly known as Sesa Sterlite Ltd. / Sesa Goa Ltd.)

Annual Report 2014-15

Report on Corporate Governance

The Board Meetings in the ensuing year are decided tentatively well in advance and communicated to the Directors. The agenda along with the explanatory notes are generally sent in advance to the Directors. Additional meetings of the Board are held when deemed necessary by the Board.

Information given to the Board

The Company's Board is presented with detailed notes, along with the agenda papers. The Board periodically reviews the compliance status of all laws applicable to the Company, as certified by all the departmental heads as well as steps undertaken to rectify instances of non-compliances. The Company provides the following information to the Board through the agenda papers, presentations and discussions:

- Annual operating plans and budgets and any update thereof;
- Capital budgets and any updates thereof;
- Annual Accounts, Half-yearly and Quarterly results for the Company and operating divisions and business segments;
- Updates on all projects, formation of new special purposes vehicles and any new business being undertaken;
- Minutes of the meetings of the Audit Committee and other Committees of the Board;
- Information on recruitment and remuneration of senior officers just below the level of Board, including the appointment or removal of Chief Financial Officer and Company Secretary;
- Materially important show cause, demand, prosecution notices and penalty notices;
- Fatal or serious accidents, dangerous occurrences, any material effluent or pollution problems;
- Any material default in financial obligations to and by the Company, or substantial non-payment for goods sold by the Company;
- Any issue, which involves possible public or product liability claims of substantial nature, including any judgement or order which, may have passed strictures on the conduct of the Company or taken an adverse view regarding another enterprise that can have negative implications on the Company;
- Details of any joint venture or collaboration agreement;
- Transactions that involve substantial payment towards goodwill, brand equity or intellectual property;
- Significant labour problems and their proposed solutions.

- Quarterly details of foreign exchange exposures and the steps taken by management to limit the risks of adverse exchange rate movement, if material;
- Non-compliance of any regulatory, statutory nature or listing requirements and shareholders service such as nonpayment of dividend, delay in share transfer, etc.;
- Statement of significant transactions and arrangements entered by unlisted subsidiary Companies;
- Declaration of Dividend;
- General notices of interest of Directors:
- Internal audit findings (through the Audit Committee);
- Subsidiary companies minutes, financial statements, significant investments and other significant transactions and arrangements, if any.

As on March 31, 2015, the Company has 53 subsidiaries. The subsidiaries of the Company have their own independent Board and Management in place. The Board of the Company has oversight of the material subsidiaries of the company and periodical review of key decisions, expansion, major Capex, internal control etc. The minutes of the material subsidiaries is periodically presented to the Board.

Selection / Appointment procedure

The Nomination and Remuneration Committee (NRC) evaluates the balance of knowledge, skill, professional and functional expertise, industry orientation, gender, age etc. on the Board and, in the light of this evaluation, prepare and recommend to the Board, a description of the role and capabilities required for a particular appointment. The Committee in their nomination process and while making recommendations to the Board, endeavour to have an optimum combination of directors from different fields/walks such as Management, Legal, Finance, Marketing, Human Resources, Bureaucracy, Public Policy etc. and adequate representation of women directors on the Board.

Issuance of appointment letter to Independent Director -

The Directors, Mr. Ravi Kant was appointed in casual vacancy on January 28, 2014 and Mr. Naresh Chandra and Ms. Lalita D. Gupte were appointed in casual vacancy on March 29, 2014 as Independent Directors but were not specifically appointed under Section 149 of the Act for a fixed term, as the provisions were notified on April 2014.

Subsequently, the Shareholders of the Company by way of Postal Ballot on March 30, 2015, approved the appointment of the Directors as Independent Directors for a fixed term of 3 (three) years with effect from the date of approval of



VEDANTA LIMITED 24-Jun-2015 03:32 EST 942837 EX99 1 120 RR Donnelley ProFile hkrdoc1 11.6.19 HKR pf_rend FORM 6-K SNG HTM ESS

Page 2 of 2

Any significant development in human resources / industrial relations front like signing of wage agreement, implementation of voluntary retirement scheme, etc.;

Sale of material nature of investments, subsidiaries, assets, which is not in the normal course of business; appointment by the Board of Directors, i.e., January 29, 2015 up to January 28, 2018, not liable to retire by rotation.

Mr. Gurudas Kamat, Non-Executive Independent Director, who was appointed on December 22, 2005 ceased as an Independent Director effective January 27, 2015 on account of his sudden demise. Ms. Anuradha Dutt was appointed as an Additional and Independent Director for a fixed term of three (3) years effective from April 27, 2015 to April 26, 2018 subject to shareholders approval.



VEDANTA LIMITEDRR Donnelley ProFilehkrdoc1 11.6.19HKR aquim0ma24-Jun-2015 08:54 EST942837 EX99_1 12116FORM 6-KSNGrupee10 rupee8HTM ESS0

Page 1 of 2

We are VedantaCompany OverviewManagement OverviewStatutory ReportsFinancial Statements

Separate meetings of Independent Directors

A separate meeting of the Independent Directors was held on March 27, 2015 wherein the Independent Directors discussed the process of evaluating the performance of the non-independent directors and the Board as a whole, performance of the Chairperson of the Company taking into account the views of executive directors and non-executive directors, assessed the quality, quantity and timelines of flow of information between the Company management and the Board for the Board to effectively and reasonably perform their duties.

Board Familiarisation and Induction Programme

The Familiarisation Programme ("the Programme") for Independent Directors of the Company familiarises their roles, rights, responsibilities in the Company, nature of the industry in which the Company operates, business model of the Company, etc., through various programmes. The Company circulates news and articles related to the industry on a regular basis and may provide specific regulatory updates and provide an opportunity to the Independent Directors to interact with the senior leadership team of the Company and help them to understand the Company's strategy, business model, operations, service, markets, organisation structure, finance, human resources, technology, quality,

facilities and risk management and such other areas as may arise from time to time.

The Company further follows a system of 'Orientation Programme' for any new Director who joins the Company's Board. The concerned Director is taken through an orientation process, which includes plant visits and detailed presentation of the process and business of the Company, meeting with unit level and Senior Management team. The information / details about the Company from its date of incorporation, its growth, corporate actions, corporate acquisitions and plant visits to understand better the operational activities are presented to the newly inducted Board members.

The Independent Director visited the Company's Iron Ore unit and principal subsidiary Company Cairn India Ltd. Barmer location and Hindustan Zinc Ltd. Chanderiya and Aqucha mines.

Remuneration of Directors

Information on remuneration of directors during the year ended March 31, 2015 is set forth in Table B below.

Table B: Remuneration paid or payable to Directors for the year ended March 31, 2015 and relationship with each other

Name of the Director	Relationship with other Directors	Sitting Fees ¹	Salary and Perquisites	Provident and Superannuation Funds	Commission to non- executive directors / performance incentive for the Executive Directors ²	_Total_	(T in Crore) No. of Stock- holding options of the Holding Company 3
Navin Agarwal	None		9.09	1.28	3.75	14.12	3,67,500
Naresh Chandra	None	0.054			0.55	0.604	<u> </u>
Gurudas Kamat	None	0.034	_		0.458	0.492	
Ravi Kant	None	0.049			0.55	0.599	_
Lalita Dileep Gupte	None	0.048	_		0.55	0.598	
Anuradha Dutt	None	NA			NA	NA	_
Thomas Albanese	None	_	5.31	0.49	_	5.80	1,70,000
Tarun Jain	None	_	6.54	0.74	1.75	9.03	2,41,750
Dindayal Jalan	None		3.13	0.15	0.85	4.13	1,14,000

Notes:

- 1. Sitting fees are paid for Board level Committees like Audit Committee, Stakeholders Relationship Committee, Nomination and Remuneration Committee and Corporate Social Responsibility Committee.
- 2. Commission to Non-Executive Independent Directors is payable for the financial year ended March 31, 2015. With respect to Executive Directors (Mr. Navin Agarwal, Mr. Thomas Albanese, Mr. Tarun Jain and Mr. D. D. Jalan), a performance based payment was made. The payment is based on both operational and financial performance of the Company.
- 3. The Company's holding Company, Vedanta Resources Plc. has granted its stock options to Company's Executive Directors. The fair value for the year in relation to option granted to Mr. Navin Agarwal is ₹ 0.96 Crore, Mr. Tarun Jain is ₹ 1.96 Crore and Mr. Dindayal. Jalan is ₹ 1.07 Crore.



942837 EX99 1 121 **VEDANTA LIMITED** RR Donnelley ProFile 24-Jun-2015 08:54 EST hkrdoc1 11.6.19 HKR aquim0ma

SNG

HTM ESS

Code of business Conduct and Ethics

FORM 6-K

The Company has a well-defined and approved 'Code of Business Conduct and Ethics' ('Code of Conduct' / 'CoC') applicable to all Board members, Senior Management and employees of the Company, which also includes the applicable provisions of the U.K. Bribery Act, 2010. The CoC is available on the Company's website (www.vedantalimited.com). All Board members and Senior Management personnel have affirmed compliance with the Code. The Chief Executive Officer (CEO) has also confirmed and certified the same (certification is enclosed at the end of this report). As an issuer of securities in the United States, the Company is subject to the US Foreign Corrupt Practices Act (FCPA). Other countries where

we do business have their own anti-corruption laws. Accordingly, the Company, its subsidiaries and affiliates and all officials that act on behalf of the Company, its subsidiaries and affiliates comply fully with the FCPA and all applicable anti-corruption laws, in doing business anywhere in the world. Pursuant to Clause 49 (II)(E)(3) the Code of Conduct was suitably amended incorporating the duties of Independent Directors as per the Act, 2013.

Vigil Mechanism / Whistle blower Policy

As part of the Code of Conduct, the Company has a Whistle blower Policy, where any instance of non-adherence to the Policy or any observed unethical behaviour is to be brought to the attention of the Group Head of Management Assurance Services. During the year, the concerns reported under this mechanism have been scrutinised and appropriate actions undertaken. It is also confirmed that no personnel has been denied access to the Audit Committee.



 VEDANTA LIMITED
 RR Donnelley ProFile
 hkrdoc1 11.6.19
 HKR abada0ma
 24-Jun-2015 03:53 EST
 942837 EX99_1 122
 3

SNG HTM ESS 00

Page 1 of 2

Vedanta Limited (formerly known as Sesa Sterlite Ltd. / Sesa Goa Ltd.)

Annual Report 2014-15

Report on Corporate Governance

FORM 6-K

Accounting Treatment in preparation of financial statements

The financial statements of the Company have been prepared on an accrual basis under historical cost convention and in accordance with Generally Accepted Accounting Principles in India to comply with the Accounting Standards specified under Section 133 of the Companies Act, 2013, read with Rule 7 of the Companies (Accounts) Rules 2014 and the relevant provisions of the Companies Act, 2013.

Insider Trading Prohibition Policy

The Securities and Exchange Board of India vide notification dated January 15, 2015 notified The Securities and Exchange Board of India (Prohibition of Insider Trading) Regulations, 2015 which shall be effective from May 15, 2015. The Company has amended its Insider Trading Prohibition Policy accordingly. The Company Secretary is the Compliance Officer.

The Company has instituted a comprehensive code of conduct for its directors, management and officers and the other connected persons with the Practices and Procedures for Fair Disclosure of Unpublished Price Sensitive Information, guidelines and procedures to be made while dealing with shares of the Company including the consequences of violations if any. The code clearly specifies, among other matters, that the Directors and specified employees of the Company can trade in the shares of the Company only during 'Trading Window Open Period'. The trading window is closed during the time of declaration of results, dividend and material events, etc. as per the Code. Disclosure of shareholding is taken from all the directors and Designated Employees and other connected persons of the Company.

Committees of The Board

Audit Committee

The purpose of the Audit Committee (the "Audit Committee") is to assist the Board with its oversight responsibilities. Section 177 of the Companies Act, 2013 ('Act') states that the Audit Committee of the Company shall act in accordance with the Terms of Reference (TOR) specified by the Board. In accordance of the above provisions of the Act and also taking into account the provisions of the Clause 49 of the Listing Agreement with the Stock Exchanges and NYSE Listing Manual, the Audit Committee will be responsible for the matters arising from terms of reference more particularly as stated in the Audit Charter, approved by the Board of Directors.

The functions of the Company's Audit Committee include:

• Oversight of the Company's financial reporting process

- Matters required to be included in the Director's Responsibility Statement to be included in the Board's report in terms of Clause (2c) of sub-section (3) of Section 134 of the Companies Act, 2013;
- Changes, if any, in accounting policies and practices and reasons for the same
- Major accounting entries involving estimates based on the exercise of judgment by management;
- Significant adjustments made in the financial statements arising out of the audit findings;
- Compliance with listing and other legal requirements relating to financial statements;
- Disclosure of any related party transactions;
- Qualifications in the draft audit report;
- Reviewing, with the management, the quarterly financial statements before submission to the Board for approval;
- Reviewing, with the management, the statement of uses / application of funds raised through an issue (public issue, rights issue, preferential issue, and so on), the statement of funds utilised for the purposes other than those stated in the offer document / prospectus / notice and the report submitted by the monitoring agency monitoring the utilisation of proceeds of a public or rights issue, and making appropriate recommendations to the Board to take up steps in this matter;
- Reviewing and monitoring the auditor's independence and performance, and effectiveness of audit process;
- Approval or any subsequent modification of transactions with related parties;
- Scrutiny of inter-corporate loans and investments;
- Valuation of undertakings or assets of the Company, wherever it is necessary;
- Evaluation of internal financial controls and risk management systems;
- Reviewing, with the management, performance of statutory and internal auditors, adequacy of the internal control systems of the Company;
- Reviewing the adequacy of internal audit function, if any, including the structure of the internal audit department, staffing and seniority of the official heading the department, reporting structure coverage and frequency of internal audit;
- Discussion with internal auditors any significant findings and follow up thereon;
- Reviewing the findings of any internal investigations by



 VEDANTA LIMITED
 RR Donnelley ProFile
 hkrdoc1 11.6.19
 HKR abada0ma
 24-Jun-2015 03:53 EST
 942837 EX99_1 122
 3*

SNG

HTM ESS 0

Page 2 of 2

and the disclosure of its relevant information to ensure that the financial statement is correct, sufficient and credible:

FORM 6-K

- Recommending to the Board, the appointment, re-appointment and, if required, the replacement or removal of the statutory auditor and the fixation of audit fees:
- Approval of payment to statutory auditors for any other services rendered by the statutory auditors;
- Reviewing, with the management, the annual financial statements before submission to the Board for approval, with particular reference to:

the internal auditors into matters where there is suspected fraud or irregularity or a failure of internal control systems of a material nature and reporting the matter to the Board;



VEDANTA LIMITEDRR Donnelley ProFilehkrdoc1
11.6.19HKR aquim0ma24-Jun-2015 08:54 EST942837 EX99_1 1234'FORM 6-KSNGHTM ESS00

Page 1 of 2

We are VedantaCompany Management OverviewManagement ReportsStatutory ReportsFinancial Statements

- Discussion with statutory auditors before the audit commences, about the nature and scope of audit as well as post-audit discussion to ascertain any area of concern;
- Looking into the reasons for substantial defaults in the payment to the depositors, debenture holders, shareholders (in case of non-payment of declared dividends) and creditors;
- Investigate any activity within its terms of reference and to seek any information it requires from any employee;
- Obtain legal or other independent professional advice and to secure the attendance of outsiders with relevant experience and expertise, when considered necessary;
- Review of independence of auditors;
- Reviewing the implementation of applicable provisions of the Sarbanes-Oxley Act, 2002;
- Recommendation and appointment of the cost auditors;
- Reviewing the Company's risk management policies and functioning of the Whistle blower Mechanism;
- Approval of appointment of Chief Financial Officer (CFO) (i.e. the Whole Time Finance Director or any other person heading the finance function or discharging that function) after assessing the candidate's qualifications, experience and background, and others;
- Reviewing any changes in the accounting policies or practices, as compared to the last completed financial year, and commenting on any deviation from the Accounting Standards; and
- Carrying out any other function as is mentioned in the terms of reference of the Audit Committee.

The Company has systems and procedures in place to ensure that the Audit Committee mandatorily reviews:

- Management Discussion and Analysis of financial condition and results of operations;
- Statement of significant related party transactions (as defined by the Audit Committee) submitted by the management;
- Management letters/letters of internal control weaknesses issued by the statutory auditors;
- Internal audit reports relating to internal control weaknesses; and
- Appointment, removal and terms of remuneration of the Chief Internal Auditor shall be subject to review by the Audit Committee.

The Company's Audit Committee reviews the financial statements of the subsidiary companies, during the year. It also reviewed the investments made by the subsidiary companies, minutes of the Audit Committee meeting of those companies and statement of all significant transactions and arrangements entered into by the subsidiary companies. No Indian subsidiary of the Company falls under the term material non-listed Indian subsidiary as defined under Clause 49 of the Listing Agreement.

The Audit Committee is also appraised on information with regard to related party transactions by being presented with:

- A statement in summary form of transactions with related parties in the ordinary course of business;
- Details of material individual transactions with related parties, which are not in the normal course of business; and
- Details of material individual transactions with related parties or others, which are not on an arm's length basis, along with the management's justification for the same.

Composition, names of members and attendance during the year

As on March 31, 2015, the Audit Committee comprised of three Independent Directors.



VEDANTA LIMITEDRR Donnelley ProFilehkrdoc1 11.6.19HKR aquim0ma24-Jun-2015 08:54 EST942837 EX99_1 1234*FORM 6-KSNGHTM ESS0C

Page 2 of 2

Table C: Composition of the committee and the details of meetings attended by the members

			tings during r 2014-15
Name of the Member	Category	Held	Attended
Lalita D. Gupte (Chairperson)	Independent Director	5	5
Ravi Kant	Independent Director	5	4
Naresh Chandra	Independent Director	5	5
G. D. Kamat *	Independent Director	5	3

^{*} Mr. G. D. Kamat ceased as member effective January 27, 2015 on his demise.



VEDANTA LIMITEDRR Donnelley ProFilehkrdoc1 11.6.19HKR abada0ma24-Jun-2015 04:21 EST942837 EX99_1 1244FORM 6-KSNGrupee10HTM ESS0

Page 1 of 2

Vedanta Limited (formerly known as Sesa Sterlite Ltd. / Sesa Goa Ltd.)

Annual Report 2014-15

Report on Corporate Governance

Five Audit Committee Meetings were held during the financial year ended March 31, 2015 and the gap between two meetings did not exceed one hundred twenty days. The dates on which the Audit Committee Meetings were held are as follows: April 28, 2014, July 28, 2014, October 28, 2014, January 28, 2015 and March 27, 2015.

The Audit Committee Meetings are usually held at the Registered Office of the Company or Corporate Office in Mumbai and are attended by the CEO, Executive Director, Director Finance (Designate) and the representatives of Statutory Auditors and Internal Auditors. The Company Secretary & AVP - Legal, acts as the Secretary to the Audit Committee. The representatives of the Statutory Auditors are permanent invitees to the meeting. They have attended all the meetings during the year.

Nomination and Remuneration Committee

The Nomination & Remuneration Committee establishes the principles for the selection of candidates to the Board of Directors, selects candidates for the election or re-election to the Board of Directors and prepares a proposal for the Board of Directors' decision.

The scope of the Committee

- Assist the Board in identifying, interviewing and recruiting candidates including criteria for the independence evaluation of the Board of Directors;
- Annually evaluate and report to the Board on the performance and effectiveness of the Board to facilitate the directors fulfilling their responsibilities in a manner that serves the interests of members of the organisation;

- Obtain or perform an annual evaluation of the Committee's performance and make applicable recommendations;
- Review, at least once a year, the independence of the members of the Board of Directors;
- Obtain or perform an annual evaluation of the Committee's performance and make applicable recommendations;
- Review the framework and processes for motivating and rewarding performance at all levels of the organisation; the resulting compensation awards, and make appropriate proposals for Board approval. In particular, recommending all forms of compensation to be granted to Directors, senior management and other employees of the Company;
- Review of the Company's Share Based Employee Benefit Scheme(s), if any, including overseeing the administration of the Scheme(s), formulating the necessary terms and conditions for such Scheme(s) like quantum of options/rights to be granted, terms of vesting, grant options/rights to eligible employees, in consultation with management; and allotment shares/other securities when options/ rights are exercised etc. and recommend changes as may be necessary; and
- Regularly review and make recommendations about changes to the charter of the Nominations Committee.

Composition, names of members and attendance during the year

As of March 31, 2015, the Nomination & Remuneration Committee comprised of Independent Directors & Non-Executive Directors.

Table D: Composition of the Committee and the details of meetings held and attended by the members

		the year 2014-15		
Name of the Member	Category	Held	Attended	
Naresh Chandra (Chairman)	Independent Director	5	5	
Navin Agarwal *	Executive Chairman	5	1	
Ravi Kant	Independent Director	5	5	
G. D. Kamat **	Independent Director	5	3	
Thomas Albanese ***	Chief Executive Officer	5	2	
Tarun Jain ****	Whole Time Director	5	3	

^{*} appointed effective October 29, 2014. During his tenure in the Committee, he did not chair any of the meeting.

^{**} Mr. GD Kamat ceased as member effective January 27, 2015 on his demise

^{***} ceased as a member with effect from October 29, 2014

^{****} ceased as a member with effect from March 27, 2015



VEDANTA LIMITED RR Donnelley ProFile 11.6.19 HKR abada0ma 24-Jun-2015 04:21 EST 942837 EX99_1 124 4

SNG

Page 2 of 2

HTM ESS

Five Remuneration Committee Meetings were held during the financial year ended March 31, 2015 i.e. July 29, 2014, September 5, 2014, October 28, 2014, January 28, 2015 and March 27, 2015.

Managing and Executive Directors

FORM 6-K

The Company pays remuneration to its Whole-time Directors i.e. Chairman, CEO and CFO by way of salary, commissions, performance linked pay and perquisites and other benefit as per the terms agreed and executed with the Company. The remuneration is approved by the Board of Directors and is within the overall limits approved by shareholders of the Company.

Non-Executive Directors

Remuneration of the Non-Executive Directors of the Company by way of sitting fees and commission is decided by the Board of Directors. Payment of commission to any individual Non-Executive Director is determined by the Board and is broadly based on attendance, contribution at the Board Meetings and various Committee Meetings as well as time spent on various issues other than at these meetings. The Company pays sitting fees of ₹ 50,000 per Board Meeting, ₹ 50,000 per Audit Committee Meeting and ₹ 10,000 for other Committee Meetings to the Directors other than the Whole-time Directors.



VEDANTA LIMITEDRR Donnelley ProFilehkrdoc1 11.6.19HKR aquim0ma24-Jun-2015 08:54 EST942837 EX99_1 12511FORM 6-KSNGHTM ESS0

Page 1 of 2

We are VedantaCompany OverviewManagement OverviewStatutory ReportsFinancial Statements

Additional Information on Directors seeking re-appointment at the ensuing Annual General Meeting Mr. Thomas Albanese, DIN: 06853915

Name of the DirectorThomas AlbaneseDate of BirthSeptember 9, 1957

Qualification Mr. Thomas Albanese holds a Bachelor's degree in Mineral Economics and a Master's in

Mining Engineering from the University of Alaska.

Specialised Expertise Mr. Albanese has rich experience and knowledge in mining and received the 'Mining

Foundation of the Southwest' 2009 American Mining Hall of Fame Award, for his dedication, knowledge, leadership and inspiration to his peers in the mining industry.

Experience Mr. Albanese has an experience of more than three decades in the area of mining and

natural resources. Prior to joining the Company, he was CEO of Rio Tinto Plc, a global

diversified mining company from May 2007 to January 2013.

No. of shares held in the Company N

Directorship in Companies Listed / Unlisted Public Companies

Vedanta Limited (formerly Sesa Sterlite Limited)

Private Companies / Sec 8 Companies

None

Foreign Companies

Vedanta Resources Plc

Konkola Copper Mines

Franco Nevada

Committee Positions Member

Corporate Social Responsibility

Vedanta Limited (formerly Sesa Sterlite Limited)

Ms. Anuradha Dutt, DIN: 00145124

Name of the DirectorAnuradha DuttDate of BirthAugust 28, 1957

Qualification Ms. Dutt earned her LL.M. from Columbia University, New York, USA, and her LL.B.

from University of Delhi and has done her undergraduate degree in B.A. (Honours) History

from St. Stephens' College, Delhi University.

Specialised ExpertiseMs. Dutt is a prominent member of the legal community and brings more than three decades

of experience in the legal field and has made substantial contributions to the field of law.

No. of shares held in the Company

Nil

Directorship in Companies

Listed / Unlisted Public Companies

Vedanta Limited (formerly Sesa Sterlite Limited)

Private Companies / Sec 8 Companies

Lexnovum Consultaire Private Limited

Morrisett Litigators Private Limited

• D & M Corporate Consultants Private Limited



VEDANTA LIMITED RR Donnelley ProFile hkrdoc1 11.6.19 HKR aquim0ma 942837 EX99_1 125 FORM 6-K HTM ESS 00 Page 2 of 2 SNG Advent Corporate Services Private Limited Barkha Dutt Media Private Limited **Partner** Dutt & Menon DuttMenon DunmorrSett **Foreign Companies** None **Committee Positions** Member Nil



VEDANTA LIMITED RR Donnelley ProFile hkrdoc1 11.6.19 HKR cruzm2ma 24-Jun-2015 02:44 EST 942837 EX99_1 126 5
FORM 6-K SNG HTM ESS 0

Page 1 of 2

Vedanta Limited (formerly known as Sesa Sterlite Ltd. / Sesa Goa Ltd.)

Annual Report 2014-15

Report on Corporate Governance

Policy determining material subsidiaries

A policy formulating for determining material subsidiaries has been approved by the Board of Directors of the Company to determine the material subsidiaries of the Company and to provide the governance framework for such material subsidiaries.

The Policy as given below:

- The Company, without the prior approval of the members by Special Resolution, shall not:
 - dispose shares in Material Subsidiaries that reduces its shareholding (either on its own or together with other subsidiaries) to less than 50%; or cease the exercise of control over the Subsidiary; except in cases where such disinvestment is made under a scheme of arrangement duly approved by a Court / Tribunal.
 - sell, dispose or lease the assets amounting to more than twenty percent of the assets of the material subsidiary on an aggregate basis during a financial year, unless the sale / disposal/ lease is made under a scheme of arrangement duly approved by a Court / Tribunal.
- All material subsidiaries of the Company shall endeavour to seek in principle approval of the Vedanta Board or the Committee of Directors of the Board of Vedanta on certain matters reserved for the Board of Vedanta.
- The Audit Committee of Board of the Company shall review the financial statements, in particular, the investments made by the unlisted subsidiary Company on an annual basis.
- The minutes of the Board Meetings of the Unlisted Subsidiary Companies shall be placed before the Board of the Company on periodical basis.
- The Management of the Company shall on a half yearly basis bring to the attention of the Board of Directors of the Company, a statement of all Significant Transactions and Arrangements entered into by the unlisted subsidiary company.
- The Management shall present to the Audit Committee annually the list of such subsidiaries together with the details of the materiality defined herein.
- One Independent Director of the Company shall be a director on the Board of the Material Non-Listed Indian Subsidiary Company.

The detailed policy on the material subsidiaries is available on the Company's website www.vedantalimited.com

- Identification of Related Parties (RP) disclosures by Directors / Key Managerial Personnel including holding and subsidiary companies, associate, joint ventures by reviewing the group structure.
- Identification of Related Party Transactions (RPT) –
 Transactions which are likely to be entered into with each
 related party and estimate value of such transactions
 before the beginning of each financial year to obtain
 necessary approvals in accordance with the policy.
- Identification of transaction, whether it is in the ordinary course of business RPT that are a part of regular operating activities and connected financial activities among RP of any organisation in similar business and size are considered to be in ordinary course of business.

Risk Management Committee

The purpose of the Risk Management Committee (RMC) of the Board of Directors (Board) of the Company is to assist the Audit Committee and the Board in fulfilling its Corporate Governance oversight responsibilities with regard to the identification, evaluation, and mitigation of operational, strategic and external environment risks. The Committee has overall responsibility for monitoring and approving the risk policies and associated practices of the Company. RMC shall function in accordance with the terms of reference covered under this Charter, such additional provisions as may be stipulated under Listing Agreement with Stock Exchanges, the Companies Act, 2013 (the Act) and other statutes or any modification or re-enactment thereof and best practices as may be specified by the Board from time to time.

Scope and Responsibility

- annually review and approve the Risk Management Policy and associated frameworks, processes and practices of the Company.
- ensure that the Company is taking appropriate measures to achieve prudent balance between risk and reward in both ongoing and new business activities.
- evaluate significant risk exposures of the Company and assess managements action to mitigate the exposures in a timely manner.
- coordinate its activities with the Audit Committee in instances where there is no overlap with audit activities.
- form and delegate authority to subcommittees when appropriate.
- make regular reports to the Board.
- have access to any internal information necessary to fulfill its oversight role. The Committee shall also have



VEDANTA LIMITEDRR Donnelley ProFilehkrdoc1 11.6.19HKR cruzm2ma24-Jun-2015 02:44 EST942837 EX99_1 1265FORM 6-KSNGHTM ESS0

Page 2 of 2

Policy on dealing with Related Party Transactions

During the financial year, the Company entered into transactions with Related Parties defined under the Companies Act, 2013 and Clause 49 of the Listing Agreement were done on arm's length basis and in the ordinary course of business as per the Related Party Transaction Policy (RTP) of the Company, which was amended from time to time to align with the applicable laws/ regulations. The policy that is adopted in relation to RPT is given below and is available on the Company's website www.vedantalimited.com

authority to obtain advice and assistance from internal or external legal, accounting or other advisors.

Composition, names of members and attendance during the year

As of March 31, 2015, the Risk Management Committee comprised of Independent Directors, Non-Executive Directors and Senior Executive.



VEDANTA LIMITEDRR Donnelley ProFilehkrdoc1 11.6.19HKR aquim0ma24-Jun-2015 08:54 EST942837 EX99_1 12717'FORM 6-KSNGHTM ESS00

Page 1 of 2

We are VedantaCompany Management OverviewManagement Review Review ReportsStatutory Financial Statements

Table E: Composition of the Committee and the details of meetings held and attended by the members

			tings during r 2014-15
Name of the Member	Category	Held	Attended
Thomas Albanese	Chief Executive Officer	1	1
Tarun Jain	Whole Time Director	1	1
D. D. Jalan	Whole Time Director & CFO	1	1
Dilip Golani	Director - Management Assurance System &		
	Information Technology	1	1

The Committee shall induct on rotation basis One Business / Subsidiary CEO as its member, nominate one of the Senior Executive of the Company/Group to be the Risk Officer and the Company Secretary is the Secretary of the Risk Management Committee.

Stakeholders' Relationship Committee

The Company has constituted a Stakeholders Relationship Committee of Directors to look into the redressal of complaints of investor such as transfer or credit of shares, non-receipt of dividend/ notices/ annual reports, etc.

Table F: Composition of the Committee and details of meetings held and attended by its members

			tings during 2014-15
Name of the Member	Category	Held	Attended
G. D. Kamat – Chairman *	Independent Director	3	3
Naresh Chandra **	Independent Director	3	3
Lalita D Gupte	Independent Director	3	3
D. D. Jalan	WTD and CFO	3	3

^{*} on sudden demise ceased as member effective January 27, 2015

Three meetings of the Committee were held during the Financial year ended March 31, 2015 i.e. April 28, 2014, July 28, 2014 and October 28, 2014.

The Committee reviews investor related issues and recommends measures to improve investor services. Minutes of the Shareholders/Investors Grievance Committee Meetings are circulated to the members of the Board.

Name, designation and address of Compliance Officer:

Mr. Rajiv Choubey, Company Secretary and AVP - Legal

Sesa Ghor, Patto, Phone: + 91 832 2460720 Panaji – Goa Fax: + 91 832 2460721

Email: comp.sect@vedanta.co.in

Table G: Number and nature /request of grievances for FY 2014-15

Sr no	Nature of complaints /letters and correspondence	Received	Danlind	Closing Balance
Sr. no			Replied	Dalance
1	Share Transfers	431	431	
2	Transmission of Shares /Deletion of the name of the share certificate	510	510	_
3	Change of Address /Updation of bank mandates / ECS /Updation of			
	signature	1,157	1,157	—
4	Conversion into Remat & Demat /Split	1,281	1,281	
5	Issuance of duplicate share certificates	201	201	_

^{**} ceased to be Member of the Committee effective March 26, 2015



VEDANTA I	IMITED RR Donnelley ProFile hkrdoc1 11.6.19	HKR aquim0ma	24-Jun-2015 08:54 EST	942837	7 EX99_1 127	17*
FORM 6-K		SNG			HTM ESS	00
					Page 2 o	f 2
6	Revalidation of dividend warrants		855	855	_	
7	Clarification on shares transfers /Stop Transfers		1,177	1,177		
8	Non-receipt of shares / new face value shares		704	704		
9	Registration of Power of Attorney		20	20		
10	Non-receipt of dividend		524	524		
11	Non-receipt of Annual Reports		60	60		
12	Inclusion / Updation of Nominee Shareholder		17	17		
13	Communication to be in physical mode		225	225		
14	Misc. requests / grievances		380	380	_	



VEDANTA LIMITEDRR Donnelley ProFilehkrdoc1 11.6.19HKR abada0ma24-Jun-2015 03:17 EST942837 EX99_1 1287FORM 6-KSNGHTM ESS0

Page 1 of 2

Vedanta Limited (formerly known as Sesa Sterlite Ltd. / Sesa Goa Ltd.)

Annual Report 2014-15

Report on Corporate Governance

Sr. no	Nature of complaints /letters and correspondence	Received	Replied	Closing Balance
15	Complaints received through Stock Exchanges, SEBI and Ministry of			
	Corporate Affairs	_		—
	(a) Non receipt of shares	16	16	_
	(b) Non receipt of dividends	9	9	_
	(c) Non receipt of Annual Reports	2	2	
	(d) Non receipt of redemption payments	3	3	_
	(e) Non updation of signatures	1	1	
	(f) Sub-judice matters	1	1	_
	(g) Transmission of shares	1	1	
	Total	7,575	7,575	

There were no outstanding complaints as on March 31, 2015.

Share Transfer Committee

The transfer of equity shares of the Company is approved by the Share Transfer Committee, which meets regularly to approve share transfers. The Committee comprises of the following Executive Director and Executives of the Company: The Share Transfer Committee members are Mr. D. D. Jalan, WTD & CFO, Mr. G.R. Arun Kumar, Deputy CFO and Mr. Rajiv Choubey, Company Secretary & AVP - Legal. There were 25 meetings held during the year ended March 31, 2015. The number of pending share transfers as on March 31, 2015 was Nil.

Corporate Social Responsibility Committee

The Company's Corporate Social Responsibility (CSR) Committee was constituted at the Board Meeting held on March 29, 2014 effective April 1, 2014 with Mr. Naresh Chandra, Chairman, Mr. Ravi Kant,

Mr. Thomas Albanese and Mr. Tarun Jain as members. The CSR Policy as recommended by the Committee was approved by the Board in its meeting held on July 29, 2014.

The primary function of the CSR Committee is to:

- Focus on the Committee's area and the impact on the overall socio-economic growth and empowerment of the Indian people.
- Review the policy at regular intervals and recommend the amendment to the policy time to time.
- Recommend the amount of expenditure to be incurred on the activities referred as per the approved policy and the Companies Act, 2013.

During the year the CSR Committee meeting was held on July 28, 2014.

Table H: Composition of the Committee and details of meetings held and attended by its members

			No. of meetings during the year 2014-15		
Name of the Member	Category	Held	Attended		
Mr. Naresh Chandra, (Chairman)	Independent Director	<u> </u>	1		
Mr. Ravi Kant	Independent Director	1	1		
Mr. Thomas Albanese	CEO	1	1		
Mr. Tarun Jain	WTD	1	1		

General Meetings

Table I: Last Three Annual General Meetings:

Year	Location	Date & Time	Special Resolutions passed
2011-2012	Dinanath Mangeshkar Kala	July 3, 2012 at	None
	Mandir Auditorium at Kala	10.00 am	
	Academy, Panaji, Goa		



VEDANTA LIMITED 24-Jun-2015 03:17 EST RR Donnelley ProFile hkrdoc1 11.6.19 HKR abada0ma 942837 EX99 1 128 FORM 6-K SNG HTM ESS Page 2 of 2 2012-2013 Hotel Mandovi, Panaji Goa June 27, 2013 at None 10.00 am July 11, 2014 at 2013-2014 Main Hall of Institute Menezes Re-appoint Mr. M. S. Mehta as Whole Time Director designated as Chief Executive Officer for the period Braganza, Panaji, Goa 11.00 am January 1, 2014 to March 31, 2014 Appoint Mr. Thomas Albanese as Whole Time Director, designated as Chief Executive Officer for the period April 1, 2014 to March 31, 2017 Appoint Mr. Tarun Jain as Whole Time Director for the period April 1, 2014 to March 31, 2018 Appoint Mr. Dindayal Jalan as Whole Time Director designated as Chief Financial Officer for the period April 1, 2014 to September 30, 2014 Payment of commission to Independent / Non-Executive Directors of the Company Payment of commission to Independent / Non-Executive Directors of the Company and erstwhile Sterlite Industries (India) Limited



VEDANTA LIMITEDRR Donnelley ProFilehkrdoc1 11.6.19HKR aquim0ma24-Jun-2015 08:54 EST942837 EX99_1 1299FORM 6-KSNGrupee8HTM ESS0

Page 1 of 2

We are VedantaCompany OverviewManagement OverviewStatutory ReportsFinancial Statements

Postal ballot

The Notice dated September 5, 2014 was sent to the members of the Company and the last date for receipt of postal ballot forms and e-voting was Friday, October 10, 2014 and the results were declared on Saturday, October 11, 2014. Advocate R. G. Ramani from Panaji, Goa was appointed as the Scrutinizer to conduct the postal ballot voting process in a fair and transparent manner. The postal ballot notice and the results were made available on the Company's website www.vedantalimited.com (www.vedantalimited.com

Table J: Details of the voting results

c RESOLUTION		ASSENT			DISSENT			INVALID			TOTAL	
	No. of Share- holders Voted	No. of Shares	% of total shares received through postal ballot	No. of Share- holders Voted	No. of Shares	% of total shares received through postal ballot	No. of Share- holders Voted	No. of Shares	% of total shares received through postal ballot	No. of Share- holders Voted	No. of Shares	% of total shares received through postal ballot
1 Special Resolution for increase in borrowing limits of the Company as per the provisions of Section 180(1)(c) of the Companies Act,												
2013. 2 Special Resolution for creation of charge / mortgage over the properties of the Company for the purpose of borrowing as per the provisions of Section 180(1)(a) of the	2789	2231551020	99.82	194	2564497	0.11	73	1565936	0.07	3056	2235681453	100.00
Companies Act, 2013;	2744	2231492669	99.81	229	2587036	0.12	82	1601678	0.07	3055	2235681383	100.00
3 Special Resolution for Private Placement of Non-Convertible Debentures (NCDs) or other												
Debt Securities; 4 Special Resolution	2724	2221397129	99.36	242	4591811	0.21	88	9692613	0.43	3054	2235681553	100.00
for issuance of Securities up to \$\mathbb{T} 6,000 Crore;	2788	2230056549	99.75	191	4056677	0.18	72	1568180	0.07	3051	2235681406	100.00
5 Special Resolution for Private Placement of Non-Convertible Debentures or other Debt Securities with warrants for up	2542	20/2507107	02.20	444	170527225	7.00	7/	15(/00/	0.07	20/2	2226/01207	100.00
to 4,000 Crore; 6 Special Resolution for increase in limits u/s 186 of the Companies Act, 2013 for Inter-Corporate	2542	2063587105	92.30	444	170527295	7.63	76	1566906	0.07	3062	2235681306	100.00



VEDANTA LIMITED 24-Jun-2015 08:54 EST RR Donnelley ProFile hkrdoc1 11.6.19 HKR aquim0ma 942837 EX99_1 129 FORM 6-K rupee8 00 SNG HTM ESS Page 2 of 2 Loans, Investments and Guarantees; 2488 2040221012 91.26 473 185254398 8.29 100 10206146 0.45 3061 2235681556 100.00 7 Special Resolution for re-appointment of Mr. Dindayal Jalan as Whole Time Director, designated as Chief Financial Officer (CFO) of the Company; and 2814 2233494909 99.92 163 133896 0.01 73 1652550 0.07 3050 2235281355 100.00 8 Special Resolution for revision in the remuneration of the Whole Time Directors of the Company. 2596 2223048685 99.43 349 2680623 0.12 103 9952079 0.45 3048 2235681387 100.00



VEDANTA LIMITEDRR Donnelley ProFilehkrdoc1 11.6.19HKR cruzm2ma24-Jun-2015 04:02 EST942837 EX99_1 1305FORM 6-KSNGHTM ESS0

Page 1 of 2

Vedanta Limited (formerly known as Sesa Sterlite Ltd. / Sesa Goa Ltd.)

Annual Report 2014-15

Report on Corporate Governance

Postal ballot

The Notice dated February 20, 2015 was sent to the members of the Company and the last date for receipt of postal ballot forms & e-voting was Saturday, March 28, 2015 and the results were declared on Monday, March 30, 2015. Advocate R. G. Ramani from Panaji, Goa was appointed as the Scrutinizer to conduct the postal ballot voting process in a fair and transparent manner. The postal ballot notice and the results were made available on the Company's website www.vedantalimited.com (www.sesasterlite.com) and the Registrar & transfer Agents M/s Karvy Computershare website https://evoting.Karvy.com. According to the Scrutinizer's report, the Resolutions were passed by the requisite majority.

Table K: Details of the voting results

<u>c</u>	RESOLUTION		ASSENT			DISSENT			INVALID			TOTAL	
		No. of Share- holders Voted	No. of Shares	% of total shares received through postal ballot	No. of Share- holders Voted	No. of Shares	% of total shares received through postal ballot	No. of Share- holders Voted	No. of Shares	% of total shares received through postal ballot	No. of Share- holders Voted	No. of Shares	% of total shares received through postal ballot
1	Change of the name of the Company from "Sesa Sterlite Limited" to "Vedanta	2027	2260449700	06.05	172	70055402	2.00	102	1110702	0.05	4201	2221/220/5	100.00
2	Limited" Adoption of new Articles of Association of the Company in conformity with provisions of Companies	3926	2260448700	96.95	172	70055483	3.00	183	1119782	0.05	4281	2331623965	100.00
3	Act, 2013 Appointment of Mr. Ravi Kant (DIN: 00016184) as an Independent Director, for a period of three years, from the date of approval of appointment by the Board of Directors, i.e., from January 29, 2015 to January 28, 2018.	3884	2330008095	99.11	146	365311	0.84	254	1249700	0.05	4284	2331623148	100.00

Appointment of Ms. Lalita Dileep Gupte (DIN: 00043559) as an Independent Director, for a period of three years, from the date of approval of appointment by the Board of Directors,



VEDANTA LIMITED 24-Jun-2015 04:02 EST RR Donnelley ProFile hkrdoc1 11.6.19 HKR cruzm2ma 942837 EX99_1 130 FORM 6-K SNG HTM ESS 00 Page 2 of 2 i.e., from January 29, 2015 to January 28, 2329833399 99.93 174 0.02 0.05 2018. 3845 538655 264 1251644 4283 2331623698 100.00 Appointment of Mr. Naresh Chandra (DIN: 00015833) as an Independent Director, for a period of three years, from the date of approval of appointment by the Board of Directors, i.e., from January 29, 2015 to January 28, 2018. 3802 2283806212 97.95 198 37841985 1.62 283 9974845 0.43 4283 2331623042 100.00 6 Approval of Vedanta Employees Stock Option Scheme (ESOS) and issue of Securities to the Employees of the 100.00 Company. 3485 1983594839 85.07 521 338200342 14.51 281 9827241 0.42 4287 2331622422 Approval of Vedanta **Employees** Stock Option Scheme (ESOS) to the **Employees** of the holding/ subsidiary/ associate company(ies) of the Company. 1983619892 85.08 549 338169616 14.50 285 9832386 0.42 4287 100.00 3453 2331621894 Authorise ESOS Trust for Secondary 3395 1976890728 84.79 515 344823753 14.79 375 9908444 0.42 4285 2331622925 100.00 Acquisition

Note:

During the year, there were no Vedanta Employee Stock Option Scheme (ESOS) issued and no secondary acquisition was made by the ESOS trust.



VEDANTA LIMITEDRR Donnelley ProFilehkrdoc1 11.6.19HKR aquim0ma24-Jun-2015 09:08 EST942837 EX99_1 13110*FORM 6-KSNGrupee10HTM ESS00

Page 1 of 2

	Company	Management	Statutory	Financiai
We are Vedanta	Overview	Review	Reports	Statements

Special Resolutions

Table L: Details of special resolutions passed in the General Meetings/ through Postal ballot during the last three financial years are as follows:

Date of General Meeting June 19, 2012 (Court Convened Meeting)	Number of Special Resolutions passed	Details of the Special Resolutions Approval to the arrangement as embodied in the Scheme of Amalgamation and Arrangement amongst Sterlite Industries (India) Limited, The Madras Aluminium Company Limited, Sterlite Energy Limited, Vedanta Aluminium Limited and Sesa Goa Limited and their respective Shareholders and Creditors.				
June 19, 2012 (Court Convened Meeting)	1	Approval to the Amalgamation as embodied in the Scheme of Amalgamation of Ekaterina Limited and Sesa Goa Limited and their respective Shareholders and Creditors.				
January 21, 2014 (postal Ballot)	2	1 Approval for increase in borrowing limits of the Company as per the provisions of Section 180(1)(c) of the Companies Act, 2013.				
		Approval for creation of charge / mortgage over the properties of the Company for the purpose of borrowing as per the provisions of Section 180(1)(a) of the Companies Act, 2013.				
October 11, 2014 (postal Ballot)	8	1 Increase in borrowing limits of the Company as per the provisions of Section 180(1)(c) of the Companies Act, 2013.				
		 Creation of charge / mortgage over the properties of the Company for the purpose of borrowing as per the provisions of Section 180(1) (a) of the Companies Act, 2013. 				
		3 Private Placement of Non-Convertible Debentures (NCDs) or other Debt Securities.				
		4 issuance of Securities up to ₹ 6,000 Crore;				
		5 Private Placement of Non-Convertible Debentures or other Debt Securities with warrants for up to ₹ 4,000 Crore.				
		6 Increase in limits u/s 186 of the Companies Act, 2013 for Inter- Corporate Loans, Investments and Guarantees.				
		7 Re-appointment of Mr. Dindayal Jalan as Whole Time Director, designated as Chief Financial Officer (CFO) of the Company.				
		8 Revision in the remuneration of the Whole Time Directors of the Company.				
March 30, 2015 (postal ballot)	5	1 Change of the name of the Company from "Sesa Sterlite Limited" to "Vedanta Limited".				
		2 Adoption of new Articles of Association of the Company in conformity with provisions of Companies Act, 2013.				
		3 Approval of Vedanta Employees Stock Option Scheme (ESOS) and issue of Securities to the Employees of the Company.				
		4 Approval of Vedanta Employees Stock Option Scheme (ESOS) to the Employees of the holding/subsidiary/associate company(ies) of the Company.				
		5 Authorise ESOS Trust for Secondary Acquisition.				

Dividend



VEDANTA LIMITEDRR Donnelley ProFilehkrdoc1 11.6.19HKR aquim0ma24-Jun-2015 09:08 EST942837 EX99_1 13110*FORM 6-KSNGrupee10HTM ESS00

Page 2 of 2

Additional Shareholders' Information

Annual General Meeting

Date: Saturday, July 11, 2015

Time: 11.00 A.M.

Venue: Panjim Community Center Near Four Pillars Mala,

Panaji, Goa

Book Closure

The dates of book closure are Wednesday, July 8, 2015 to Friday, July 10, 2015 (both days inclusive).

The Board of Directors in its meeting held on October 29, 2014 approved an Interim Dividend of ₹ 1.75 (175%) per share on equity share of ₹ 1/- each. The Company fixed Wednesday, November 5,2014 as the record date which was paid before the due date.

The Board of Directors have recommended a final dividend of ₹2.35 per equity share for FY 2014-15. The dividend of ₹2.35 (235%) per equity share shall be paid on or before the due date, i.e. August 8, 2015, subject to approval by the shareholders at the Annual General Meeting to be held on July 11, 2015.

The total dividend including the interim dividend for FY 2014-15 is \mathbb{Z} 4.10 per share.



24-Jun-2015 01:25 EST **VEDANTA LIMITED** RR Donnelley ProFile HKR abada0ma 942837 EX99 1 132 SNG FORM 6-K

Vedanta Limited (formerly known as Sesa Sterlite Ltd. / Sesa Goa Ltd.)

Annual Report 2014-15

Report on Corporate Governance

Contact Information

Company's Registered Office Address

Vedanta Limited (earlier known as Sesa Sterlite Limited / Sesa Goa Limited),

Sesa Ghor.

20 EDC Complex. Patto, Panaji,

Goa 403001, India

Tel: 0832 2460601 / Fax: 0832 2460721 Email id: comp.sect@vedanta.co.in

Website: www.vedantalimited.com CIN: L13209GA1965PLC000044

Compliance Officer

Rajiv Choubey

Company Secretary & AVP-Legal

Tel: 0124 – 4593 000

email: comp.sect@vedanta.co.in **Corporate Communications** Roma Balwani, President Tel: 022 6646 1000 email: gc@vedanta.co.in

Karvy Selenium Tower B. Plot 31-32. Gachibowli Financial District.

Registrar and Transfer Agent

Karvy Computershare Private Limited

Nanakramguda Hyderabad – 500 032 Tel: 040 6716 2222 Fax: 040 2300 1153

Email: einward.ris@karvv.com

Investor Relations

Institutional Investors / Analysts

Ashwin Bajaj, Director Tel: 022 6646 1000 email: ir@vedanta.co.in **Retail Shareholers** Rajiv Choubey

Company Secretary & AVP-Legal

Tel: 0124 – 4593 000

email: comp.sect@vedanta.co.in

Means of Communication

In order to support the 'Green Initiative' undertaken by the Ministry of Corporate Affairs, the Company sent Annual Reports, Intimation for dividend payment, Notices related to General Meetings and Postal Ballot by email to those shareholders whose email ids are registered with the Company. They are also sent in hard copies to those shareholders whose email ids are not registered. Besides the Company also places all its Quarterly, Half Yearly, Annual Report, Notices to shareholders for their approvals, announcements, press releases, investor Analysts presentation are made available on the website of the Company www.vedantalimited.com. During the year, the quarterly results of the Company's performance have been published in leading newspapers such as The Economic Times in English and in one of the local dailies, i.e. in the vernacular language. At the receipt of request for hard copies, they are also sent to the shareholders separately.

Financial Calendar for the year April 1, 2015 to March 31, 2016

For the year ended March 31	2014 - 2015	2015-2016 (Tentative)
Financial results for	July 29, 2014	End July 2015
Q.E. June	•	-
Financial results for	October 29, 2014	End October
Q.E. Sept.		2015
Financial results for	January 29, 2015	End January
Q.E. Dec.		2016
Financial results for	April 29, 2015	End April 2016
Q.E. March		_

Listing on Stock Exchanges Stock Codes

Stock Exchange Codes (Earlier Sesa Sterlite Limited)

Name of the Stock Exchange	Stock Code	ISIN code
The National Stock	SSLT	INE205A01025
Exchange of India		
(NSE)		
BSE Limited (BSE)	500295	
New York Stock	SSLT	CUSIP
Exchange for		78413F103
American Depository		
Shares (ADS)		

Now Vedanta Limited

Name of the Stock Exchange	Stock Code	ISIN code
The National Stock	VEDL	INE205A01025
Exchange of India		
(NSE)		
BSE Limited (BSE)	500295	
New York Stock	VEDL	CUSIP
Exchange for		92242Y100
American Depository		
Shares (ADS)		

Notes:

The listing fees to the Indian Stock Exchanges for listing of equity shares have been paid for the FY 2015-16



VEDANTA LIMITED 24-Jun-2015 01:25 EST RR Donnelley ProFile hkrdoc1 11.6.19 HKR abada0ma 942837 EX99_1 132 FORM 6-K SNG 00 HTM ESS

Page 2 of 2

- Listing fees to the New York Stock Exchange will be paid 2) by the Company for FY 2015-16 on receipt of invoice
- Annual Custodial fees for FY 2015-16 will be paid by the Company to National Securities Depository Limited (NSDL) and Central Depository Services (India) Limited (CDSL) on receipt of invoices from them.



VEDANTA LIMITEDRR Donnelley ProFilehkrdoc1 11.6.19HKR aquim0ma24-Jun-2015 08:54 EST942837 EX99_1 13310*FORM 6-KSNGstamp136a stamp136a stamp136bHTM ESSOC

Page 1 of 1

We are VedantaCompany OverviewManagement OverviewStatutory ReportsFinancial Statements

Market Price Data

High, Low (based on the closing prices) and the number of shares traded during each month during the year 2014-15 on the National Stock Exchange Limited (NSE), BSE Limited (BSE) and the New York Stock Exchange, US (NYSE) is given below:

	NSE			BSE			NYSE				
	High (₹)	Low (《)	No. of shares traded (in Crore)	Monthly Turnover (₹ in Crore)	High (₹)	Low (₹)	No. of shares traded (in Crore)	Monthly Turnover (₹ in Crore)	High (US\$)	Low (US\$)	Volume (Nos.)
April	207.00	182.20	14.01	2716.69	206.95	182.20	1.59	307.90	13.19	12.16	34,44,245
May	285.00	178.00	26.46	6328.26	282.45	178.00	4.36	1053.79	18.97	11.71	78,71,645
June	318.30	275.60	16.50	4911.29	318.40	275.55	2.64	778.46	21.36	18.70	72,45,222
July	316.50	277.50	15.29	4528.43	314.95	277.80	2.22	655.67	20.86	18.68	39,14,582
August	305.50	267.00	9.66	2744.89	305.30	267.60	0.92	263.93	19.62	17.38	24,21,214
September	291.35	266.15	11.14	3130.14	291.25	266.00	0.98	275.49	18.99	17.21	43,73,075
October	276.40	218.90	10.26	2556.03	276.50	219.25	1.00	248.51	17.46	14.86	48,72,260
November	263.90	229.85	7.18	1741.30	263.55	230.00	0.76	185.06	17.18	14.67	22,15,321
December	245.95	190.10	10.36	2250.19	245.35	191.15	1.06	231.82	15.41	11.43	55,97,458
January	225.30	185.85	10.87	2200.32	225.00	186.50	1.17	237.19	14.07	11.90	26,03,561
February	224.90	197.55	8.10	1722.60	224.65	197.55	1.14	242.15	14.34	12.87	33,35,387
March	225.00	183.75	8.69	1707.62	225.00	183.75	1.11	217.78	14.38	11.79	36,32,989

(The aforesaid data is obtained from the website of BSE, NSE and NYSE)

Performance of the share price of the Company:

Chart A: Company's Share Performance versus BSE Sensex

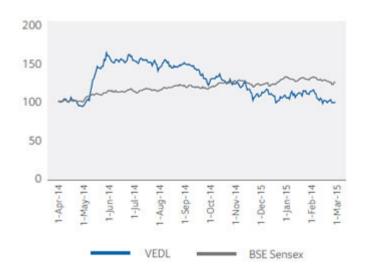
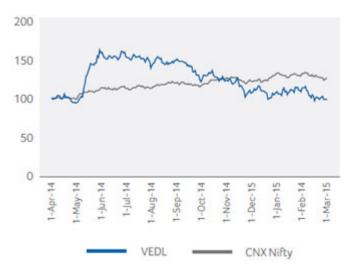


Chart B: Company's Share Performance versus CNX NIFTY





VEDANTA LIMITEDRR Donnelley ProFilehkrdoc1
11.6.19HKR abada0ma24-Jun-2015 03:34 EST942837 EX99_1 1346FORM 6-KSNGrupee8HTM ESS0

Page 1 of 1

Vedanta Limited (formerly known as Sesa Sterlite Ltd. / Sesa Goa Ltd.)

Annual Report 2014-15

Report on Corporate Governance

Distribution of shareholding

Shareholding according to shareholders class as on March 31, 2015

Shareholding of Nominal value of ₹ 1/-	No. of shareholders	% of Total shareholders	Number of shares held	Shareholding (%)
1 – 5000	359770	98.32	96083166	3.24
5001 - 10000	3545	0.97	25844442	0.87
10001 - 20000	1332	0.36	18520987	0.62
20001 - 30000	328	0.09	7955630	0.27
30001 - 40000	207	0.06	7147868	0.24
40001 - 50000	80	0.02	3603452	0.12
50001 - 100000	158	0.04	11264684	0.38
100001 & Above	495	0.14	2794274010	94.26
Total	365915	100.00	2964694239	100.00

Shareholding according to ownership

		March 3	1, 2015
		No. of shares held	Percentage of shareholding
Sr. No.	Category	Face val	ue ₹ 1/-
a.	Promoters' holding		
	Indian promoters	567236	0.02
	Foreign promoters (excluding ADR)	1764165424	59.51
	Public Shareholding		
b.	Banks, Mutual funds, Financial Institutions, Insurance Companies		
	(Central/State Govt. Institutions/ Non-Govt. Institutions)	167896335	5.66
c.	FIIs /Foreign Corporate Bodies	514288085	17.35
d.	Private Corporate Bodies	78075520	2.63
e.	Indian Public	157354923	5.31
f.	NRIs	4322392	0.15
g.	Trust	46693809	1.57
h.	HUF	6060564	0.20
i.	Clearing Members	975006	0.03
j.	Foreign Bodies-DR	2957757	0.10
k	Foreign Nationals	5400	0.00
1.	Qualified Foreign Investor-Individual	_	_
m.	American Depository Receipts	221331788	7.47
	Grand Total	2964694239	100.00

Paid up capital as on March 31, 2015 was 2,964,689,439 equity shares of Re.1/- each



 VEDANTA LIMITED
 RR Donnelley ProFile
 hkrdoc1 11.6.19
 HKR aquim0ma
 24-Jun-2015 08:54 EST
 942837 EX99_1 135
 60

 FORM 6-K
 SNG
 rupee10
 HTM ESS
 00

Page 1 of 2

We are VedantaCompany Management OverviewManagement ReportsStatutory ReportsFinancial Statements

Top Ten Shareholders (including holding of less than 1% of the Capital) as on March 31, 2015

Name of Shareholder	No. of Shares held	Shareholding (%)
Twin Star Holdings		
Limited*	1280084749	43.18
Finsider International		
Company Limited	401496480	13.54
Citibank N.A. New York,		
NYADR Department	221331788	7.47
Franklin Templeton		
Investment Funds	69906539	2.36
Life Insurance Corporation		
of India	52386117	1.77
Westglobe Limited	44343139	1.50
Bhadram Janhit Shalika	42608460	1.44
Welter Trading Limited	38241056	1.29
Vanguard Emerging		
Markets Stock Index		
Fund, A series of		
Vanguard International		
Equity Index Fund	24628653	0.83
Stichting Pension Funds		
ABP	23112976	0.78

^{*} in addition, Twin Star Holdings Limited holds 24,823,177 American Depository shares (ADS) representing 99,292,708 equity shares of ₹ 1/- each wherein Citibank NA, New York is the depository for all ADS

Unclaimed Shares

Pursuant to the SEBI Circular and Clause 5A of the Listing Agreement regarding the procedure to be adopted for unclaimed shares issued in physical form in public issue or otherwise the Company has a separate demat account in the title of 'Vedanta Limited – Unclaimed Suspense Account' with M/s Karvy Stock Broking Limited.

As per Clause 5A of the Listing Agreement, the below details are required to be provided in the Annual Report.

Description	No. of shareholders	No. of Equity shares of Re 1 each
Aggregate number of		
shareholders and the		
outstanding shares in the		
suspense account lying at		
the beginning of the year;	1,076	14,52,585
Number of shareholders who		
approached issuer for		
transfer of shares from		
suspense account during the		
year;	14	32,388
Number of shareholders to		
whom shares were		

Share Transfer System

The Registrar and Share Transfer Agents, Karvy Computershare Pvt. Ltd., Hyderabad, are authorised by the Board for processing of share transfers, which are approved by the Company's Share Transfer Committee. This Committee meets fortnightly for the share transfer approval lodged of each deed except those rejected on technical grounds

Pursuant to Clause 47(c) of the Listing Agreement with the Stock Exchanges, on half-yearly basis, certificates have been issued by a Company Secretary-in-Practice for due compliance of share transfer formalities by the Company. Also, pursuant to Regulation 55A of SEBI (Depositories and Participants) Regulations, 1996, certification is done by a Company Secretary-in-Practice regarding timely dematerialisation of the shares of the Company.

De-materialisation of shares

Trading in equity shares of the Company is permitted only in dematerialised form w. e. f. May 31, 1999 as per notification issued by the Securities and Exchange Board of India (SEBI). 97.82 % of the equity shares of the Company have been dematerialised as on March 31, 2015.

Outstanding GDRs/ADRs/Warrants/Options

The Company had issued 5,000 Foreign Currency Convertible Bonds (FCCBs) aggregating to US\$ 500 million which were convertible by bondholders into Shares, at any time on and after December 9, 2009, up to the close of business on October 24, 2014 or, if the Bonds shall have been called for redemption before the relevant maturity date, then up to the close of business on a date not later than seven business days prior to the date fixed for redemption thereof. During FY 2009-10 and FY 2010-11, total 2,832 bonds have been converted to 39,188,159 equity shares. No bonds have been converted during FY 2011-12, FY 2012-13 and FY 2013-14. These FCCBs has been redeemed on October 31, 2014.

Erstwhile Sterlite Industries (India) Limited (SIIL) has outstanding Foreign Currency Convertible Notes (FCCNs) to the tune of US\$ 500 million. FCCNs are convertible into SIIL ADSs at a conversion rate of 42.8688 ADSs per US\$ 1,000 principal amount of notes, which is equal to a conversion price of approximately US\$ 23.33 per SIIL ADS. Post merger FCCNs of SIIL are convertible into Sesa ADSs at a conversion rate of 25.7213 ADSs per US\$ 1,000 principle amount of notes which is equal to a conversion price of approximately US\$ 38.88 per Sesa ADS. These FCCBs has been repaid on October 30, 2014.

In June 2007 and July 2009, erstwhile Sterlite Industries (India) Ltd issued 150,000,000 and 131,906,011 American Depository Shares (ADS), which are listed and traded in the New York



 VEDANTA LIMITED
 RR Donnelley ProFile
 hkrdoc1 11.8.19
 HKR aquim0ma
 24-Jun-2015 08:54 EST
 942837 EX99_1 135
 6*

 FORM 6-K
 SNG
 rupee10
 HTM ESS
 0C

Page 2 of 2

transferred from suspense		
account during the year;	14	32,388
The voting rights on these		
shares shall remain frozen		
till the rightful owner of		
such shares claims the		
shares.	1,062	14,20,197

Stock Exchange (NYSE). Pursuant to the Scheme of Amalgamation and Arrangement, American Depository Shares were listed with NYSE of which 221,331,788 representing ADS were outstanding as on March 31, 2015. As of the year end there were 9 registered holders of the ADS's. Citibank N.A., New York acts as the Depository for the ADS / ADR issued by the Company.

Details of Public Funding Obtained in the last three years

Financial Year	Amount raised through Public Funding	Effect on paid up Equity Share Capital
2011-2012	Nil	Not Applicable
2012-2013	Nil	Not Applicable
2013-2014	Nil	Not Applicable



VEDANTA LIMITEDRR Donnelley ProFilehkrdoc1 11.6.19HKR abada0ma24-Jun-2015 03:41 EST942837 EX99_1 1369FORM 6-KSNGrupee10HTM ESS0

Page 1 of 2

Vedanta Limited (formerly known as Sesa Sterlite Ltd. / Sesa Goa Ltd.)

Annual Report 2014-15

Report on Corporate Governance

Non Convertible Debentures

The following Secured Redeemable Non-Convertible Debentures (NCDs) are listed with the BSE Limited and ISIN number with National Securities Depositories Limited

Sr. no.	Description	Date of allotment	No. of NCDs	Face value	ISIN no
1	11.50% Rated Taxable Secured Redeemable Non				
	Convertible Debentures	October 23, 2008	266	₹ 10 Lakhs each	INE704J07017
2	9.40% Private Placement of Secured Redeemable Non-Convertible Debentures	October 25, 2012	5,000	₹ 10 Lakhs each	INE268A07103
3	9.40% Private Placement of Secured Redeemable Non-Convertible Debentures	November 27, 2012	5,000	₹ 10 Lakhs each	INE268A07111
4	9.24% Private Placement of Secured Redeemable Non-Convertible Debentures	December 6, 2012	5,000	₹ 10 Lakhs each	INE268A07129
5	9.24% Private Placement of Secured Redeemable Non-Convertible Debentures	December 20, 2012	5,000	₹ 10 Lakhs each	INE268A07137
6	9.10 % Private Placement of Secured Redeemable Non Convertible Debentures	April 5, 2013	25,000	₹ 10 Lakhs each	INE268A07145
7	9.17 % Private Placement of Secured Redeemable Non Convertible Debentures	July 4, 2013	7,500	₹ 10 Lakhs each	INE268A07152
8	9.17 % Private Placement of Secured Redeemable Non Convertible Debentures	July 5, 2013	4,500	₹ 10 Lakhs each	INE268A07160
9	9.36% Private Placement of Secured Redeemable Non Convertible Debentures	October 30, 2014	9,750	₹ 10 Lakhs each	INE205A07014
10	9.36% Private Placement of Secured Redeemable Non Convertible Debentures	October 30, 2014	5,250	₹ 10 Lakhs each	INE205A07022

Axis Trustee Services Limited 2nd Floor, Wadia International Centre, Pandurang Budhkar Marg Worli, Mumbai – 400 025

Debenture Trustees

IL&FS Trust Company Ltd.
The IL&FS Financial Centre, Plot C – 22,
G Block,
Bandra Kurla Complex
Bandra (East),
Mumbai – 400 051

Registrar & Transfer Agent

Karvy Selenium Tower B, Plot 31-32, Gachibowli Financial District, Nanakramguda, Hyderabad - 500032

Secretarial Audit

A Secretarial Audit for the FY 2014-15 was carried out by Dr. K. R. Chandratre, practicing Company Secretary, past president of the Institute of the Company Secretaries of India and has authored various books and publications on Companies Act. The report of said Secretarial Audit forms a part of this annual report.

Disclosures

Subsidiary Companies

Clause 49 defines a 'material non-listed Indian subsidiary' as an unlisted subsidiary, incorporated in India, whose income or net worth (i.e. paid up capital and free reserves) exceeds 20% of the consolidated turnover or net worth respectively, of the listed holding Company and its subsidiaries in the immediately preceding accounting year.

- (b) All minutes of Board meetings of the unlisted subsidiary companies are placed before the Company's Board regularly.
- (c) A statement containing all significant transactions and arrangements entered into by the unlisted subsidiary companies is placed before the Company's Board.

Materially Significant Related Party Transactions

The Board has received disclosures from Key Managerial Personnel relating to material financial and commercial transactions where they and or their relatives have personal interest.

Transactions with related parties are disclosed in note no. 49 of the Financial Statements in the Annual Report. In the opinion of the Board, the transactions during FY 2014-15 between Vedanta Limited and its subsidiaries have been done at arm's length.



VEDANTA LIMITED RR Donnelley ProFile hkrdoc1 HKR abada0ma 24-Jun-2015 03:41 EST 942837 EX99_1 136 9

FORM 6-K SNG rupee10

Page 2 of 2

As on March 31, 2015, the Company has no such material non-listed subsidiaries.

All subsidiary companies of the Company are Board managed with their Boards having the rights and obligations to manage such companies in the best interest of their stakeholders The Company monitors performance of subsidiary companies, inter alia, by the following means:

(a) Financial statements, in particular the investments made by the unlisted subsidiary companies, are reviewed quarterly by the Audit Committee of the Company.

Non-compliance by the Company, penalties, strictures imposed by Stock Exchange or SEBI or any statutory authority on any matter related to capital markets during the last three years

The Company has complied with all the requirements of regulatory authorities. No penalties or strictures were imposed on it by the stock exchanges or SEBI or any statutory authority on any matter related to capital market during the last three years.



VEDANTA LIMITEDRR Donnelley ProFilehkrdoc1 11.6.19HKR aquim0ma24-Jun-2015 08:54 EST942837 EX99_1 1377FORM 6-KSNGrupee8HTM ESS0

Page 1 of 1

We are VedantaCompany OverviewManagement OverviewStatutory ReportsFinancial Reports

Compliance Report on Non-Mandatory requirements under Clause 49

The Board – The Chairman of the Company is an Executive Director and maintains the Chairman's office at the Company's expenses.

Shareholder Rights – The Company sent to those shareholders whose email id was registered, a half yearly financials and performance of the Company. As per requirements, the half yearly financial results and production release was made available in the Company's website www.vedantalimited.com

Audit Qualifications – There were no qualification by the auditors on the financial statements of the Company.

Separate posts of Chairman and CEO – The Company has a separate Chief Executive Officer.

Reporting of Internal Auditor – The Audit Committee is briefed through discussion and presentation the observations, review, comments, recommendations etc. through Internal Audit presentation by the Internal Auditor of the Company.

CEO/CFO Certification – The CEO and CFO certification pursuant to Clause 49 of the Listing Agreement certifying inter-alia that the financial statements do not contain any untrue statement and these represent a true and fair view of the affairs of the Company. The certification for the year is enclosed annexure forming part of the Annual Report.

Following amounts have been transferred to IEPF during the year.

	Date of declaration	Due Date for		Amount
Particulars	/ payment	transfer	Date of Transfer	transferred in ₹
Interim Dividend 2006-07	17-03-2007	20-05-2014	22-05-2014	12,04,965/-
Final Dividend 2006-07	29-09-2007	28-11-2014	24-11-2014	44,76,625/-
Final Dividend 2007-08	22-01-2008	21-03-2015	21-03-2015	24,81,330/-

Plant Locations

D:	٠	٠	
Div	MI.	м	п

Copper Anodes (Smelter), Refinery, Continuous Cast Copper Rods and Captive Power Plant

Copper Cathodes (Refinery) and Continuous Cast Copper Rods

Continuous Cast Copper Rods

Iron Ore – Mining

Pig Iron

Metallurgical Coke (Met Coke)

Aluminium Smelters

Alumina Refinery

Aluminium

Power

Paper

Location

SIPCOT Industrial Complex, Madurai By-pass Road, T.V. Puram PO, Tuticorin – 628 002 Tamil Nadu

1/1/2 Chinchpada, Silvassa – 396 230 Union Territory of Dadra and Nagar Haveli

209-B, Piparia Industrial Estate, Piparia, Silvassa – 396 230, Union Territory of Dadra and Nagar. Haveli

- Codli, Sanguem Goa
- Madakeritura and other villages in Holakere and Chitradurga dist;l, Karnataka.
- Navelim / Amona Village, Bicholim Taluka, Goa
- Navelim / Amona Village, Bicholim Taluka, Goa
- PMO Office, Bhurkahamuda, PO-Sripura, Dist Jharusuga, Odisha, Pin – 768 202
- Alumina Refinery Project, At / PO Lanjigarh, Via Viswanathpur, Kalahandi, Lanjigarh, Odisha, Pin – 766 027
- Mettur Dam R. S. 636 402, Salem District, Tamil Nadu
- PMO Office, Bhurkahamunda
 PO Sripura, Dist Jharsuguda
 Odisha, Pin-768202 and at Amona,
 Goa (erstwhile Goa Energy Limited)
- Vyara, Surat (erstwhile Sterlite Infra Limited)

Certification on Code of Conduct and Ethics by CEO of the Company

As the Chief Executive Officer of Vedanta Limited and as required under Clause 49 of the Listing Agreement with the Stock Exchanges, I hereby declare that all the Board members and senior management personnel of the Company have affirmed compliance with the Company's Code of Conduct for the Financial Year 2014-2015.

For Vedanta Limited

Place: New Delhi Thomas Albanese

Date: April 24, 2015 Chief Executive Officer



24-Jun-2015 03:46 EST **VEDANTA LIMITED** RR Donnelley ProFile HKR abada0ma 942837 EX99 FORM 6-K SNG

Vedanta Limited (formerly known as Sesa Sterlite Ltd. / Sesa Goa Ltd.)

Annual Report 2014-15

CEO / CFO Certification

We, Thomas Albanese, Chief Executive Officer and D.D. Jalan, Chief Financial Officer, responsible for the finance function, certify that:

- We have reviewed the financial statements, read with the cash flow statement of Vedanta Limited for the year ended March 31, (a) 2015 and that to the best of our knowledge and belief, we state that;
 - these statements do not contain any materially untrue statement or omit any material fact or contain statements that may be misleading;
 - these statements present a true and fair view of the Company's affairs and are in compliance with current accounting standards, applicable laws and regulations.
- To the best of our knowledge and belief, there are no transactions entered into by the Company during the year which are fraudulent, illegal or in violation of the Company's code of conduct.
- We accept responsibility for establishing and maintaining internal controls for financial reporting. We have evaluated the effectiveness of internal control systems of the Company pertaining to financial reporting and have not noticed any deficiency that need to be rectified or disclosed to the Auditors and the Audit Committee.
- (d) During the year it was disclosed to the Auditors and the Audit Committee that:
 - there were no significant changes in the internal control over financial reporting;
 - No significant changes in accounting policies were made that require disclosure in the notes to the financial statements;
 - (iii) No instance of significant fraud and the involvement therein, if any, of the management or an employee having a significant role in the Company's internal control system over financial reporting, has come to our notice.

(D.D. Jalan) (Thomas Albanese) Chief Financial Officer Chief Executive Officer

Place: Mumbai Date: April 29, 2015



VEDANTA LIMITEDRR Donnelley ProFilehkrdoc1
11.6.19HKR aquim0ma24-Jun-2015 08:54 EST942837 EX99_1 1395FORM 6-KSNGHTM ESS00

Page 1 of 1

We are VedantaCompany OverviewManagement OverviewStatutory ReviewFinancial Statements

Auditors' Certificate on Compliance of Conditions of Corporate Governance

To,

The Members of Vedanta Limited

We have examined the compliance of the conditions of Corporate Governance by VEDANTA LIMITED (formerly known as Sesa Sterlite Limited / Sesa Goa Limited) (the "Company") for the year ended March 31, 2015, as stipulated in Clause 49 of the Listing Agreements of the said Company with the stock exchanges in India.

The compliance of the conditions of Corporate Governance is the responsibility of the management. Our examination has been limited to a review of the procedures and implementation thereof adopted by the Company for ensuring compliance with the conditions of Corporate Governance as stipulated in the said Clause. It is neither an audit nor an expression of opinion on the financial statements of the Company.

In our opinion and to the best of our information and according to the explanations given to us and the representations made by the Directors and the Management, we certify that the Company has complied, in all material respects, with the conditions of Corporate Governance as stipulated in Clause 49 of the above mentioned Listing Agreements, other than having two executive directors in the Nomination & Remuneration Committee, which was not in accordance with Clause 49 (IV)(A) of the Listing agreement. The Company has remediated the same with the two whole-time directors stepping down from the Nomination & Remuneration Committee in October 2014 and March 2015 respectively.

We state that such compliance is neither an assurance as to the future viability of the Company nor of the efficiency or effectiveness with which the management has conducted the state of affairs of the Company

For Deloitte Haskins & Sells LLP Chartered Accountants (Firm Registration No. 117366W / W-100018)

Jitendra Agarwal

Partner

Membership No. 87104

Place: Mumbai Date: April 29, 2015



Gm@apycH9Hegg"

942837 EX99_1 140 **9_1 140** 2* HTM ESS 0C Page 1 of 1 **VEDANTA LIMITED** 24-Jun-2015 00:47 EST RR Donnelley ProFile hkrdoc1 11.6.19 HKR abada0ma FORM 6-K START PAGE SNG

Standalone Financial Statements

Financial Statements

Independent Auditors' Report	139
Balance Sheet	142
Statement of Profit and Loss	143
Cash Flow Statement	144
Notes	146



 VEDANTA LIMITED
 RR Donnelley ProFile
 hkrdoc1 11.6.19
 HKR aquim0ma
 24-Jun-2015 08:54 EST
 942837 EX99_1 141
 7'

 FORM 6-K
 SNG
 rupee10
 HTM ESS
 00

Page 1 of 2

We are VedantaCompany OverviewManagement OverviewStatutory ReportsFinancial StatementsStandalone

Independent Auditors' Report

TO THE MEMBERS OF VEDANTA LIMITED (formerly known as Sesa Sterlite Limited / Sesa Goa Limited)

Report on the Standalone Financial Statements

We have audited the accompanying standalone financial statements of VEDANTA LIMITED (formerly known as Sesa Sterlite Limited / Sesa Goa Limited) ("the Company"), which comprise the Balance Sheet as at March 31, 2015, the Statement of Profit and Loss, the Cash Flow Statement for the year then ended, and a summary of the significant accounting policies and other explanatory information.

Management's Statements Responsibility for the Standalone Financial

The Company's Board of Directors is responsible for the matters stated in Section 134(5) of the Companies Act, 2013 ("the Act") with respect to the preparation of these standalone financial statements that give a true and fair view of the financial position, financial performance and cash flows of the Company in accordance with the accounting principles generally accepted in India, including the Accounting Standards specified under Section 133 of the Act, read with Rule 7 of the Companies (Accounts) Rules, 2014. This responsibility also includes maintenance of adequate accounting records in accordance with the provisions of the Act for safeguarding the assets of the Company and for preventing and detecting frauds and other irregularities; selection and application of appropriate accounting policies; making judgments and estimates that are reasonable and prudent; and design, implementation and maintenance of adequate internal financial controls, that were operating effectively for ensuring the accuracy and completeness of the accounting records, relevant to the preparation and presentation of the financial statements that give a true and fair view and are free from material misstatement, whether due to fraud or error.

Auditors' Responsibility

Our responsibility is to express an opinion on these standalone financial statements based on our audit.

We have taken into account the provisions of the Act, the accounting and auditing standards and matters which are required to be included in the audit report under the provisions of the Act and the Rules made thereunder.

We conducted our audit in accordance with the Standards on Auditing specified under Section 143(10) of the Act. Those Standards require that we comply with ethical requirements and plan and perform the audit to obtain reasonable assurance about whether the financial statements are free from material misstatement.

Opinion

In our opinion and to the best of our information and according to the explanations given to us, the aforesaid standalone financial statements give the information required by the Act in the manner so required and give a true and fair view in conformity with the accounting principles generally accepted in India, of the state of affairs of the Company as at March 31, 2015, and its profit and its cash flows for the year ended on that date

Report on Other Legal and Regulatory Requirements

- 1. As required by the Companies (Auditor's Report) Order, 2015 ("the Order") issued by the Central Government of India in terms of Sub Section 11 of Section 143 of the Act, we give in the Annexure a statement on the matters specified in paragraphs 3 and 4 of the Order, to the extent applicable.
- 2. As required by Section 143(3) of the Act, we report that:
 - (a) We have sought and obtained all the information and explanations which to the best of our knowledge and belief were necessary for the purposes of our audit.
 - (b) In our opinion, proper books of account as required by law have been kept by the Company so far as it appears from our examination of those books.
 - (c) The Balance Sheet, the Statement of Profit and Loss, and the Cash Flow Statement dealt with by this Report are in agreement with the books of account.
 - (d) In our opinion, the aforesaid standalone financial statements comply with the Accounting Standards specified under Section 133 of the Act, read with Rule 7 of the Companies (Accounts) Rules, 2014.
 - (e) On the basis of the written representations received from the directors as on March 31, 2015 taken on record by the Board of Directors, none of the directors is disqualified as on March 31, 2015 from being appointed as a director in terms of Section 164(2) of the Act.
 - (f) With respect to the other matters to be included in the Auditor's Report in accordance with Rule 11 of the Companies (Audit and Auditors) Rules, 2014, in our opinion and to the best of our information and according to the explanations given to us:
 - The Company has disclosed the impact of pending litigations on its financial position in its financial statements – Refer Notes



VEDANTA LIMITED RR Donnelley ProFile hkrdoc1 11.6.19 HKR aquim0ma 24-Jun-2015 08:54 EST 942837 EX99_1 141 7
FORM 6-K SNG rupee10 HTM ESS 0

Page 2 of 2

Page 2 of 2

An audit involves performing procedures to obtain audit evidence about the amounts and the disclosures in the financial statements. The procedures selected depend on the auditor's judgment, including the assessment of the risks of material misstatement of the financial statements, whether due to fraud or error. In making those risk assessments, the auditor considers internal financial control relevant to the Company's preparation of the financial statements that give a true and fair view in order to design audit procedures that are appropriate in the circumstances, but not for the purpose of expressing an opinion on whether the Company has in place an adequate internal financial controls system over financial reporting and the operating effectiveness of such controls. An audit also includes evaluating the appropriateness of the accounting policies used and the reasonableness of the accounting estimates made by the Company's Directors, as well as evaluating the overall presentation of the financial statements.

We believe that the audit evidence we have obtained is sufficient and appropriate to provide a basis for our audit opinion on the standalone financial statements.

- 47A(a), (c), (d); 47C; 47D and 47E to the financial statements;
- The Company did not have any long-term contracts including derivative contracts for which there were any material foreseeable losses;
- iii. There has been no delay in transferring amounts required to be transferred to the Investor Education and Protection Fund by the Company, other than ₹ 0.38 Crore which is held in abeyance due to pending legal case.

For Deloitte Haskins & Sells LLP

Chartered Accountants (Firm Registration No. 117366W / W-100018)

Jitendra Agarwal Partner

Place: Mumbai Partner
Date: April 29, 2015 Membership No. 87104



Page 1 of 2

Vedanta Limited (formerly known as Sesa Sterlite Ltd. / Sesa Goa Ltd.)

Annual Report 2014-15

Annexure to the Independent Auditors' Report

(Referred to in paragraph 1 under 'Report on Other Legal and Regulatory Requirements' section of our report of even date)

- (i) In respect of its fixed assets:
 - (a) The Company has maintained proper records showing full particulars including quantitative details and situation of fixed assets.
 - (b) The Company has a programme of physical verification of all its fixed assets in a phased manner over a period of three years which, in our opinion, is reasonable having regard to the size of the Company and the nature of its assets. In accordance with such a programme, certain fixed assets were physically verified by the management during the year. According to the information and explanation given to us, no material discrepancies were noticed on such verification.
- (ii) In respect of its inventories:
 - (a) As explained to us, the inventories were physically verified during the year by the Management at reasonable intervals.
 - (b) In our opinion and according to the information and explanations given to us, the procedures of physical verification of inventories followed by the Management were reasonable and adequate in relation to the size of the Company and the nature of its business.
 - (c) In our opinion and according to the information and explanations given to us, the Company has maintained proper records of its inventories and no material discrepancies were noticed on physical verification.
- (iii) The Company has not granted any loans, secured or unsecured, to companies, firms or other parties covered in the Register maintained under Section 189 of the Companies Act, 2013.
- (iv) In our opinion and according to the information and explanations given to us, having regard to the explanations that some of the items purchased are of special nature and suitable alternative sources are not readily available for obtaining comparable quotations, there is an adequate internal control system commensurate with the size of the Company and the

nature of its business with regard to purchases of inventory and fixed assets and the sale of goods and services. During the course of our audit, we have not observed any major weakness in such internal control system.

- (v) According to the information and explanations given to us, the Company has not accepted any deposit from the public during the year. In respect of unclaimed deposits, the Company has complied with the provisions of Sections 73 to 76 or any other relevant provisions of the Companies Act, 2013 and the rules framed there under.
- (vi) We have broadly reviewed the cost records maintained by the Company pursuant to the Companies (Cost Records and Audit) Rules, 2014, as amended, prescribed by the Central Government under sub-section (1) of Section 148 of the Companies Act, 2013, and are of the opinion that, prima facie, the prescribed cost records have been made and maintained. We have, however, not made a detailed examination of the cost records with a view to determine whether they are accurate or complete.
- (vii) According to the information and explanations given to us, in respect of statutory dues:
 - (a) The Company has generally been regular in depositing undisputed statutory dues, including provident fund, employees' state insurance, income-tax, sales tax, wealth tax, service tax, customs duty, excise duty, value added tax, cess and any other statutory dues with the appropriate authorities.
 - (b) There were no undisputed amounts payable in respect of provident fund, employees' state insurance, income-tax, sales tax, wealth tax, service tax, customs duty, excise duty, value added tax, cess and other material statutory dues in arrears as at March 31, 2015 for a period of more than six months from the date they became payable.
 - (c) Details of dues of income-tax, sales tax, wealth tax, service tax, customs duty, excise duty, value added tax and cess which have not been deposited as on March 31, 2015 on account of disputes are given below:

Name of the Statute	Nature of the dues	Forum where dispute is pending	Period to which amount relates	(₹ in Crore) Amount involved
Income Tax Act, 1961	Income tax	High Court	Assessment year 2009-10	178.13
	meome tax	riigii Court	Assessment years	176.13
		Income Tax Appellate Tribunal	2002-03 to 2005-06 and 2010-11	458.74
			Assessment years	



VEDANTA LIMITED RR Donnelley ProFile hkrdoc1 11.6.19 HKR pasca0ma 24-Jun-2015 04:04 EST 942837 EX99_1 142 8*
FORM 6-K SNG rupee8 HTM ESS 0C Page 2 of 2

				Page 2 of
		Commissioner of Income Tax (Appeals)	1990-91 to 2009-10 and 2005-06 to 2011- 12	713.92
		Deputy Commissioner	Assessment Year 2010-11 Assessment year	2.67
		Assessing Officer	2008-09	10.27
Finance Act, 1994	Service tax	Customs Excise & Service Tax Appellate Tribunal Commissioner of Central Excise	2004-05 to 2012-13	91.89
		(Appeals) Commissioner of	2008-09 to 2010-11	2.35
		Central Excise High Court	2007-08 to 2011-12 2006-07 to 2008-09	25.94 2.66



VEDANTA LIMITED 24-Jun-2015 08:54 EST RR Donnelley ProFile HKR aquim0ma FORM 6-K SNG HTM ESS

Page 1 of 2

Management Company Statutory Financial We are Vedanta Overview Review Reports Statements Standalone

(₹ in Crore)

N. C.I. C.		Forum where dispute	Period to which	(Vill Clore)
Name of the Statute Central Excise Act, 1944	Nature of the dues Excise duty	is pending High Court	amount relates 2000-01	Amount involved 10.78
		Customs Excise & Service Tax Appellate Tribunal Commissioner of Central Excise	1997-98 to 2011-12 1996-97 to 2008-09 and 2012-13	77.94 26.66
Customs Act, 1962	Customs duty	Supreme Court	1996-97	0.18
		High Court Customs Excise & Service Tax Appellate	2005-06 to 2006-07	12.35
		Tribunal Commissioner of Central Excise	2004-05 to 2013-14	42.24
		(Appeals)	2004-05 to 2013-14	3.96
Central Sales Tax Act,		,		
1956	Sales tax	High Court Additional Commissioner of	1998-99 to 2000-01	2.09
		Sales Tax	2003-04 to 2005-06	1.93
Tamil Nadu Value Added	Value added			
Tax Act, 2006	tax	High Court	2006-07 to 2008-09	7.00
Tamil Nadu Tax and Consumption or Sale of				
Electricity Act, 2003	Generation tax	High Court	2003-04 to 2008-09	10.22
The Orissa Value Added	Value added			
Tax Act, 2004	tax	High Court	2012-13 to 2014-15	128.26
Building and Other Construction Workers' (RECS) Act, 1996 and Building and Other Construction				
Workers' Welfare Cess Act, 1996	Building cess	Supreme Court	2008-09 to 2010-11	10.29

There are no dues of wealth tax which have not been deposited as on March 31, 2015 on account of disputes.

- (d) The amounts required to be transferred to investor education and protection fund in accordance with the relevant provisions of the Companies Act, 1956 (1 of 1956) and rules made thereunder has been transferred to such fund within time, other than ₹ 0.38 Crore which is held in abeyance due to pending legal case.
- (viii) The Company does not have accumulated losses at the end of the financial year and the Company has not incurred cash losses during the financial year covered by our audit and in the immediately preceding financial vear.
- In our opinion and according to the information and (ix) explanations given to us, the Company has not defaulted in the repayment of dues to financial institutions, banks and debenture holders.
- In our opinion and according to the information and (x)

- In our opinion and according to the information and explanations given to us, the term loans have been applied by the Company during the year for the purposes for which they were obtained, other than temporary deployment pending application.
- To the best of our knowledge and according to the information and explanations given to us, no fraud by the Company and no material fraud on the Company has been noticed or reported during the year.

For Deloitte Haskins & Sells LLP

Chartered Accountants (Firm Registration No. 117366W / W-100018)

Jitendra Agarwal

Membership No. 87104

Place: Mumbai Partner Date: April 29, 2015



VEDANTA LIMITED 24-Jun-2015 08:54 EST 942837 EX99_1 143 RR Donnelley ProFile hkrdoc1 11.6.19 HKR aquim0ma FORM 6-K

SNG

HTM ESS

Page 2 of 2

explanations given to us, the terms and conditions of the guarantees given by the Company for loans taken by others from banks and financial institutions are not, prima facie, prejudicial to the interests of the Company.



VEDANTA LIMITEDRR Donnelley ProFilehkrdoc1
11.6.19HKR cruzm2ma24-Jun-2015 03:38 EST942837 EX99_1 14486FORM 6-KSNGrupee8HTM ESS00

Page 1 of 2

Vedanta Limited (formerly known as Sesa Sterlite Ltd. / Sesa Goa Ltd.)

Annual Report 2014-15

Balance Sheet as at March 31, 2015

<u>Particulars</u>	<u>Notes</u>		s at 31, 2015	(₹ in Crore) As at March 31, 2014
Equity and liabilities				
Shareholders' funds	2	206 50		206.50
(a) Share capital	3	296.50		296.50
(b) Reserves and surplus	4	33,761.37		33,382.32
			34,057.87	33,678.82
Non-current liabilities	_	04 ==0 <0		20.524.22
(a) Long-term borrowings	5	21,770.63		20,534.22
(b) Deferred tax liabilities (net)	6			
(c) Other long-term liabilities	7	202.59		393.33
(d) Long-term provisions	8	1.81		2.26
			21,975.03	20,929.81
Current liabilities	_			
(a) Short-term borrowings	9	13,113.72		13,234.09
(b) Trade payables		2,878.81		2,455.42
(c) Other current liabilities	10	5,529.19		12,375.27
(d) Short-term provisions	11	979.78		816.27
			22,501.50	28,881.05
Total			78,534.40	83,489.68
Assets				
Non-current assets				
(a) Fixed assets	12			
(i) Tangible assets		21,987.70		22,488.90
(ii) Intangible assets		138.16		95.13
(iii) Capital work-in-progress		17,422.16		17,327.33
		39,548.02		39,911.36
(b) Non-current investments	13	26,088.30		22,419.11
(c) Long-term loans and advances	14	3,319.22		9,905.52
(d) Other non-current assets	15	70.39		104.40
(a) Surer non current appear			69,025.93	72,340.39
Current assets			07,023.73	72,540.57
(a) Current investments	16	376.27		348.08
(b) Inventories	17	5,442.07		5,678.70
(c) Trade receivables	18	1,157.69		1,303.65
(d) Cash and cash equivalents	19	464.14		2,110.36
(e) Short-term loans and advances	20	1,735.78		1,283.44
(f) Other current assets	21	332.52		425.06
	21		9,508.47	11,149.29
Total			78,534.40	83,489.68

The accompanying notes are forming part of the financial statements.

In terms of our report attached

For and on behalf of Board of Directors

For Deloitte Haskins & Sells LLP

Chartered Accountants

D. D. Jalan

Navin Agarwal

Executive Chairman

Whole Time Director & Chief Financial Officer

Thomas Albanese Chief Executive Officer

Jitendra Agarwal

Partner

Rajiv Choubey
Company Secretary



9_1 144 8* HTM ESS 0C Page 2 of 2 **VEDANTA LIMITED** 24-Jun-2015 03:38 EST RR Donnelley ProFile HKR cruzm2ma 942837 EX99_1 144 hkrdoc1 11.6.19 FORM 6-K SNG

Place: Mumbai Date: April 29, 2015



VEDANTA LIMITEDRR Donnelley ProFilehkrdoc1 11.6.19HKR aquim0ma24-Jun-2015 08:54 EST942837 EX99_1 1458*FORM 6-KSNGrupee10 rupee10 rupee80HTM ESSOC

Page 1 of 1

We are VedantaCompany OverviewManagement OverviewStatutory ReportsFinancial StatementsStandalone

Statement of Profit and Loss for the year ended March 31, 2015

<u>Particulars</u>	Notes	Year ended March 31, 2015	(₹ in Crore) Year ended March 31, 2014
Gross revenue from operations		34,312.88	30,086.07
Less: Excise duty		(1,810.47)	(1,549.54)
Net revenue from operations	22	32,502.41	28,536.53
Other income	23	2,008.86	1,817.06
Total revenue		34,511.27	30,353.59
Expenses:			
Cost of materials consumed	24	18,849.69	17,945.59
Purchases of stock-in-trade	25	998.46	819.25
Changes in inventories of finished goods, work-in-progress and stock-in-trade	26	263.80	(556.86)
Power and fuel		4,433.05	4,673.67
Employee benefits expense	27	650.13	559.08
Finance costs	28	3,655.93	3,564.96
Depreciation and amortisation expense	12	1,011.67	1,504.79
Other expenses	29	2,678.64	2,783.88
Total expenses		32,541.37	31,294.36
Profit/(Loss) before exceptional items and tax		1,969.90	(940.77)
Exceptional items	30	2.43	130.88
Profit/ (Loss) before tax		1,967.47	(1,071.65)
Tax (benefit)/expense:			
- Current tax for the year		45.13	
- Less: MAT credit entitlement		(45.13)	(189.12)
- Tax adjustments related to previous years			(1,565.97)
Net current tax (benefit)/expense			(1,755.09)
- Deferred tax for the year		40.27	(392.65)
Net tax (benefit)/expense		40.27	(2,147.74)
Profit for the year		1,927.20	1,076.09
Earnings per equity share of ₹ 1 each (in ₹)	31		
- Basic		6.50	3.67
- Diluted		6.50	3.67

The accompanying notes are forming part of the financial statements.

In terms of our report attached

For and on behalf of Board of Directors

For Deloitte Haskins & Sells LLP

Chartered Accountants

Navin Agarwal
Executive Chairman

Thomas Albanese Chief Executive Officer

Jitendra Agarwal

Partner

D. D. JalanWhole Time Director & Chief
Financial Officer

Rajiv Choubey Company Secretary

Place: Mumbai Date: April 29, 2015



VEDANTA LIMITED 24-Jun-2015 04:07 EST RR Donnelley ProFile hkrdoc1 11.6.19 HKR abada0ma 942837 EX99_1 146 FORM 6-K HTM ESS 00 Page 1 of 1 SNG

Vedanta Limited (formerly known as Sesa Sterlite Ltd. / Sesa Goa Ltd.)

Annual Report 2014-15

Cash Flow Statement

for the year ended March 31, 2015

	Year o March 3		Year o March 3	
. Cash flow from Operating Activities	- Iviai cii c	1,2015	- Wanter C	1, 2011
Profit / (Loss) before tax		1,967.47		(1,071.65)
Adjusted for:		, , , ,		()
- Exceptional items (Impairment of assets/ investment)	2.43		66.84	
- Depreciation and amortisation expense	1,011.67		1,504.79	
- Dividend income	(1,446.35)		(1,289.45)	
- Interest income	(246.84)		(349.92)	
- Foreclosure income	(200.00)		(5 .5.5 2)	
- Finance costs (excluding net loss on foreign currency transactions and	(20000)			
translation)	3,503.45		3,198.54	
- Foreign exchange loss (net)	103.37		831.77	
- Net gain on sale of current investments	(45.47)		(155.39)	
- Loss on sale of fixed assets	1.22		6.62	
- Provision for doubtful trade receivables/advances	320.40		247.01	
- Unclaimed liabilities written back				
- Unclaimed habilities written back	(18.22)	• • • • • • • • • • • • • • • • • • • •	(42.01)	4.040.00
		2,985.66		4,018.80
Operating profit before working capital changes		4,953.13		2,947.15
Adjusted for:				
- Trade receivables	(167.84)		(472.13)	
- Loans and advances	(455.68)		437.23	
- Other assets	45.41		(126.62)	
- Inventories	237.08		794.74	
- Trade payables	493.69		(3,569.48)	
- Other liabilities and provisions	(774.71)		2,919.49	
O MOT INCOMINED WITH PTO VISIONS		(622.05)		(16.76
Cash generated from operations		4,331.08		2,930.39
Income taxes paid (net)		(90.64)		(98.02
Net cash generated from Operating Activities		4,240.44		2,832.37
3. Cash flow from Investing Activities				
Payment towards share application money in a subsidiary company		_		(56.21
Payment towards investment in subsidiary		(155.77)		(118.49
Proceeds from redemption of preference shares in subsidiary		3,000.00		_
Foreclosure Income		65.00		_
Payment for acquisition of VAL's power business through slump sale [Refer				
Note 35 (b)]		(2,893.00)		_
Payment for fixed assets including capital advances		(1,416.47)		(1,258.98
Sale of fixed assets		5.88		16.65
Purchase of current investments		(33,154.07)		(44,167.90
Sale of current investments		33,171.35		44,650.02
Proceeds from forward cover-investments		282.58		11,050.02
Loans to related parties		(385.99)		(3,177.14
Loans repaid by related parties		8.57		267.45
Interest received		330.18		378.21
Dividend on investments		330.10		3/0.21
		1 446 31		1.061.05
- Subsidiaries		1,446.21		1,061.07
- Associate				228.24
- Others		0.14		0.14
Bank deposits not considered as cash and cash equivalents				(a ====
- Placed		(4,008.00)		(2,538.33
- Matured		5,580.69		2,173.59
Net cash used in Investing Activities		1,877.30		(2,541.68



VEDANTA LIMITEDRR Donnelley ProFilehkrdoc1 11.6.19HKR aquim0ma24-Jun-2015 08:54 EST942837 EX99_1 1476FORM 6-KSNGrupee10 rupee8HTM ESS0

Page 1 of 1

We are VedantaCompany OverviewManagement OverviewStatutory ReportsFinancial StatementsStatementsStandalone

Cash Flow Statement for the year ended March 31, 2015

		Year ended March 31, 2015	(₹ in Crore) Year ended March 31, 2014
C.	Cash flow from Financing Activities		
	Proceeds from Long-term borrowings	13,140.00	7,620.06
	Repayment of Long-term borrowings	(14,466.65)	(4,482.89)
	Proceeds from Short-term borrowings	48,670.40	46,403.68
	Repayment of Short-term borrowings	(48,888.93)	(46,087.54)
	Repayment of short-term borrowings to related parties	(15.79)	(324.02)
	Interest and finance charges paid	(3,595.34)	(2,776.57)
	Dividend and tax thereon paid	(1,037.64)	(858.33)
	Net cash from Financing Activities	(6,193.95)	(505.61)
	Net decrease in cash and cash equivalents	(76.21)	(214.92)
	Cash and cash equivalents at the beginning of the year	289.72	15.55
	Add: Pursuant to Scheme of Amalgamation (Refer note no. 33 for current year and note no. 35		
	for previous year)	0.48	489.09
	Cash and cash equivalents at the end of the year (as per Accounting Standard 3: Cash flow		
	statements)	213.99	289.72
	Add: Bank balances not considered as cash and cash equivalents	250.15	1,820.64
	Closing balance of Cash and cash equivalents (Refer note no. 19)	464.14	2,110.36

Notes:

- 1) The figures in bracket indicates outflow.
- 2) (a) An amount of ₹ 0.48 Crore (Previous year ₹ 489.09 Crore) in the current year relates to cash and cash equivalents balances with the entities on the date of them becoming part of the Company, consequent to Schemes of Amalgamation. The Scheme of Amalgamation did not involve any cash outflow, since the entities that were amalgamated with the Company were wholly owned subsidiaries of the Company.
 - (b) The Scheme of Amalgamation in the previous year did not involve any cash outflow, since the consideration to the shareholders of the transferor companies were through issue of equity shares.
- During the year, short term loans of ₹ 693.66 Crore (Previous year ₹ 2,099.95 Crore) to Talwandi Sabo Power Limited and ₹ 12.95 Crore (Previous year ₹ Nil) of interest income on these loans have been converted into equity investment and the same has been considered as non cash item.

The accompanying notes are forming part of the financial statements.

In terms of our report attached

For and on behalf of Board of Directors

For Deloitte Haskins & Sells LLP

Chartered Accountants

Navin Agarwal
Executive Chairman

Thomas Albanese
Chief Executive Officer

Jitendra Agarwal

Partner

D. D. Jalan

Whole Time Director & Chief Financial Officer

Rajiv Choubey Company Secretary

Place: Mumbai Date: April 29, 2015



VEDANTA LIMITEDRR Donnelley ProFilehkrdoc1 11.6.19HKR valdj0ma24-Jun-2015 01:25 EST942837 EX99_1 1484FORM 6-KSNGrupee10HTM ESS0

Page 1 of 2

Vedanta Limited (formerly known as Sesa Sterlite Ltd. / Sesa Goa Ltd.)

Annual Report 2014-15

Notes

forming part of the financial statements as at and for the year ended March 31, 2015

1 Company overview:

Vedanta Limited [formerly known as Sesa Sterlite Limited/ Sesa Goa Limited] ("Vedanta" or "the Company") is engaged in the business of iron ore mining, non-ferrous metals (copper and aluminium production) and commercial power generation. Vedanta's equity shares are listed on National Stock Exchange and Bombay Stock Exchange in India and its American depository shares ("ADS") are listed on New York Stock Exchange in United States of America. Each ADS represents four equity shares. Vedanta is majority-owned and controlled subsidiary of Vedanta Resources Plc, the London listed diversified natural resource company.

The Company's iron ore business (Iron ore) consist of iron ore exploration, mining, beneficiation and exports. Vedanta has iron ore mining operations in the States of Goa and Karnataka. Vedanta is also in the business of manufacturing pig iron and metallurgical coke.

The Company's copper business (Copper India) principally consists of custom smelting and includes a copper smelter, a refinery, a phosphoric acid plant and power plants at Tuticorin, Tamilnadu and a refinery and two copper rod plants at Silvassa in the Union Territory of Dadra and Nagar Haveli.

The Company's power business (Jharsuguda 2,400 MW power plant) comprise of 2,400 MW (four units of 600 MW each) thermal coal based power facility in the State of Odisha.

The Company's aluminium business (Jharsuguda aluminium) principally consists of production of 1.0 mtpa alumina at Lanjigarh, Odisha, production of 0.5 mtpa aluminium at Jharsuguda, Odisha and captive power plants situated at Jharsuguda & Lanjigarh. The Company is also setting up a 1.25 mtpa aluminium smelter at Jharsuguda, 4.0 mtpa of alumina refinery at Lanjigarh and 210 MW at Lanjigarh.

Subsequent to the year end, pursuant to the approval of the members of the Company and the receipt of fresh certificate of incorporation from the Ministry of Corporate Affairs dated April 21, 2015, name of the Company has been changed to Vedanta Limited.

During the previous year, pursuant to approval received from Registrar of Companies, the name of the Company had been changed from Sesa Goa to Sesa Sterlite Limited, w.e.f. September 18, 2013.

2 Statement of significant accounting policies:

(a) Basis of preparation

The financial statements of the Company have

of assets and liabilities (including contingent liabilities) on the date of the financial statements and the reported amount of revenues and expenses during the reporting period. The management believes that the estimates used in preparation of the financial statements are prudent and reasonable. Future results could differ due to these estimates and the differences between the actual results and the estimates are recognised in the periods in which the results are known/materialise.

(c) Inventories

Inventories are stated at the lower of cost and net realisable value, less any provision for obsolescence. Materials and other supplies held for use in the production of inventories are not written down below cost if the finished products in which they will be incorporated are expected to be sold at or above cost.

Cost is determined on the following basis:

- (i) purchased copper concentrate is recorded at cost on a First In First Out ("FIFO") basis; all other raw materials including stores and spares are valued on a weighted average basis;
- (ii) finished products and work-in-progress are valued at raw material cost plus costs of conversion, comprising labour costs and an attributable proportion of manufacturing overheads based on normal levels of activity and are moved out of inventory on a weighted average basis except in case of copper finished products and work-inprogress which is determined on FIFO basis;
- (iii) Immaterial by-products and scrap are valued at net realisable value.

Net realisable value is determined based on estimated selling price, less further costs expected to be incurred to completion and disposal.

(d) Depreciation and amortization

Depreciable amount for assets is the cost of an asset, or other amount substituted for cost, less its estimated residual value.

Depreciation on tangible fixed assets has been provided on straight line method (SLM) as per the useful life prescribed in Schedule II to the Companies Act, 2013 except that:

(i) Mining leases are amortised in proportion to actual quantity of ore extracted there from.



VEDANTA LIMITED RR Donnelley ProFile hkrdoc1 hKR valdj0ma 24-Jun-2015 01:25 EST 942837 EX99_1 148 4

SNG

Page 2 of 2

HTM ESS

been prepared on an accrual basis under historical cost convention and in accordance with Generally Accepted Accounting Principles in India ('Indian GAAP') to comply with the Accounting Standards specified under Section 133 of the Companies Act, 2013, read with Rule 7 of the Companies (Accounts) Rules 2014 and the relevant provisions of the Companies Act 2013. The accounting policies adopted in the presentation of the financial statements are consistent with those followed in the previous year.

(b) Use of estimates

FORM 6-K

The preparation of the financial statements in conformity with Indian GAAP requires the management to make estimates and assumptions that affect the reported amount

- (ii) Amounts paid as stamp duties and other statutory levies for renewal of owned mining leases are amortised over the operating period of lease.
- (iii) Individual items of assets costing upto ₹ 5,000 are fully depreciated in the year of acquisition.
- (iv) Additions on account of insurance spares, additions/ extensions forming an integral part of existing plants and the revised carrying amount of the assets identified as impaired, are depreciated over residual life of the respective fixed assets.
- (v) Lease hold lands and buildings are amortised over the duration of lease.
- (vi) Railway wagons procured under Wagon Investment Scheme (WIS) are depreciated at the rate of 10% per annum on straight line method basis.



VEDANTA LIMITEDRR Donnelley ProFilehkrdoc1 11.6.19HKR aquim0ma24-Jun-2015 08:54 EST942837 EX99_1 14972-149FORM 6-KSNGHTM ESS0

Page 1 of 2

We are VedantaCompany OverviewManagement OverviewStatutory ReportsFinancial StatementsStatements

Notes

forming part of the financial statements as at and for the year ended March 31, 2015

In respect of plant and equipment and certain assets, the life of the assets have been assessed based on management's assessment of independent technical evaluation/advice, taking into account, inter-alia, the nature of the assets, the estimated usage of the assets, the operating condition of the assets, past history of replacement and maintenance support.

Intangible assets are amortised over their estimated useful life. Software is amortised on straight line method over the useful life of the asset or 5 years whichever is shorter. Amounts paid for securing mining rights are amortised over the period of the mining lease. The estimated useful life of the intangible assets and the amortisation period are reviewed at the end of each financial year and the amortisation period is revised to reflect the changed pattern, if any.

(e) Revenue recognition

(i) Sale of goods:

Revenue is recognised when significant risks and rewards of ownership of the goods sold are transferred to the customer and the commodity has been delivered to the shipping agent/customer and it can be reliably measured and it is reasonable to expect ultimate collection. Revenue from operations comprises of sale of goods, services, scrap, export incentives and includes excise duty and are net of sales tax/value added tax and rebates and discounts.

Revenue from sale of power is recognised when delivered and measured based on rates as per bilateral contractual agreements with buyers / at rate arrived at based on the principles laid down under the relevant Tariff Regulations as notified by the regulatory bodies, as applicable.

(ii) Export incentives:

Export benefits are accounted for in the year of exports based on eligibility and when there is no uncertainty in receiving the same.

(iii) Income from services:

Revenue in respect of contracts for services is recognised when the services are rendered and related costs are incurred.

period prices are not finalised as at the year end are restated at forward LME / LBMA rates as at the year end and adjustments are made based on the metal contents as per laboratory assessments done by the Company pending final invoice.

(g) Tangible fixed assets

Fixed assets, are carried at historical cost (net of MODVAT / CENVAT / VAT) less accumulated depreciation / amortization and impairment losses, if any. Costs include non refundable taxes and duties, borrowing costs and other expenses incidental to the acquisition and installation upto the date the asset is ready for intended use.

Projects under which assets are not ready for their intended use and other capital work in progress are carried at cost, comprising direct cost, related incidental expenses and attributable interest till the commissioning of the project.

The Company has adopted para 46/46A of AS 11 - The Effects of Changes in Foreign Exchange Rates and accordingly the cost of acquisition is adjusted for exchange differences relating to long-term foreign currency monetary liabilities attributable to the acquisition of fixed assets and the adjusted cost of respective fixed assets are depreciated over the remaining useful life of such assets.

The Company's mining leases having ore reserves are not valued, however, amounts paid to government authorities towards renewal of owned mining leases are capitalised as a part of mining rights.

Fixed assets retired from active use and held for sale are stated at the lower of their net book value and net realisable value and are disclosed separately under "Other current assets".

Machinery spares which can be used only in connection with an item of fixed asset and whose use is expected to be irregular are capitalised and depreciated over the useful life of the principal item of the relevant assets.

Expenditure during construction period:

All costs attributable to the construction of project or incurred in relation to the project under construction, net of income, during the construction / pre-production period, are aggregated under expenditure during construction period to be allocated to individual identified assets on completion.

(h) Intangible assets



VEDANTA LIMITED RR Donnelley ProFile 11.6.19 HKR aquim0ma 24-Jun-2015 08:54 EST 942837 EX99_1 149 7

SNG HTM ESS OC

age 2 of 2

(iv) Other income:

FORM 6-K

- Interest income is recognised on a time proportion basis by reference to the principal outstanding and at the interest rate applicable.
- Dividend income is recognised when the right to receive dividend is established.

(f) Import of copper concentrate and sale of copper and slime

In accordance with the prevailing international market practice, purchase of copper concentrate and sale of copper and slime are accounted for on provisional invoice basis pending final invoice in terms of purchase contract / sales contract respectively. The cases where quotational

Intangible assets are carried at cost less accumulated amortisation and impairment losses. The cost of intangible assets comprises its purchase price and any directly attributable expenditure on making the asset ready for its intended use and net of any trade discounts and rebates.

(i) Borrowing costs

Borrowing costs include interest, amortisation of ancillary costs incurred and exchange differences arising from foreign currency borrowings to the extent they are regarded as an adjustment to the interest cost. Borrowing costs attributable to the acquisition or construction of qualifying assets are capitalised as part of the cost of such assets upto the date when such assets are ready for their intended use. Other borrowing costs are charged as expense in the year in which they are incurred. Capitalisation of borrowing costs is suspended and charged to the Statement of Profit and Loss during the extended periods when active development on the qualifying assets is interrupted.



VEDANTA LIMITED RR Donnelley ProFile 11.6.19 HKR cacam0ma 23-Jun-2015 23:43 EST 942837 EX99_1 150 8*

SNG HTM ESS 00

Page 1 of 2

Vedanta Limited (formerly known as Sesa Sterlite Ltd. / Sesa Goa Ltd.)

Annual Report 2014-15

Notes

FORM 6-K

forming part of the financial statements as at and for the year ended March 31, 2015

(j) Foreign currency transactions

Transactions denominated in foreign currencies are recorded at the exchange rate prevailing on the date of the transaction or at rates that closely approximate the rate at the date of the transaction.

Foreign currency monetary items outstanding at the balance sheet date are restated at year end rates. In case of monetary items which are hedged by derivative instruments, the valuation is done in accordance with accounting policy (n) on "Derivative instruments".

Any income or expense on account of exchange difference either on settlement or on translation is recognised in the Statement of Profit and Loss except that in respect of long term foreign currency monetary items relatable to acquisition of depreciable fixed assets, such difference is adjusted to the carrying cost of the depreciable fixed assets. In respect of other long term foreign currency monetary items, the same is transferred to "Foreign Currency Monetary Translation Difference Account" and amortised over the balance period of such long term foreign currency monetary items but not beyond March 31, 2020.

Non monetary foreign currency items are carried at cost.

(k) Employee benefits

(i) Short-term:

The undiscounted amount of short-term employee benefits expected to be paid in exchange for the services rendered by employees are recognised during the year when the employees render the service. These benefits include performance incentive and compensated absences which are expected to occur within twelve months after the end of the period in which the employee renders the related service.

(ii) Long-term:

(a) Provident fund and family pension:

The employees of the Company are entitled to receive benefits in the form of provident fund and family pension, a defined benefit plan and a defined contribution plan, in which both employees and the Company make monthly / annual contributions equal to specified percentage of employee's salary. The contributions, as specified under law, are made to the provident

administer the fund. The Company recognises such contributions as expense over the period of services rendered.

(c) Gratuity:

The Company accounts for the net present value of its obligations for gratuity benefits, a defined benefit plan, based on an independent actuarial valuation carried out at each Balance Sheet date using the projected unit credit method. Annual contributions are made by the Company to gratuity funds established as trusts or managed by insurance companies. Actuarial gains and losses are immediately recognised in the Statement of Profit and Loss.

(l) Investments

- Long-term investments are carried individually at cost less provision for diminution, other than temporary, in the value of investments.
- (ii) Current investments are carried individually, at lower of cost and fair value.

Cost of investments include acquisition charges such as brokerage, fees and duties.

(m) Issue expenses

Expenses of debenture / bond / floating rate note issued are charged to Statement of Profit and Loss over the tenure of the instrument. Expenses related to equity and equity related instruments are adjusted against the securities premium account.

(n) Derivative instruments

The Company enters into forwards, options, swaps contract and other derivative financial instruments, in order to hedge its exposure to foreign exchange, interest rate and commodity price risks. The Company neither holds nor issues any derivative financial instruments for speculative purposes.

The premium and discount arising at inception of forward contracts is amortised as expense or income over the life of the contract.

Changes in the fair value of derivatives that are designated and qualify as fair value hedges are recorded in the Statement of Profit and Loss. The hedged item is recorded at fair value. Gain or loss if any, is recorded in the Statement of Profit and Loss and is offset by the gain or loss from the



VEDANTA LIMITED RR Donnelley ProFile 23-Jun-2015 23:43 EST hkrdoc1 11.6.19 HKR cacam0ma 942837 EX99 1 150

SNG

fund set up as irrevocable trust by the Company or to respective Regional Provident Fund commissioner. The Company is liable for monthly / annual contributions and shortfall, if any, in the fund assets based on the specified rates of return. Such contributions and shortfall, if any is recognised as expenses in the year incurred.

(b) Superannuation / Annuity fund:

FORM 6-K

The Company provides for a superannuation/ annuity fund, a defined contribution plan, for certain categories of employees. The contributions are made annually at a pre-determined proportion of employee's salary to insurance companies which

change in the fair value of the derivative.

Changes in the fair value of derivatives that are designated and qualify as cash flow hedges and are determined to be an effective hedge are recorded in hedging reserve account. Any cumulative gain or loss on the hedging instrument recognised in hedging reserve is retained in hedging reserve until the forecast transaction occurs. Amounts deferred to hedging reserve are recycled in the Statement of Profit and Loss in the periods when the hedged item is recognised in the Statement of Profit and Loss or when the portion of the gain or loss is determined to be an ineffective hedge.

If a hedge of a forecast transaction subsequently results in the recognition of a non-financial assets or a non-financial liability, or a forecast transaction for a non-financial asset or nonfinancial liability becomes a firm commitment for which cash flow hedge accounting is applied, the associated gains and losses that were recognized in hedging reserve are included in the initial cost or other carrying amount of the asset and liability.



 VEDANTA LIMITED
 RR Donnelley ProFile
 hkrdoc1 11.6.19
 HKR aquim0ma
 24-Jun-2015 08:58 EST
 942837 EX99_1 151
 7

FORM 6-K SNG HTM ESS 00

Page 1 of 2

We are VedantaCompany OverviewManagement OverviewStatutory ReportsFinancial StatementsStandalone

Notes

forming part of the financial statements as at and for the year ended March 31, 2015

Derivative financial instruments that do not qualify for hedge accounting and are outstanding at the balance sheet date are marked to market and gains or losses are recognised in the Statement of Profit and Loss. Hedge accounting is discontinued when the hedging instrument expires or is sold, terminated or exercised, or no longer qualifies for hedge accounting. If a hedged transaction is no longer expected to occur, the net cumulative gain or loss recognised in hedging reserve is transferred to Statement of Profit and Loss for the year.

(o) Taxation

Tax expenses for the year, comprising of current and deferred tax are included in the determination of net profit or loss of the period. Current tax is measured at the amount expected to be paid to the tax authorities in accordance with the prevailing tax laws.

Minimum Alternate Tax (MAT) paid in accordance with the tax laws, which gives future economic benefits in the form of adjustment to future income tax liability, is considered as an asset, if there is convincing evidence that the Company will pay normal income tax.

Accordingly, MAT is recognised as an asset in the Balance Sheet when it is probable that future economic benefit associated with it will flow to the Company.

Deferred tax is recognised on timing differences, being the differences between the taxable income and the accounting income that originate in one period and are capable of reversal in one or more subsequent periods. Deferred tax is measured using the tax rates and the tax laws enacted or substantively enacted as at the reporting date. Deferred tax liabilities are recognised for all timing differences. Deferred tax assets are recognised for timing differences of items other than unabsorbed depreciation and carry forward losses only to the extent that reasonable certainty exists that sufficient future taxable income will be available against which these can be realised. However, if there are unabsorbed depreciation, carry forward of losses and items relating to capital losses, deferred tax assets are recognised only if there is virtual certainty supported by convincing evidence that there will be sufficient future taxable income available to realise the assets. Deferred tax assets and liabilities are offset if such items relate to taxes on income levied by the same governing tax laws and the Company has a legally enforceable right for such set off.

The recoverable amount is the greater of the net selling price and their value in use. Net selling price is the amount obtainable from the sale of an asset in an arm's length transaction between knowledgeable, willing parties, less the costs of disposal. Net selling price is determined as the present value of the estimated future cash flows expected to arise from the continued use of the asset, including any expansion prospects, and its eventual disposal, using assumptions that an independent market participant may take into account. Value in use is arrived at by discounting the future cash flows to their present value based on an appropriate discount factor.

When there is indication that an impairment loss recognised for an asset (other than a revalued asset) in earlier accounting periods no longer exists or may have decreased, such reversal of impairment loss is recognised in the Statement of Profit and Loss, to the extent the amount was previously charged to the Statement of Profit and Loss. In case of revalued assets such reversal is not recognised.

(q) Provisions, contingent liabilities and contingent assets

A provision is recognised when the Company has a present obligation as a result of past events and it is probable that an outflow of resources will be required to settle the obligation in respect of which a reliable estimate can be made. Provisions (excluding retirement benefits) are not discounted to their present value and are determined based on the best estimate required to settle the obligation at the Balance Sheet date. These are reviewed at each Balance Sheet date and adjusted to reflect the current best estimates. Contingent liabilities are not recognised but are disclosed in the financial statements. Contingent assets are neither recognised nor disclosed in the financial statements.

(r) Segment reporting

The Company identifies primary segments based on the nature of risks and returns, the organization structure and the internal reporting system. The operating segments are the segments for which separate financial information is available and for which operating profit / loss amounts are evaluated regularly by the Board of Directors in deciding how to allocate resources and in assessing performance.

The accounting policies adopted for segment



 VEDANTA LIMITED
 RR Donnelley ProFile
 hkrdoc1 11.6.19
 HKR aquim0ma
 24-Jun-2015 08:58 EST
 942837 EX99_1 151
 7°

FORM 6-K SNG HTM ESS OC

age 2 of 2

Deferred tax assets are reviewed at each Balance Sheet date for their realisability.

(p) Impairment of assets

The carrying values of assets / cash generating units at each balance sheet date are reviewed for impairment, if any indication of impairment exists.

If the carrying amount of the assets exceed the estimated recoverable amount, impairment is recognised for such excess amount. The impairment loss is recognised as an expense in the Statement of Profit and Loss, unless the asset is carried at revalued amount, in which case any impairment loss of the revalued asset is treated as a revaluation decrease to the extent a revaluation reserve is available for that asset.

reporting are in line with the accounting policies of the Company. Segment revenue, segment results, segment assets and segment liabilities have been identified to segments on the basis of their relationship to the operating activities of the segment.

Inter-segment revenue is accounted on the basis of transactions which are primarily determined based on market / fair value factors.

Revenue, expenses, assets and liabilities which relates to the Company as a whole and are not allocable to segments on reasonable basis have been included under "unallocated revenue / results / assets /liabilities".

(s) Cash flow statement

Cash flows are reported using indirect method as set out in Accounting Standard (AS) -3 "Cash Flow Statement", whereby profit / (loss) before extraordinary items and tax is adjusted for the effects of transactions of non-cash nature and any deferrals or accruals of past or future cash receipts or payments. The cash flows from operating, investing and financing activities of the Company are segregated based on the available information.



VEDANTA LIMITEDRR Donnelley ProFilehkrdoc1 11.6.19HKR valdj0ma24-Jun-2015 02:53 EST942837 EX99_1 15213FORM 6-KSNGrupee10 rupee8HTM ESS0

Page 1 of 2

Vedanta Limited (formerly known as Sesa Sterlite Ltd. / Sesa Goa Ltd.)

Annual Report 2014-15

Notes

forming part of the financial statements as at and for the year ended March 31, 2015

Cash and cash equivalents

Cash comprises cash at bank and in hand and demand deposits with banks. Cash equivalents are short-term balances (with an original maturity of three months or less from the date of acquisition), highly liquid investments that are readily convertible into known amounts of cash and which are subject to insignificant risk of changes in value.

(t) Earnings per share

Basic earnings per share are calculated by dividing the net profit or loss after tax (including the post tax effect of extraordinary items, if any) for the year attributable to equity shareholders by the weighted average number of equity shares outstanding during the year. The weighted average number of equity shares outstanding during the year is adjusted for events of bonus issue, bonus element in a rights issue to existing shareholders, share split and reverse share split (consolidation of shares).

For the purpose of calculating diluted earnings per share, the net profit or loss after tax (including the post tax effect of extraordinary items, if any) for the year attributable to equity shareholders and the weighted average number of shares outstanding during the year are adjusted for the effects of all dilutive potential equity shares, if any.

(u) Operating cycle

Based on the nature of products / activities of the Company and the normal time between acquisition of assets and their realisation in cash or cash equivalents, the Company has determined its operating cycle as 12 months for the purpose of classification of its assets and liabilities as current and non-current.

3 Share capital

		As at March 3	31, 2015 Amount	As at March	31, 2014 Amount
Par	ticulars	Number	(₹ in Crore)	Number	(₹ in Crore)
A.	Authorised equity share capital				
	Opening balance [equity shares of ₹ 1 each with voting				
	rights]	51,260,000,000	5,126.00	1,000,000,000	100.00
	Add: Pursuant to the Scheme of Amalgamation				
	(Refer note no. 33 for amalgamation during the year)*	10,100,000	1.01	50,260,000,000	5,026.00
	Closing balance	51,270,100,000	5,127.01	51,260,000,000	5,126.00

^{*} includes 10,000,000 shares of ₹ 1/- each increased pursuant to Scheme of Amalgamation with Sterlite Infra Limited subsequent to filing of the order with the Registrar of Companies on April 8, 2015.

Authorised preference share capital				
Opening balance	_	_	_	
Add: Pursuant to the Scheme of Amalgamation				
[preference shares of ₹ 10/- each] (Refer note no. 33)	35,000,000	35.00		
Closing balance	35,000,000	35.00		
Issued, subscribed and paid up				
Opening balance [equity shares of ₹ 1/- each with voting				
rights]	2,965,004,871	296.50	869,101,423	86.91
Add: Issued pursuant to the Scheme of Amalgamation	<u> </u>	_	2,095,903,448	209.59
Closing balance*	2,965,004,871	296.50	2,965,004,871	296.50
	Add: Pursuant to the Scheme of Amalgamation [preference shares of ₹ 10/- each] (Refer note no. 33) Closing balance Issued, subscribed and paid up Opening balance [equity shares of ₹ 1/- each with voting rights] Add: Issued pursuant to the Scheme of Amalgamation	Opening balance Add: Pursuant to the Scheme of Amalgamation [preference shares of ₹ 10/- each] (Refer note no. 33) Closing balance Issued, subscribed and paid up Opening balance [equity shares of ₹ 1/- each with voting rights] Add: Issued pursuant to the Scheme of Amalgamation — 2,965,004,871	Opening balance Add: Pursuant to the Scheme of Amalgamation [preference shares of ₹10/- each] (Refer note no. 33) Closing balance Issued, subscribed and paid up Opening balance [equity shares of ₹1/- each with voting rights] Add: Issued pursuant to the Scheme of Amalgamation — — —	Opening balance Add: Pursuant to the Scheme of Amalgamation [preference shares of ₹10/- each] (Refer note no. 33) Closing balance Issued, subscribed and paid up Opening balance [equity shares of ₹1/- each with voting rights] Add: Issued pursuant to the Scheme of Amalgamation — — — 2,095,903,448

^{*} includes 310,632 (Previous year 330,384) equity shares kept in abeyance. These shares are not part of listed equity capital.



VEDANTA LIMITED 24-Jun-2015 02:53 EST RR Donnelley ProFile HKR valdj0ma hkrdoc1 11.6.19 HTM ESS 00 Page 2 of 2 00 FORM 6-K SNG

Shares held by ultimate holding company and its subsidiaries/associates C.

	As at March 31, 2015		As at March 31, 201	
	No. of	% of	No. of	% of
<u>Particulars</u>	Shares held	holding	Shares held	holding
Twin Star Holdings Limited	1,280,084,749	43.18	1,144,661,034	38.61
Twin Star Holdings Limited (2)	99,292,708	3.35	99,292,708	3.35
Finsider International Company Limited	401,496,480	13.54	401,496,480	13.54
Westglobe Limited	44,343,139	1.50	44,343,139	1.50
Welter Trading Limited	38,241,056	1.29	38,241,056	1.29
Total	1,863,458,132	62.86	1,728,034,417	58.29

⁽¹⁾ All the above entities are subsidiaries of Volcan Investments Limited, the ultimate holding company.

⁽²⁾ Represented by 24,823,177 American Depository Shares ("ADS").



VEDANTA LIMITEDRR Donnelley ProFilehkrdoc1 11.6.19HKR aquim0ma24-Jun-2015 08:58 EST942837 EX99_1 1537FORM 6-KSNGrupee10 rupee8HTM ESS0

Page 1 of 2

We are VedantaCompany OverviewManagement OverviewStatutory ReportsFinancial StatementsStandalone

Notes

forming part of the financial statements as at and for the year ended March 31, 2015

D. Aggregate number of bonus shares issued, shares issued for consideration other than cash and shares bought back during the period of five years immediately preceding the reporting date

<u>Particulars</u>	As at March 31, 2015	As at March 31, 2014
Equity shares issued pursuant to Schemes of Amalgamation (in FY 2013-14)	2,095,903,448	2,095,903,448
Equity shares allotted as fully paid-up shares for consideration other than cash pursuant to the Scheme of Amalgamation (in FY 2010-11)	9,398,864	9,398,864

E. Details of shareholders holding more than 5% shares in the Company

	As at March 31, 2015		at March 31, 2015 As at March 31, 20	
	No. of	% of	No. of	% of
<u>Particulars</u>	Shares held	holding	Shares held	holding
Twin Star Holdings Limited	1,280,084,749	43.18	1,144,661,034	38.61
Twin Star Holdings Limited #	99,292,708	3.35	99,292,708	3.35
Finsider International Company Limited	401,496,480	13.54	401,496,480	13.54
CITI Bank N. A. New York @				
(Represented by ADS held as depository)	122,039,080	4.12	149,817,772	5.05

- # 24,823,177 ADS, held by CITI Bank N.A. New York as a depository.
- @ Excludes ADS held on behalf of Twin Star Holdings Limited

F. Other disclosures

- The Company has one class of equity shares having a par value of ₹ 1 per share. Each shareholder is eligible for one vote per share held and dividend as and when declared by the Company. The dividend proposed by the Board of Directors is subject to the approval of the shareholders in the ensuing Annual General Meeting, except in case of interim dividend which is paid as and when declared by the Board of Directors. In the event of liquidation of the Company, the holders of equity shares will be entitled to receive any of the remaining assets of the Company, after distribution of all preferential amounts, in proportion to their shareholding.
- (2) ADS shareholders do not have right to attend General meetings in person and also do not have right to vote.

- They are represented by depository, CITI Bank N.A. New York. As on March 31, 2015, 221,331,788 equity shares were held in the form of 55,332,947 ADS.
- In terms of Scheme of Arrangement as approved by the Hon'ble High Court of Judicature at Mumbai, vide its order dated April 19, 2002 the erstwhile Sterlite Industries (India) Limited during 2002-2003 reduced its paid up share capital by ₹ 10.03 Crore. There are 219,214 equity shares of ₹ 1 each pending clearance from NSDL/CDSL. The Company has filed application in Hon'ble High Court of Mumbai to cancel these shares, the final decision on which is pending. Hon'ble High Court of Judicature at Mumbai, vide its interim order dated September 06, 2002 restrained any transaction with respect to subject shares.



9_1 153 7* HTM ESS 0C Page 2 of 2 **VEDANTA LIMITED** 24-Jun-2015 08:58 EST RR Donnelley ProFile hkrdoc1 11.6.19 HKR aquim0ma 942837 EX99_1 153 FORM 6-K SNG

Reserves & surplus 4

Particulars Particulars Particulars	As at March 31, 2015	(t in Crore) As at March 31, 2014
Capital reserve		
Balance at the beginning of the year	1.96	0.25
Add: Pursuant to the Scheme of Amalgamation		
(Refer note no. 33 for current year and note no. 35 for		
previous year)	129.80	1.71
Balance as at the end of the year	131.76	1.96
Preference share redemption reserve		
Balance at the beginning of the year	76.88	_
Add: Pursuant to the Scheme of Amalgamation (Refer note no. 35)	_	76.88
Balance as at the end of the year	76.88	76.88
Securities premium account		
Balance as at the beginning of the year	19,964.95	1,869.42
Add: Pursuant to the Scheme of Amalgamation (Refer note		
no. 35)	_	18,095.53
Balance as at the end of the year	19,964.95	19,964.95



VEDANTA LIMITEDRR Donnelley ProFilehkrdoc1 11.6.19HKR valdj0ma24-Jun-2015 02:35 EST942837 EX99_1 1547FORM 6-KSNGrupee10 rupee8HTM ESS0

Page 1 of 1

Vedanta Limited (formerly known as Sesa Sterlite Ltd. / Sesa Goa Ltd.)

Annual Report 2014-15

Notes

forming part of the financial statements as at and for the year ended March 31, 2015

4 Reserves & surplus (contd.)

Particulars			
Particulars Debenture redemption reserve Balance as at the beginning of the year Add: Pursuant to the Scheme of Amalgamation (Refer note no. 35) — 54.58 Add: Transferred from Surplus in Statement of Profit and Loss — (15.00) Balance as at the end of the year 668.36 357.95 General reserve Balance as at the beginning of the year 11,926.54 8.997.37 (16.89) Add: Pursuant to the Scheme of Amalgamation (Refer note no. 35 for previous year) (14.01) 2.814.17 Add: Amount transferred from Surplus in Statement of Profit and Loss — 11,912.53 11,926.54 Hedging reserve 11,912.53 11,926.54 11,926.54 Balance as at the end of the year 11,912.53 11,926.54 Hedging reserve 11,912.53 11,926.54 Balance as at the beginning of the year 11,912.53 11,926.54 Hedging reserve 28.40 22.22 71,79 Add: Pursuant to the Scheme of Amalgamation (Refer note no. 35) — 28.84 Add: Effect of foreign exchange rate variations on hedging instrumen outstanding at the end of the year (net of deferred tax of ₹ Nil (Previous year ₹ 36.96 Crore) (22.22) 71,79 Less: Amount transferred to Statement of Profit and Loss [net of deferred tax of ₹ 36.96 Crore (Previous year ₹ 36.96 Crore (22.22) 63.33 Capital redemption reserve (63.33) (37.30) Balance as at the end of the year 1,52 — 1.52 Balance as at the beginning of the year 2,14 2,14 Surplus in statement of profit and loss 1.52 1.52 Balance as at the beginning and as at the end of the year 987.05 2,067.70 Less: Pursuant to the Scheme of Amalgamation (Refer note no. 35) — 1.52 Balance as at the beginning of the year 987.05 2,067.70 Less: Pursuant to the Scheme of Amalgamation (Refer note no. 33 for current year and note no. 35 for previous year 1,977.9		A4	
Debenture redemption reserve Balance as at the beginning of the year 54.58 Add: Pursuant to the Scheme of Amalgamation (Refer note no. 35) − 54.58 Add: Transferred from Surplus in Statement of Profit and Loss 310.41 318.37 Less: Transferred to Surplus in Statement of Profit and Loss 668.36 357.95 Balance as at the end of the year 668.36 357.95 General reserve 81.00 Balance as at the beginning of the year 11,926.54 8,997.37 Less) / Add: Pursuant to the Scheme of Amalgamation (Refer note no. 35 for current year and note no. 35 for previous year) (14.01) 2.814.17 Add: Amount transferred from Surplus in Statement of Profit and Loss − 115.00 Balance as at the end of the year 11,912.53 11,926.54 Hedging reserve 11,912.53 11,926.54 Hedging reserve 36.30 − 28.84 Add: Effect of foreign exchange rate variations on hedging instrument outstanding at the end of the year (net of deferred tax of ₹ Nil (Previous year ₹ 36.96 Crore) (22.22) 71.79 Less: Amount transferred to Statement of Profit and Loss [net of deferred tax of ₹ 36.96 Crore (Previous year ₹ 36.96 Crore) (30.33 (37.30) Balance as at the end of the year (40.50 (4	Particulars		
Balance as at the beginning of the year 357.95 — 54.58 Add: Pransed to the Scheme of Amalgamation (Refer note no. 35) — 54.58 Add: Transferred from Surplus in Statement of Profit and Loss 310.41 318.37 Less: Transferred to Surplus in Statement of Profit and Loss — (15.00) Balance as at the end of the year 11.926.54 8,997.37 (Cess) / Add' Pursuant to the Scheme of Amalgamation (Refer note no. 33 for current year and note no. 35 for previous year) (14.01) 2,814.17 Add: Amount transferred from Surplus in Statement of Profit and Loss — 115.00 Balance as at the end of the year 11.912.53 11.926.54 Hedging reserve Balance as at the beginning of the year 63.33 — Balance as at the beginning of the year 66.33 — 28.84 Add: Diffect of foreign exchange rate variations on hedging instrument outstanding at the end of the year (net of deferred tax of ₹ Nil (Previous year ₹ 36.96 Crore)) (22.22) 71.79 Less: Amount transferred to Statement of Profit and Loss [net of deferred tax of ₹ 36.96 Crore (22.22) 63.33 — Balance as at the end of the year 1.52 — Add: Pursuant		<u></u>	
Add: Pursuant to the Scheme of Amalgamation (Refer note no. 35) — \$4.58 Add: Transferred from Surplus in Statement of Profit and Loss — (15.00) Balance as at the end of the year — (15.00) Balance as at the beginning of the year — (15.00) Balance as at the beginning of the year — (15.00) Balance as at the beginning of the year — (15.00) Balance as at the beginning of the year — (15.00) Balance as at the beginning of the year — (15.00) Balance as at the beginning of the year and note no. 35 for previous year) — (14.01) — (2.814.17) Add: Amount transferred from Surplus in Statement of Profit and Loss — 115.00 Balance as at the end of the year — (15.00) Balance as at the end of the year — (15.00) Balance as at the beginning of the year — (15.00) Balance as at the beginning of the year — (15.00) — (15.00) — (15.00) Balance as at the beginning of the year — (15.00) — (357.95	
Less: Transferred to Surplus in Statement of Profit and Loss — (15.00)		_	54.58
Balance as at the end of the year 11,926.54 8,997.37	Add: Transferred from Surplus in Statement of Profit and Loss	310.41	318.37
Balance as at the beginning of the year (Less) / Add. Pursuant to the Scheme of Amalgamation (Refer note no. 33 for current year and note no. 35 for previous year) Add: Amount transferred from Surplus in Statement of Profit and Loss Balance as at the end of the year Balance as at the beginning of the year Add: Pursuant to the Scheme of Amalgamation (Refer note no. 35) Balance as at the beginning of the year Add: Provious year ₹ 36.96 Crore) Less: Amount transferred to Statement of Profit and Loss [net of deferred tax of ₹ 36.96 Crore) Less: Amount transferred to Statement of Profit and Loss [net of deferred tax of ₹ 36.96 Crore) (Previous year ₹ 36.96 Crore (Previous year ₹ 36.96 Crore (Previous year ₹ 36.96 Crore) (Previous year ₹ 36.96 Crore (Previous ye	Less: Transferred to Surplus in Statement of Profit and Loss		(15.00)
Balance as at the beginning of the year (Less) / Add: Pursuant to the Scheme of Amalgamation (Refer note no. 35 for current year and note no. 35 for previous year) (14.01) 2,814.17	Balance as at the end of the year	668.36	357.95
(Less) / Add: Pursuant to the Scheme of Amalgamation (Refer note no. 33 for current year and note no. 35 for previous year) (14.01) 2,814.17 Add: Amount transferred from Surplus in Statement of Profit and Loss — 115.00 Balance as at the end of the year 11,912.53 11,926.54 Hedging reserve 563.33 — 28.84 Add: Pursuant to the Scheme of Amalgamation (Refer note no. 35) — 28.84 Add: Effect of foreign exchange rate variations on hedging instrument outstanding at the end of the year (net of deferred tax of ₹ Nil (Previous year ₹ 36.96 Crore)) (22.22) 71.79 Less: Amount transferred to Statement of Profit and Loss [net of deferred tax of ₹ 36.96 Crore (Previous year ₹ Nil)] (63.33) (37.30) Balance as at the end of the year (22.22) 63.33 (37.30) Balance as at the beginning of the year 1.52 — Add: Pursuant to the Scheme of Amalgamation (Refer note no. 35) — 1.52 Amalgamation reserve 1.52 — 1.52 Balance as at the beginning and as at the end of the year 2.14 2.14 Surplus in statement of profit and loss 88.05 2.067.70 Less: Pursuant to the Scheme of Amalgamation (Refer note no. 33 for current year and note no. 35 for previous year) </td <td>General reserve</td> <td></td> <td></td>	General reserve		
(Refer note no. 33 for current year and note no. 35 for previous year) (Refer note no. 33 for current year and note no. 35 for previous year) Add: Amount transferred from Surplus in Statement of Profit and Loss Balance as at the end of the year Hedging reserve Balance as at the beginning of the year Add: Pursuant to the Scheme of Amalgamation (Refer note no. 35) — 28.84 Add: Pursuant to the Scheme of Amalgamation (Refer note no. 35) — 28.84 Add: Effect of foreign exchange rate variations on hedging instrument outstanding at the end of the year (net of deferred tax of ₹ Nil (Previous year ₹ 36.96 Crore)) Less: Amount transferred to Statement of Profit and Loss [net of deferred tax of ₹ 36.96 Crore) (Previous year ₹ Nil)] Balance as at the end of the year (Previous year ₹ Nil)] Balance as at the beginning of the year Add: Pursuant to the Scheme of Amalgamation (Refer note no. 35) — 1.52 Add: Pursuant to the Scheme of Amalgamation (Refer note no. 35) — 1.52 Amalgamation reserve Balance as at the beginning and as at the end of the year Add: Pursuant to the Scheme of Amalgamation (Refer note no. 35) — 1.52 Amalgamation reserve Balance as at the beginning and as at the end of the year Surplus in statement of profit and loss Balance as at the beginning of the year Less: Pursuant to the Scheme of Amalgamation (Refer note no. 33 for current year and note no. 35 for previous year) Add: Profit for the year 1.50(-) Transferred from Debenture redemption reserve 1.50(-) Less: Transferred from Debenture redemption reserve ₹ 1.50(-) Proposed dividend [dividend per share ₹ 2.35/- (Previous year ₹ 1.50/-)] Tax on dividend* Tax on dividend* (2.19) — 7 Transfer to General Reserve Depreciation adjustment consequent to revision in useful lives (net of deferred tax ₹ 1.0.51 Crore) [Refer note no. 32] Balance as at the end of the year Tax no interim and proposed dividend are net of dividend from a subsidiary u/s 115O of lncome Tax Act, 1961.	Balance as at the beginning of the year	11,926.54	8,997.37
Add: Amount transferred from Surplus in Statement of Profit and Loss Balance as at the end of the year Balance as at the beginning of the year Add: Pursuant to the Scheme of Amalgamation (Refer note no. 35) Add: Effect of foreign exchange rate variations on hedging instrument outstanding at the end of the year (net of deferred tax of ₹ Nil (Previous year ₹ 36.96 Crore)) (Previous year ₹ 36.96 Crore) (Previous year ₹ Nil)] Balance as at the end of the year (Previous year ₹ Nil)] Balance as at the end of the year (Previous year ₹ Nil)] Balance as at the end of the year (Previous year ₹ Nil)] Balance as at the end of the year (Previous year ₹ Nil)] Balance as at the beginning of the year Capital redemption reserve Balance as at the beginning of the year Add: Pursuant to the Scheme of Amalgamation (Refer note no. 35) Balance as at the end of the year 1.52 Amalgamation reserve Balance as at the beginning and as at the end of the year Surplus in statement of profit and loss Balance as at the beginning of the year Surplus in statement of profit and loss Balance as at the beginning of the year Less: Pursuant to the Scheme of Amalgamation (Refer note no. 33 for current year and note no. 35 for previous year) Add: Profit for the year Transferred from Debenture redemption reserve Less: Transferred from Debenture redemption reserve Less: Transferred to Debenture redemption reserve 1.00(340.18) Tax on dividend [dividend per share ₹ 1.75/- (Previous year ₹ 1.50/-)] Proposed dividend [dividend per share ₹ 2.35/- (Previous year ₹ 1.50/-)] Tax on dividend ₹ 0.51 Crore) [Refer note no. 32] Balance as at the end of the year Tax on interim and proposed dividend are net of dividend from a subsidiary u/s 115O of lncome Tax Act, 1961.	(Less) / Add: Pursuant to the Scheme of Amalgamation		·
Balance as at the end of the year Hedging reserve Balance as at the beginning of the year Add: Pursuant to the Scheme of Amalgamation (Refer note no. 35) Add: Effect of foreign exchange rate variations on hedging instrument outstanding at the end of the year (net of deferred tax of ₹ 0.69 Crore)) Less: Amount transferred to Statement of Profit and Loss [net of deferred ax of ₹ 0.69 Crore) Less: Amount transferred to Statement of Profit and Loss [net of deferred tax of ₹ 0.69 Crore (Previous year ₹ Nil)] Balance as at the end of the year Capital redemption reserve Balance as at the beginning of the year Amalgamation reserve Balance as at the beginning and as at the end of the year Less: Pursuant to the Scheme of Amalgamation (Refer note no. 35) Balance as at the beginning and as at the end of the year Amalgamation reserve Balance as at the beginning of the year Amalgamation reserve Balance as at the beginning of the year Amalgamation reserve Balance as at the beginning of the year Amalgamation reserve Balance as at the beginning of the year Amalgamation reserve Balance as at the beginning of the year Activated to profit and loss Balance as at the beginning of the year Less: Pursuant to the Scheme of Amalgamation (Refer note no. 33 for current year and note no. 35 for previous year) Add: Profit for the year Transferred from Debenture redemption reserve Transferred from Debenture redemption reserve Transferred from Debenture redemption reserve \$\frac{1.50(-)}{1.07(-)9}\$ Proposed dividend [dividend per share ₹ 2.35/- (Previous year) \$\frac{1.50(-)}{1.07(-)9}\$ Proposed dividend [dividend per share ₹ 2.35/- (Previous year) \$\frac{1.50(-)}{1.07(-)9}\$ Transfer to General Reserve Depreciation adjustment consequent to revision in useful lives (net of deferred tax ₹ 10.51 Crore) [Refer note no. 32] Balance as at the end of the year * Tax on interim and proposed dividend are net of dividend from a subsidiary u/s 1150 of lncome Tax Act, 1961.	(Refer note no. 33 for current year and note no. 35 for previous year)	(14.01)	2,814.17
Hedging reserve Balance as at the beginning of the year Add: Pursuant to the Scheme of Amalgamation (Refer note no. 35) Add: Effect of foreign exchange rate variations on hedging instrument outstanding at the end of the year (net of deferred tax of ₹ Nil (Previous year ₹ 36.96 Crore)) Less: Amount transferred to Statement of Profit and Loss [net of deferred tax of ₹ 36.96 Crore (Previous year ₹ Nil)] Balance as at the end of the year (Previous year ₹ Nil) Balance as at the beginning of the year Add: Pursuant to the Scheme of Amalgamation (Refer note no. 35) Add: Pursuant to the Scheme of Amalgamation (Refer note no. 35) Add: Pursuant to the Scheme of Amalgamation (Refer note no. 35) Balance as at the beginning and as at the end of the year Amalgamation reserve Balance as at the beginning and as at the end of the year Balance as at the beginning of the year Augusta to the Scheme of Amalgamation (Refer note no. 35) Balance as at the beginning of the year (340.18) (74.79) Add: Profit for the year Fransferred to Debenture redemption reserve Fransferred to Debenture redemption reserve 1.927.20 1.076.09 1.772.00 1.076.09 1.772.00 1.076.09 1.772.00 1.076.09	Add: Amount transferred from Surplus in Statement of Profit and Loss		115.00
Balance as at the beginning of the year Add: Pursuant to the Scheme of Amalgamation (Refer note no. 35) Add: Effect of foreign exchange rate variations on hedging instrument outstanding at the end of the year (net of deferred tax of ₹ Nil (Previous year ₹ 36.96 Crore)) Less: Amount transferred to Statement of Profit and Loss [net of deferred tax of ₹ 36.96 Crore) Less: Amount transferred to Statement of Profit and Loss [net of deferred tax of ₹ 36.96 Crore) (Previous year ₹ Nil)] Balance as at the end of the year (22.22) 63.33 (37.30) Balance as at the end of the year (27.22) Balance as at the beginning of the year (28.22) 63.33 (37.30) Balance as at the beginning of the year Capital redemption reserve Balance as at the beginning of the year Add: Pursuant to the Scheme of Amalgamation (Refer note no. 35) ———————————————————————————————————	Balance as at the end of the year	11,912.53	11,926.54
Add: Pursuant to the Scheme of Amalgamation (Refer note no. 35) — 28.84 Add: Effect of foreign exchange rate variations on hedging instrument outstanding at the end of the year (net of deferred tax of ₹ Nil (Previous year ₹ 36.96 Crore)) Less: Amount transferred to Statement of Profit and Loss [net of deferred tax of ₹ 36.96 Crore (Previous year ₹ Nil)] Balance as at the end of the year Capital redemption reserve Balance as at the beginning of the year Add: Pursuant to the Scheme of Amalgamation (Refer note no. 35) — 1.52 Less: Pursuant to the Scheme of Amalgamation (Refer note no. 35) — 1.52 Less: Pursuant to the Scheme of Amalgamation (Refer note no. 35) — 1.52 Less: Pursuant to the Scheme of Amalgamation (Refer note no. 35) — 1.52 Less: Pursuant to the Scheme of Amalgamation (Refer note no. 33 for current year and note no. 35 for previous year) (340.18) (774.79) Add: Profit for the year 1,927.20 1,076.09 Transferred from Debenture redemption reserve (310.41) (318.37) Interim dividend [dividend per share ₹ 1.75/- (Previous year ₹ 1.50/-)] (518.82) (444.70) Proposed dividend [dividend per share ₹ 2.35/- (Previous year ₹ 1.50/-)] (518.82) (444.70) Proposed dividend [dividend per share ₹ 2.35/- (Previous year ₹ 1.50/-)] (518.82) (518.88) Tax on dividend * (2.19) — (115.00) Depreciation adjustment consequent to revision in useful lives (net of deferred tax ₹ 10.51 Crore) [Refer note no. 32] (20.42) — (115.00) Balance as at the end of the year 1,025.45 987.05			
Add: Effect of foreign exchange rate variations on hedging instrument outstanding at the end of the year (net of deferred tax of ₹ Nil (Previous year ₹ 36.96 Crore)) Less: Amount transferred to Statement of Profit and Loss [net of deferred tax of ₹ 36.96 Crore (Previous year ₹ Nil)] Balance as at the end of the year Capital redemption reserve Balance as at the beginning of the year Add: Pursuant to the Scheme of Amalgamation (Refer note no. 35) Balance as at the end of the year Amalgamation reserve Balance as at the beginning and as at the end of the year Amalgamation reserve Balance as at the beginning of the year Amalgamation freserve Balance as at the beginning of the year Amalgamation of profit and loss Balance as at the beginning of the year Less: Pursuant to the Scheme of Amalgamation (Refer note no. 33 for current year and note no. 35 for previous year) Add: Profit for the year Add: Profit for the year Inspect of the year Transferred from Debenture redemption reserve Less: Transferred from Debenture redemption reserve ₹ 1.50/-)] Proposed dividend [dividend per share ₹ 1.75/- (Previous year ₹ 1.50/-)] Tax on dividend f foreign for the year Tax on dividend I foreign foreign for the year in the proposed dividend foreign in useful lives (net of deferred tax ₹ 1.0.51 Crore) [Refer note no. 32] Balance as at the end of the year Tax on interim and proposed dividend are net of dividend from a subsidiary u/s 1150 of Income Tax Act, 1961.		63.33	_
outstanding at the end of the year (net of deferred tax of ₹ Nil (Previous year ₹ 36.96 Crore) Less: Amount transferred to Statement of Profit and Loss [net of deferred tax of ₹ 36.96 Crore) (Previous year ₹ Nil)] Balance as at the end of the year Capital redemption reserve Balance as at the beginning of the year Add: Pursuant to the Scheme of Amalgamation (Refer note no. 35) Balance as at the end of the year Add: Pursuant to the Scheme of Amalgamation (Refer note no. 35) Balance as at the beginning and as at the end of the year Amalgamation reserve Balance as at the beginning and as at the end of the year Surplus in statement of profit and loss Balance as at the beginning of the year Less: Pursuant to the Scheme of Amalgamation (Refer note no. 33 for current year and note no. 35 for previous year) Add: Profit for the year Add: Profit for the year Less: Transferred from Debenture redemption reserve Less: Transferred to Debenture redemption reserve Transferred to Debenture redemption reserve Add: Profit for the year ₹ 1.50-/)] Proposed dividend [dividend per share ₹ 1.75/- (Previous year) ₹ 1.50-/)] Proposed dividend [dividend per share ₹ 1.75/- (Previous year) ₹ 1.50-/)] Proposed dividend [dividend per share ₹ 1.75/- (Previous year) ₹ 1.50-/)] Proposed dividend [dividend per share ₹ 1.75/- (Previous year) ₹ 1.50-/)] Depreciation adjustment consequent to revision in useful lives (net of deferred tax ₹ 1.0.51 Crore) [Refer note no. 32] * (20.42) Balance as at the end of the year * Tax on interim and proposed dividend are net of dividend from a subsidiary u/s 1150 of Income Tax Act, 1961.		_	28.84
CPrevious year ₹ 36.96 Crore Carre Carr			
Less: Amount transferred to Statement of Profit and Loss [net of deferred tax of ₹ 36.96 Crore (Previous year ₹ Nil)] (63.33) (37.30) Balance as at the end of the year (22.22) 63.33 Capital redemption reserve Balance as at the beginning of the year 1.52 — Add: Pursuant to the Scheme of Amalgamation (Refer note no. 35) — 1.52 Balance as at the end of the year 1.52 1.52 Amalgamation reserve Balance as at the beginning and as at the end of the year 2.14 2.14 Surplus in statement of profit and loss Balance as at the beginning of the year 987.05 2,067.70 Less: Pursuant to the Scheme of Amalgamation (Refer note no. 33 for current year and note no. 35 for previous year) (340.18) (774.79) Add: Profit for the year 1,927.20 1,076.09 Transferred from Debenture redemption reserve — 15.00 Less: Transferred from Debenture redemption reserve (310.41) (318.37) Interim dividend [dividend per share ₹ 1.75/- (Previous year ₹ 1.50/-)] (696.78) (518.82) Tax on dividend* (2.19) — Transfer to General Reserve — (115.00) Depreciation adjustment consequent to revision in useful lives (net of deferred tax ₹ 10.51 Crore) [Refer note no. 32] (20.42) — Balance as at the end of the year 1,025.45 987.05 * Tax on interim and proposed dividend are net of dividend from a subsidiary u/s 1150 of Income Tax Act, 1961.			
Capital redemption reserve Balance as at the end of the year Capital redemption reserve Capita		(22.22)	71.79
(Previous year ₹Nil)] (63.33) (37.30) Balance as at the end of the year (22.22) 63.33 Capital redemption reserve Balance as at the beginning of the year 1.52 — Add: Pursuant to the Scheme of Amalgamation (Refer note no. 35) — 1.52 Balance as at the end of the year 1.52 1.52 Amalgamation reserve Balance as at the beginning and as at the end of the year 2.14 2.14 Surplus in statement of profit and loss Balance as at the beginning of the year 987.05 2,067.70 Less: Pursuant to the Scheme of Amalgamation (Refer note no. 33 for current year and note no. 35 for previous year) (340.18) (774.79) Add: Profit for the year 1,927.20 1,076.09 1,076.09 Transferred from Debenture redemption reserve — 15.00 Less: Transferred to Debenture redemption reserve (310.41) (318.37) Interim dividend [dividend per share ₹1.75/- (Previous year ₹1.50/-)] (518.82) (444.70) Proposed dividend [dividend per share ₹2.35/- (Previous year ₹1.75/-)] (696.78) (518.88) Tax on dividend* (2.19) —			
Balance as at the end of the year (22.22) 63.33 Capital redemption reserve 8alance as at the beginning of the year 1.52 — Add: Pursuant to the Scheme of Amalgamation (Refer note no. 35) — 1.52 Balance as at the end of the year 1.52 1.52 Amalgamation reserve — 2.14 2.14 Balance as at the beginning and as at the end of the year 987.05 2,067.70 Less: Pursuant to the Scheme of Amalgamation (Refer note no. 33 for current year and note no. 35 for previous year) (340.18) (774.79) Add: Profit for the year 1,927.20 1,076.09 Transferred from Debenture redemption reserve — 15.00 Less: Transferred to Debenture redemption reserve (310.41) (318.37) Interim dividend [dividend per share ₹ 1.75/- (Previous year ₹ 1.75/-)] (518.82) (444.70) Proposed dividend [dividend per share ₹ 2.35/- (Previous year ₹ 1.75/-)] (696.78) (518.88) Tax on dividend* (2.19) — Transfer to General Reserve — (115.00) Depreciation adjustment consequent to revision in useful lives (net of deferred tax ₹ 10.51 Crore) [Refer note no. 32] (20.42) — * Tax		((2.22)	(27.20)
Capital redemption reserveBalance as at the beginning of the year1.52—Add: Pursuant to the Scheme of Amalgamation (Refer note no. 35)—1.52Balance as at the end of the year1.521.52Amalgamation reserveBalance as at the beginning and as at the end of the year2.142.14Surplus in statement of profit and lossBalance as at the beginning of the year987.052,067.70Less: Pursuant to the Scheme of Amalgamation (Refer note no. 33 for current year and note no. 35 for previous year)(340.18)(774.79)Add: Profit for the year1,927.201,076.09Transferred from Debenture redemption reserve—15.00Less: Transferred to Debenture redemption reserve(310.41)(318.37)Interim dividend [dividend per share ₹1.75/- (Previous year ₹1.50/-)](518.82)(444.70)Proposed dividend [dividend per share ₹2.35/- (Previous year ₹1.75/-)](696.78)(518.88)Tax on dividend*(2.19)—Transfer to General Reserve—(115.00)Depreciation adjustment consequent to revision in useful lives (net of deferred tax ₹10.51 Crore) [Refer note no. 32](20.42)—Balance as at the end of the year1,025.45987.05* Tax on interim and proposed dividend are net of dividend from a subsidiary u/s 1150 of Income Tax Act, 1961.	· · · · · · · · · · · · · · · · · · ·		
Balance as at the beginning of the year Add: Pursuant to the Scheme of Amalgamation (Refer note no. 35) Balance as at the end of the year 1.52 Amalgamation reserve Balance as at the beginning and as at the end of the year 2.14 Surplus in statement of profit and loss Balance as at the beginning of the year Less: Pursuant to the Scheme of Amalgamation (Refer note no. 33 for current year and note no. 35 for previous year) Add: Profit for the year Transferred from Debenture redemption reserve Transferred to Debenture redemption reserve [310.41] Less: Transferred to Debenture redemption reserve [310.41] [318.37] Interim dividend [dividend per share ₹ 1.75/- (Previous year ₹ 1.50/-)] Proposed dividend [dividend per share ₹ 2.35/- (Previous year ₹ 1.75/-)] Transfer to General Reserve Depreciation adjustment consequent to revision in useful lives (net of deferred tax ₹ 10.51 Crore) [Refer note no. 32] Balance as at the end of the year Tax on interim and proposed dividend are net of dividend from a subsidiary u/s 115O of Income Tax Act, 1961.	·	(22,22)	63.33
Add: Pursuant to the Scheme of Amalgamation (Refer note no. 35) — 1.52 Balance as at the end of the year 1.52 Amalgamation reserve Balance as at the beginning and as at the end of the year 2.14 Surplus in statement of profit and loss Balance as at the beginning of the year 987.05 2,067.70 Less: Pursuant to the Scheme of Amalgamation (Refer note no. 33 for current year and note no. 35 for previous year) (340.18) (774.79) Add: Profit for the year 1,927.20 1,076.09 Transferred from Debenture redemption reserve — 15.00 Less: Transferred to Debenture redemption reserve (310.41) (318.37) Interim dividend [dividend per share ₹ 1.75/- (Previous year ₹ 1.75/-)] (518.82) (444.70) Proposed dividend [dividend per share ₹ 2.35/- (Previous year ₹ 1.75/-)] (696.78) (518.88) Tax on dividend* (2.19) — 17 ansfer to General Reserve — (115.00) Depreciation adjustment consequent to revision in useful lives (net of deferred tax ₹ 10.51 Crore) [Refer note no. 32] (20.42) — Balance as at the end of the year 1,025.45 987.05 * Tax on interim and proposed dividend are net of dividend from a subsidiary u/s 1150 of Income Tax Act, 1961.		4 50	
Balance as at the end of the year1.521.52Amalgamation reserve2.142.14Balance as at the beginning and as at the end of the year2.142.14Surplus in statement of profit and loss88Balance as at the beginning of the year987.052,067.70Less: Pursuant to the Scheme of Amalgamation (Refer note no. 33 for current year and note no. 35 for previous year)(340.18)(774.79)Add: Profit for the year1,927.201,076.09Transferred from Debenture redemption reserve-15.00Less: Transferred to Debenture redemption reserve(310.41)(318.37)Interim dividend [dividend per share ₹1.75/- (Previous year ₹1.50/-)](518.82)(444.70)Proposed dividend [dividend per share ₹2.35/- (Previous year ₹1.75/-)](696.78)(518.88)Tax on dividend*(2.19)-Transfer to General Reserve-(115.00)Depreciation adjustment consequent to revision in useful lives (net of deferred tax ₹10.51 Crore) [Refer note no. 32](20.42)-Balance as at the end of the year1,025.45987.05* Tax on interim and proposed dividend are net of dividend from a subsidiary u/s 1150 of Income Tax Act, 1961.		1.52	_
Amalgamation reserveBalance as at the beginning and as at the end of the year2.142.14Surplus in statement of profit and loss987.052,067.70Balance as at the beginning of the year987.052,067.70Less: Pursuant to the Scheme of Amalgamation (Refer note no. 33 for current year and note no. 35 for previous year)(340.18)(774.79)Add: Profit for the year1,927.201,076.09Transferred from Debenture redemption reserve—15.00Less: Transferred to Debenture redemption reserve(310.41)(318.37)Interim dividend [dividend per share ₹ 1.75/- (Previous year ₹ 1.50/-)](518.82)(444.70)Proposed dividend [dividend per share ₹ 2.35/- (Previous year ₹ 1.75/-)](696.78)(518.88)Tax on dividend*(2.19)—Transfer to General Reserve—(115.00)Depreciation adjustment consequent to revision in useful lives (net of deferred tax ₹ 10.51 Crore) [Refer note no. 32](20.42)—Balance as at the end of the year1,025.45987.05* Tax on interim and proposed dividend are net of dividend from a subsidiary u/s 115O of Income Tax Act, 1961.	- · · · · · · · · · · · · · · · · · · ·		
Balance as at the beginning and as at the end of the year Surplus in statement of profit and loss Balance as at the beginning of the year Less: Pursuant to the Scheme of Amalgamation (Refer note no. 33 for current year and note no. 35 for previous year) Add: Profit for the year Transferred from Debenture redemption reserve Transferred to Debenture redemption reserve Less: Transferred to Debenture redemption reserve Tinterim dividend [dividend per share ₹ 1.75/- (Previous year ₹ 1.50/-)] Proposed dividend [dividend per share ₹ 2.35/- (Previous year ₹ 1.75/-)] Tax on dividend* Tax on dividend* Cally Depreciation adjustment consequent to revision in useful lives (net of deferred tax ₹ 10.51 Crore) [Refer note no. 32] Balance as at the end of the year Tax on interim and proposed dividend are net of dividend from a subsidiary u/s 1150 of Income Tax Act, 1961.	·	1.52	1.52
Surplus in statement of profit and loss Balance as at the beginning of the year Less: Pursuant to the Scheme of Amalgamation (Refer note no. 33 for current year and note no. 35 for previous year) Add: Profit for the year Transferred from Debenture redemption reserve Transferred to Debenture redemption reserve Less: Transferred to Debenture redemption reserve [310.41] Interim dividend [dividend per share ₹ 1.75/- (Previous year ₹ 1.50/-)] Proposed dividend [dividend per share ₹ 2.35/- (Previous year ₹ 1.75/-)] Tax on dividend* Tax on dividend* (2.19) Transfer to General Reserve Depreciation adjustment consequent to revision in useful lives (net of deferred tax ₹ 10.51 Crore) [Refer note no. 32] Balance as at the end of the year * Tax on interim and proposed dividend are net of dividend from a subsidiary u/s 1150 of Income Tax Act, 1961.			
Balance as at the beginning of the year Less: Pursuant to the Scheme of Amalgamation (Refer note no. 33 for current year and note no. 35 for previous year) Add: Profit for the year Transferred from Debenture redemption reserve Transferred to Debenture redemption reserve Less: Transferred to Debenture redemption reserve Interim dividend [dividend per share ₹ 1.75/- (Previous year ₹ 1.50/-)] Proposed dividend [dividend per share ₹ 2.35/- (Previous year ₹ 1.75/-)] Tax on dividend* Tax on dividend* Depreciation adjustment consequent to revision in useful lives (net of deferred tax ₹ 10.51 Crore) [Refer note no. 32] Balance as at the end of the year * Tax on interim and proposed dividend are net of dividend from a subsidiary u/s 115O of Income Tax Act, 1961.	Balance as at the beginning and as at the end of the year	2.14	2.14
Less: Pursuant to the Scheme of Amalgamation (Refer note no. 33 for current year and note no. 35 for previous year) Add: Profit for the year 1,927.20 1,076.09 Transferred from Debenture redemption reserve — 15.00 Less: Transferred to Debenture redemption reserve (310.41) (318.37) Interim dividend [dividend per share ₹ 1.75/- (Previous year ₹ 1.50/-)] (518.82) (444.70) Proposed dividend [dividend per share ₹ 2.35/- (Previous year ₹ 1.75/-)] (696.78) (518.88) Tax on dividend* (2.19) — Transfer to General Reserve — (115.00) Depreciation adjustment consequent to revision in useful lives (net of deferred tax ₹ 10.51 Crore) [Refer note no. 32] (20.42) — Balance as at the end of the year * Tax on interim and proposed dividend are net of dividend from a subsidiary u/s 115O of Income Tax Act, 1961.	Surplus in statement of profit and loss		
current year and note no. 35 for previous year) Add: Profit for the year Transferred from Debenture redemption reserve Transferred to Debenture redemption reserve Interim dividend [dividend per share ₹ 1.75/- (Previous year ₹ 1.50/-)] Proposed dividend [dividend per share ₹ 2.35/- (Previous year ₹ 1.75/-)] Tax on dividend* Tax on dividend* Depreciation adjustment consequent to revision in useful lives (net of deferred tax ₹ 10.51 Crore) [Refer note no. 32] Balance as at the end of the year * Tax on interim and proposed dividend are net of dividend from a subsidiary u/s 115O of Income Tax Act, 1961.		987.05	2,067.70
Add:Profit for the year1,927.201,076.09Transferred from Debenture redemption reserve—15.00Less:Transferred to Debenture redemption reserve(310.41)(318.37)Interim dividend [dividend per share ₹ 1.75/- (Previous year ₹ 1.50/-)](518.82)(444.70)Proposed dividend [dividend per share ₹ 2.35/- (Previous year ₹ 1.75/-)](696.78)(518.88)Tax on dividend*(2.19)—Transfer to General Reserve—(115.00)Depreciation adjustment consequent to revision in useful lives (net of deferred tax ₹ 10.51 Crore) [Refer note no. 32](20.42)—Balance as at the end of the year1,025.45987.05* Tax on interim and proposed dividend are net of dividend from a subsidiary u/s 115O of Income Tax Act, 1961.—			
Transferred from Debenture redemption reserve — 15.00 Less: Transferred to Debenture redemption reserve (310.41) (318.37) Interim dividend [dividend per share ₹ 1.75/- (Previous year ₹ 1.50/-)] (518.82) (444.70) Proposed dividend [dividend per share ₹ 2.35/- (Previous year ₹ 1.75/-)] (696.78) (518.88) Tax on dividend* (2.19) — Transfer to General Reserve — (115.00) Depreciation adjustment consequent to revision in useful lives (net of deferred tax ₹ 10.51 Crore) [Refer note no. 32] (20.42) — Balance as at the end of the year 1,025.45 987.05 * Tax on interim and proposed dividend are net of dividend from a subsidiary u/s 115O of Income Tax Act, 1961.			
Less: Transferred to Debenture redemption reserve Interim dividend [dividend per share ₹ 1.75/- (Previous year ₹ 1.50/-)] Proposed dividend [dividend per share ₹ 2.35/- (Previous year ₹ 1.75/-)] Tax on dividend* Teas on dividend* Depreciation adjustment consequent to revision in useful lives (net of deferred tax ₹ 10.51 Crore) [Refer note no. 32] Balance as at the end of the year * Tax on interim and proposed dividend are net of dividend from a subsidiary u/s 115O of Income Tax Act, 1961.		1,927.20	
Interim dividend [dividend per share ₹ 1.75/- (Previous year ₹ 1.50/-)] (518.82) (444.70) Proposed dividend [dividend per share ₹ 2.35/- (Previous year ₹ 1.75/-)] (696.78) (518.88) Tax on dividend* (2.19) — Transfer to General Reserve — (115.00) Depreciation adjustment consequent to revision in useful lives (net of deferred tax ₹ 10.51 Crore) [Refer note no. 32] (20.42) — Balance as at the end of the year 1,025.45 987.05 * Tax on interim and proposed dividend are net of dividend from a subsidiary u/s 115O of Income Tax Act, 1961.		<u> —</u>	
₹ 1.50/-)](518.82)(444.70)Proposed dividend [dividend per share ₹ 2.35/- (Previous year ₹ 1.75/-)](696.78)(518.88)Tax on dividend*(2.19)—Transfer to General Reserve—(115.00)Depreciation adjustment consequent to revision in useful lives (net of deferred tax ₹ 10.51 Crore) [Refer note no. 32](20.42)—Balance as at the end of the year1,025.45987.05* Tax on interim and proposed dividend are net of dividend from a subsidiary u/s 115O of Income Tax Act, 1961.		(310.41)	(318.37)
Proposed dividend [dividend per share ₹2.35/- (Previous year ₹1.75/-)] (696.78) (518.88) Tax on dividend* (2.19) — Transfer to General Reserve — (115.00) Depreciation adjustment consequent to revision in useful lives (net of deferred tax ₹10.51 Crore) [Refer note no. 32] (20.42) — Balance as at the end of the year * Tax on interim and proposed dividend are net of dividend from a subsidiary u/s 115O of Income Tax Act, 1961.		(710.00)	(444.50)
Tax on dividend* Transfer to General Reserve Depreciation adjustment consequent to revision in useful lives (net of deferred tax ₹ 10.51 Crore) [Refer note no. 32] Balance as at the end of the year * Tax on interim and proposed dividend are net of dividend from a subsidiary u/s 115O of Income Tax Act, 1961. (696.78) (696.78) (21.9) — (115.00) (20.42) — 987.05		(518.82)	(444.70)
Tax on dividend* Transfer to General Reserve Depreciation adjustment consequent to revision in useful lives (net of deferred tax ₹ 10.51 Crore) [Refer note no. 32] Balance as at the end of the year * Tax on interim and proposed dividend are net of dividend from a subsidiary u/s 115O of Income Tax Act, 1961. (2.19) — (115.00) (20.42) — 987.05		((0(.70)	(510.00)
Transfer to General Reserve — (115.00) Depreciation adjustment consequent to revision in useful lives (net of deferred tax ₹ 10.51 Crore) [Refer note no. 32] (20.42) — Balance as at the end of the year 1,025.45 987.05 * Tax on interim and proposed dividend are net of dividend from a subsidiary u/s 115O of Income Tax Act, 1961.			(518.88)
Depreciation adjustment consequent to revision in useful lives (net of deferred tax ₹ 10.51 Crore) [Refer note no. 32] Balance as at the end of the year * Tax on interim and proposed dividend are net of dividend from a subsidiary u/s 115O of Income Tax Act, 1961. * Tax on interimand proposed dividend are net of dividend from a subsidiary u/s 115O of Income Tax Act, 1961.		(2.19)	(115.00)
(net of deferred tax ₹ 10.51 Crore) [Refer note no. 32](20.42)—Balance as at the end of the year1,025.45987.05* Tax on interim and proposed dividend are net of dividend from a subsidiary u/s 115O of Income Tax Act, 1961.—		_	(113.00)
* Tax on interim and proposed dividend are net of dividend from a subsidiary u/s 115O of Income Tax Act, 1961.		(20.42)	
* Tax on interim and proposed dividend are net of dividend from a subsidiary u/s 115O of Income Tax Act, 1961.	, , , , , , , , , , , , , , , , , , , ,		007.05
subsidiary u/s 115O of Încome Tax Act, 1961.		1,025.45	987.05
·			
10tai <u>33,382.32</u>	•	22.5(1.25	22 202 22
	างเลา	33,/61.37	33,382.32



VEDANTA LIMITEDRR Donnelley ProFilehkrdoc1 11.6.19HKR aquim0ma24-Jun-2015 08:58 EST942837 EX99_1 15510FORM 6-KSNGrupee10 rupee8HTM ESS0

Page 1 of 2

We are VedantaCompany OverviewManagement OverviewStatutory ReportsFinancial StatementsStatementsStandalone

Notes

forming part of the financial statements as at and for the year ended March 31, 2015

5 Long-term borrowings

Particulars Secured	As at <u>March 31, 2015</u>	(₹ in Crore) As at March 31, 2014
Redeemable Non Convertible Debentures ^a	7,200.00	5,833.33
Term loans from banks b	12,559.75	11,289.56
Foreign currency loans from banks ^c	1,877.72	3,272.76
Unsecured		
Deferred sales tax liability ^d	133.16	138.57
Total	21,770.63	20,534.22

Terms and conditions of Long-term borrowings

Secured

- a) Redeemable Non Convertible Debentures (NCD's) includes:
 - (i) 9.10% NCDs issued by the Company of ₹ 2,500.00 Crore. These NCDs are secured by way of mortgage on the immovable property of the Company situated at Tuticorin in the State of Tamilnadu and also by way of first ranking pari passu charge over the tangible and intangible movable fixed assets, both present and future of Jharsuguda 2,400 MW power plant with a security cover of 1.25 times on the face value of outstanding NCDs at all times during the tenure of the NCDs. These NCDs are redeemable on April 5, 2023. The debenture holders of these NCDs and the Company have put and call option at the end of the 5 years from the respective date of the allotment of the NCDs.
 - (ii) NCDs issued by the Company for an aggregate amount of ₹2,000.00 Crore. Out of these, ₹ 1,000.00 Crore NCDs are issued at a coupon rate of 9.40% per annum, while another ₹ 1,000.00 Crore NCDs have been issued at a coupon rate of 9.24% per annum. These NCDs are secured by way of mortgage on the immovable property of the Company situated at Sanaswadi in the State of Maharashtra and also by way of hypothecation on the movable fixed assets of Jharsuguda 2,400 MW power plant with a security cover of 1.25 times on the face value of outstanding NCDs at all times during the currency of NCDs. These NCDs are redeemable in tranches of ₹ 500.00 Crore each on December 20, 2022, December 6, 2022, November 27, 2022 and October 25, 2022. In respect of all the four tranches of NCDs, the debenture holders and the Company have put and call option respectively at the end of the 5 years

- Company situated at Tuticorin in the State of Tamilnadu and also by way of first pari passu charge over the movable fixed assets of Lanjigarh refinery expansion project including 210 MW power plant project, with a security cover of 1.25 times on the face value of outstanding NCDs at all times during the tenure of the NCD. These NCDs are redeemable on July 4, 2023 for ₹750.00 Crore and on July 5, 2023 for ₹450.00 Crore. The debenture holders of these NCDs and the Company have put and call option at the end of the 5 years from the respective date of the allotment of the NCDs.
- 9.36% NCDs of ₹ 1,500.00 Crore issued by Iron (v) ore division in two tranches of ₹ 975.00 Crore and ₹ 525.00 Crore during the current year. These NCDs are redeemable in two instalments of ₹ 975.00 Crore and ₹ 525.00 Crore payable on October 30, 2017 and December 30, 2017 respectively. These NCDs are secured by way of mortgage on the immovable property of the Company situated at Tuticorin in the State of Tamilnadu and also by way of first ranking pari passu charge over "movable fixed assets" in relation to the Company's Iron Ore business (Pig Iron & Met Coke assets) and power plant assets located in Goa and the Copper plant assets located at Tuticorin with a security cover of 1.25 times on the face value of outstanding NCDs at all times during the tenure of the NCDs.
- b) Term loans from banks includes:
 - (i) Loan from State Bank of India taken by Aluminium division amounting to ₹ 4,332.50 Crore [including current maturity of long term borrowings ₹ 187.50 Crore (Refer note no. 10)] at an interest rate of 10.60% per annum. The loan is secured by (i) first pari passu charge by way of hypothecation of all present and future movable



SNG

Page 2 of 2

HTM ESS

from the respective date of the allotment of the NCDs.

FORM 6-K

- (iii) 11.50% Non Convertible Debentures (NCDs) issued by Aluminium division of ₹ 133.33 Crore [including current maturity of long-term borrowings (Refer note no. 10)] are secured by first pari passu charge in favour of Debenture Trustees on the immovable properties situated at Mauje Ishwarpura, Taluka Kadi, District Mehsana, Gujarat and in the District of Kalahandi, Orissa. These NCDs are further secured by first pari passu charge over the fixed assets of 1MTPA Lanjigarh Alumina Refinery. These NCDs are redeemable on October 22, 2015.
- (iv) NCDs issued by the Company of ₹ 1,200.00 Crore in two tranches of ₹ 750.00 Crore and ₹ 450.00 Crore, with an interest rate of 9.17% per annum. These NCDs are secured by way of mortgage on the immovable property of the

- fixed asset of Aluminium division, and (ii) first pari passu charge by way of mortgage on all present and future immovable fixed asset (including leasehold land, if any) acquired or to be acquired for the Aluminium division. The loan is repayable as ₹ 187.50 Crore within one year, ₹ 250.00 Crore within second year, ₹ 2,000.00 Crore within third to fifth year and ₹ 1,895.00 Crore after fifth year.
- (ii) Loan of ₹250.00 Crore taken by Aluminium division from Axis Bank at an interest rate of 10.40% per annum. The loan is secured by (i) first pari passu charge by way of hypothecation of all present and future movable fixed asset of Aluminium division, and (ii) first pari passu charge by way of mortgage on all present and future immovable fixed asset (including leasehold land, if any) acquired or to be acquired for the Aluminium division. The loan is repayable as ₹75.00 Crore in February 2017, ₹87.50 Crore in February 2018 and ₹87.50 Crore in February 2019.



24-Jun-2015 03:07 EST **VEDANTA LIMITED** RR Donnelley ProFile HKR valdi0ma

SNG

Vedanta Limited (formerly known as Sesa Sterlite Ltd. / Sesa Goa Ltd.)

Annual Report 2014-15

Notes

FORM 6-K

forming part of the financial statements as at and for the year ended March 31, 2015

- Loan of ₹250.00 Crore taken by Aluminium division from Vijaya Bank at an interest rate of 10.50% per annum. The loan is secured by (i) first pari passu charge by way of hypothecation of all present and future movable fixed asset of Aluminium division, and (ii) first pari passu charge by way of mortgage on all present and future immovable fixed asset (including leasehold land, if any) acquired or to be acquired for the Aluminium division. The loan is repayable as ₹ 75.00 Crore in February 2017, ₹ 87.50 Crore in February 2018 and ₹87.50 Crore in February 2019.
- Loan of ₹ 500.00 Crore taken by Aluminium division from Corporation Bank at an interest rate of 10.50% per annum. The loan is secured by (i) first pari passu charge by way of hypothecation of all present and future movable fixed asset of Aluminium division, and (ii) first pari passu charge by way of mortgage on all present and future immovable fixed asset (including leasehold land, if any) acquired or to be acquired for the Aluminium division. The loan is repayable as ₹ 150.00 Crore in February 2017, ₹ 175.00 Crore in February 2018 and ₹ 175.00 Crore in February 2019.
- Loan of ₹ 500.00 Crore taken by Aluminium division from Bank of India at an interest rate of 10.50% per annum. The loan is secured by (i) first pari passu charge by way of hypothecation of all present and future movable fixed asset of Aluminium division, and (ii) first pari passu charge by way of mortgage on all present and future immovable fixed asset (including leasehold land, if any) acquired or to be acquired for the Aluminium division. The loan is repayable as ₹ 150.00 Crore in February 2017, ₹ 175.00 Crore in February 2018 and ₹ 175.00 Crore in February 2019.
- (vi) Loan of ₹ 500.00 Crore taken by Aluminium division from Syndicate Bank at an interest rate of 10.50% per annum. The loan is secured by (i) first pari passu charge by way of hypothecation of all present and future movable fixed asset of Aluminium division, and (ii) first pari passu charge by way of mortgage on all present and future immovable fixed asset (including leasehold land, if any) acquired or to be acquired for the Aluminium division. The loan is repayable as ₹ 150.00 Crore in February 2017, ₹ 175.00 Crore in February 2018 and ₹ 175.00 Crore in February
- (vii) Loan from Union Bank of India taken by

- secured by (i) first pari passu charge by way of hypothecation of all present and future movable fixed asset of Aluminium division, and (ii) first pari passu charge by way of mortgage on all present and future immovable fixed asset (including leasehold land, if any) acquired or to be acquired for the Aluminium division. The loan is repayable as ₹200.00 Crore within one year, ₹ 280.00 Crore within second year, ₹ 1,320.00 Crore within third to fifth year and ₹ 105.00 Crore after fifth year.
- Loan from Syndicate Bank taken by Aluminium division amounting to ₹ 1.014.75 Crore [including current maturity of long-term borrowings ₹ 102.50 Crore (Refer note no. 10)] at an interest rate of 10.50% per annum. The loan is secured by (i) first pari passu charge by way of hypothecation of all present and future movable fixed asset of Aluminium division, and (ii) first pari passu charge by way of mortgage on all present and future immovable fixed asset (including leasehold land, if any) acquired or to be acquired for the Aluminium division. The loan is repayable as ₹ 102.50 Crore within one year, ₹ 143.50 Crore within second year, ₹ 676.50 Crore within third to fifth year and ₹ 92.25 Crore after fifth year.
- Loan from Bank of Baroda taken by Aluminium (x) division amounting to ₹ 1,980.00 Crore [including current maturity of long-term borrowings ₹ 200.00 Crore (Refer note no. 10)] at an interest rate of 10.50%. The loan is secured by (i) first pari passu charge by way of hypothecation of all present and future movable fixed asset of Aluminium division, and (ii) first pari passu charge by way of mortgage on all present and future immovable fixed asset (including leasehold land, if any) acquired or to be acquired for the Aluminium division. The loan is repayable as ₹ 200.00 Crore within one year, ₹ 280.00 Crore within second year, ₹ 1,320.00 Crore within third to fifth year and ₹ 180.00 Crore after fifth year.
- Loan from State Bank of Bikaner and Jaipur taken by Aluminium division amounting to ₹495.00 Crore [including current maturity of long-term borrowings ₹ 50.00 Crore (Refer note no. 10)] at an interest rate of 10.50% per annum. The loan is secured by (i) first pari passu charge by way of hypothecation of all present and future movable fixed asset of Aluminium division, and (ii) first pari passu charge by way of mortgage on all present and future immovable fixed asset (including leasehold land, if any) acquired or to be acquired for the Aluminium division. The loan is repayable as ₹ 50.00 Crore within one year,



24-Jun-2015 03:07 EST **VEDANTA LIMITED** RR Donnelley ProFile HKR valdj0ma hkrdoc1 11.6.19

SNG

00

Aluminium division amounting to ₹ 985.00 Crore [including current maturity of long-term borrowings ₹ 100.00 Crore (Refer note no. 10)] at an interest rate of 10.40% per annum. The loan is secured by (i) first pari passu charge by way of hypothecation of all present and future movable fixed asset of Aluminium division, and (ii) first pari passu charge by way of mortgage on all present and future immovable fixed asset (including leasehold land, if any) acquired or to be acquired for the Aluminium division. The loan is repayable as ₹ 100.00 Crore within one year, ₹ 140.00 Crore within second year, ₹ 660.00 Crore within third to fifth year and ₹85.00 Crore after fifth year.

FORM 6-K

(viii) Loan from Bank of India taken by Aluminium division amounting to ₹ 1,905.00 Crore [including current maturity of long-term borrowings ₹ 200.00 Crore (Refer note no. 10)] at an interest rate of 10.50% per annum. The loan is

- ₹ 70.00 Crore within second year, ₹ 330.00 Crore within third to fifth year and ₹45.00 Crore after fifth year.
- (xii) Loan of ₹937.50 Crore [including ₹250.00 Crore of current maturity of long-term borrowings (Refer note no. 10)] taken during the year by Jharsuguda 2,400 MW power plant from Canara Bank at an interest rate of 10.50 % per annum. The loan is secured by way of second pari passu charge on specific fixed assets of Jharsuguda 2,400 MW power plant except agricultural land. The loan is repayable in fifteen equal quarterly instalments of ₹62.50 Crore each.



VEDANTA LIMITEDRR Donnelley ProFilehkrdoc1 11.6.19HKR aquim0ma24-Jun-2015 08:58 EST942837 EX99_1 1578FORM 6-KSNGrupee10 rupee8HTM ESS0

Page 1 of 2

We are VedantaCompany OverviewManagement OverviewStatutory ReportsFinancial StatementsStatementsStandalone

Notes

forming part of the financial statements as at and for the year ended March 31, 2015

Foreign currency loans from banks includes:

External Commercial Borrowings ("ECB") of Aluminium division aggregating ₹ 3,408.41 Crore (US\$ 544.55 million) [including current maturity of long-term borrowings ₹ 1,530.69 Crore (Refer note no 10)] in two tranches at an interest rate of LIBOR plus 170 basis points for ₹ 3,129.54 Crore (US\$ 500.00 million) and LIBOR plus 129 basis points for ₹278.87 Crore (US\$ 44.55 million). The ECB on US\$ 500 million is payable in three annual instalments on April 21, 2015 and April 21, 2016 for US\$ 200 million each and on April 21, 2017 for US\$ 100 million. The loan of US\$ 44.55 million is due on July 24, 2015. The ECB is secured by all present and future movable asset of Aluminium division including its movable plant and machinery, equipment, machinery, spare tools and accessories and other movable whether installed or not and all replacements thereof and additions thereof whether by way of substitution, addition,

replacement, conversion or otherwise howsoever together with all benefits, rights and incidental attached thereto which are now owned or to be owned in the future by the borrower.

Unsecured

- d) Unsecured deferred sales tax liability of ₹ 138.58 Crore [including current maturity of long-term borrowings of ₹ 5.42 Crore (Refer note no 10)] outstanding as at March 31, 2015 is currently repayable in monthly instalments till March 2027.
- e) The Company has not defaulted in the repayment of loans and interest as at Balance Sheet date.

6 Deferred tax liabilities (net)

Particulars	As at <u>March 31, 2015</u>	(T in Crore) As at March 31, 2014
Deferred Tax Liability:		
On difference between book depreciation and tax depreciation	2,422.25	2,932.19
On hedging reserve		36.96
Total	2,422.25	2,969.15
Deferred Tax Asset:		
Compensated absence	19.55	16.48
Provision for doubtful advances	193.44	85.73
Unabsorbed business depreciation ^a	2,183.34	2,698.75
Carry forward business losses ^a	<u> </u>	95.69
Others	25.92	72.50
Total	2,422.25	2,969.15
Deferred Tax Liabilities (Net)		

a. The recognition of deferred tax assets on unabsorbed depreciation and business losses has been restricted to the extent of deferred tax liability on account of timing difference in respect of depreciation, the reversal of which is virtually certain.

7 Other long-term liabilities

<u>Particulars</u>	As at March 31, 2015	(t in Crore) As at March 31, 2014
Others		
Payables for purchase of fixed assets	200.74	217.16
Security deposits from vendors and others	1.85	1.94
Fair value derivative hedging payable		174.23
Total	202.59	393.33



VEDANTA LIMITEDRR Donnelley ProFilehkrdoc1 11.6.19HKR aquim0ma24-Jun-2015 08:58 EST942837 EX99_1 1578*FORM 6-KSNGrupee10 rupee10 rupee80HTM ESSOC

Page 2 of 2

8 Long-term provisions

		(₹ in Crore)
	As at	As at
Particulars	March 31, 2015	March 31, 2014
Provision for employee benefits		0.45
Provision for mine closure costs ^a	1.81	1.81
Total	1.81	2.26

a. In terms of the Mineral Concession Rules 1960 and Mineral Conservation and Development Rules (MCDR) 1988, the Company has provided a "financial assurance" in the form of a bank guarantee to the Regional Controller of Mines, towards its mine closure obligation. The Company has made a provision for expense to the extent of the bank guarantees provided.



VEDANTA LIMITEDRR Donnelley ProFilehkrdoc1 11.6.19HKR octum0ma24-Jun-2015 04:22 EST942837 EX99_1 1585FORM 6-KSNGrupee10 rupee8HTM ESS0

Page 1 of 1

Vedanta Limited (formerly known as Sesa Sterlite Ltd. / Sesa Goa Ltd.)

Annual Report 2014-15

Notes

forming part of the financial statements as at and for the year ended March 31, 2015

The present mine closure provision at March 31, 2015 is as under:

Nature of Obligation	As at March 31, 2015	(₹ in Crore) As at March 31, 2014
Provision For Mine Closure		, .
Opening carrying amount	1.81	1.81
Additional provision made during the year		
Closing carrying amount	1.81	1.81

9 Short-term borrowings

	A = =4	(r in Crore)
Particulars	As at March 31, 2015	As at March 31, 2014
Secured		
Buyers' credit from banks ^a	4,814.38	5,052.04
Loans repayable on demand from banks	_	3.01
Term loan from banks	_	1,000.00
Unsecured		
Buyers' credit from banks	4,006.97	2,052.96
Commercial paper b	3,510.00	3,280.00
Loans repayable on demand from banks	14.06	
Loans and advances from related parties	7.52	_
Packing credit from banks	720.84	491.48
Suppliers' credit	39.95	1,354.60
Total	13,113.72	13,234.09

Terms and conditions of Short-term borrowings

- a) Buyer's credit from banks (Secured) includes:
 - (i) ₹ 1,845.54 Crore of Aluminium division at an interest rate of LIBOR plus 22- 55 basis points secured by exclusive charge on the assets of Jharsuguda Aluminium imported under facility and first charge on current assets of Aluminium division on pari passu basis.
 - (ii) ₹2,800.00 Crore of Copper India at an interest rate of 0.68% per annum secured by way of first charge by hypothecation on the entire stock of raw materials, work-in-progress and all semi-finished, finished, manufactured articles together with all stores, components and spares, both present and future book debts, outstanding monies, receivables, claims and

- bills arising out of sale etc. and such charge in favour of the banks ranking pari passu inter se, without any preferences or priority to one over other(s) in any manner.
- (iii) ₹ 168.84 Crore at the Jharsuguda 2,400 MW power plant at an interest rate ranging from 0.52% to 0.86% per annum secured against first pari passu charge on entire current assets of Jharsuguda 2,400 MW power plant.
- b) Maximum amount outstanding at any time during the year was ₹ 6,485.00 Crore (Previous year ₹ 8,020.00 Crore).
- c) The Company has not defaulted in the repayment of loans and interest as at Balance Sheet date.



VEDANTA LIMITEDRR Donnelley ProFilehkrdoc1 11.6.19HKR aquim0ma24-Jun-2015 08:58 EST942837 EX99_1 1597FORM 6-KSNGrupee10 rupee8HTM ESS0

Page 1 of 1

We are VedantaCompany OverviewManagement OverviewStatutory ReportsFinancial StatementsStatementsStandalone

Notes

forming part of the financial statements as at and for the year ended March 31, 2015

10 Other current liabilities

<u>Particulars</u>	As at March 31, 2015	(T in Crore) As at March 31, 2014
Current maturities of long-term borrowings ^a	2,759.44	5,175.04
Interest accrued but not due on borrowings	485.91	512.44
Fair value derivative hedging payable	195.63	365.88
Advance from customers	135.69	194.97
Unpaid / unclaimed dividend b	17.99	15.73
Unclaimed matured deposits and interest accrued thereon	0.05	0.05
Payables for purchase of fixed assets	872.22	1,725.43
Statutory liabilities ^c	134.63	126.75
Compensation/claims related to Asarco disputed matter d	_	497.33
Due to related parties [Refer note no. 49]	207.21	3,130.08
Security deposits from vendors and others	11.80	25.51
Book overdraft with banks	15.00	1.87
Other liabilities ^e	693.62	604.19
Total	5,529.19	12,375.27

a. Current maturities of long-term borrowings consists of:

		(₹ in Crore)
	As at	As at
<u>Particulars</u>	March 31, 2015	March 31, 2014
Redeemable non convertible debentures	133.33	133.33
Deferred sales tax liability	5.42	4.05
Term loans from banks	1,090.00	523.75
Buyers' credit from banks		55.71
Foreign currency convertible bonds/notes	_	4,307.95
Foreign currency loans from banks	1,530.69	150.25
Total	2,759.44	5,175.04

- b. Does not include any amounts, due and outstanding, to be credited to Investor Education and Protection Fund except ₹ 0.38 Crore (Previous year ₹ 0.38 Crore) which is held in abeyance due to a pending legal case.
- c. Statutory liabilities include contribution to PF, ESIC, withholding taxes, excise duty, VAT, service tax etc.
- d. Amounts paid during the year pursuant to a settlement agreement dated October 17, 2014 between the Company and the parties.
- e. Other liabilities include reimbursement of expenses, provision for expenses, liabilities related to compensation / claim, etc.

11 Short-term provisions

		(₹ in Crore)
	As at	As at
Particulars	March 31, 2015	March 31, 2014
Provision for employee benefits	48.20	45.96
Provision for proposed dividend	696.78	518.88
Tax on proposed dividend [net of dividend from a		
subsidiary u/s 115 (O) of Income Tax Act, 1961]	2.19	_
Provision for tax (net of advance tax and tax deducted at		
source)	232.61	251.43
Total	979.78	816.27



VEDANTA LIMITED FORM 6-K 942837 EX99 RR Donnelley ProFile hkrdoc1 24-Jun-2015 02:21 EST HKR cacam0ma

| 4 | 00 | To Vedanta Limited (formerly known as Sesa Sterlite Ltd. / Sesa Goa Ltd.) | 160 | September | 160 | To Vedanta Limited (formerly known as Sesa Sterlite Ltd. / Sesa Goa Ltd.) | 160 | To Vedanta Limited (formerly known as Sesa Sterlite Ltd. / Sesa Goa Ltd.) | 160 | To Vedanta Limited (formerly known as Sesa Sterlite Ltd. / Sesa Goa Ltd.) | 160 | To Vedanta Limited (formerly known as Sesa Sterlite Ltd. / Sesa Goa Ltd.) | 160 | To Vedanta Limited (formerly known as Sesa Sterlite Ltd. / Sesa Goa Ltd.) | 160 | To Vedanta Limited (formerly known as Sesa Sterlite Ltd. / Sesa Goa Ltd.) | 160 | To Vedanta Limited (formerly known as Sesa Sterlite Ltd. / Sesa Goa Ltd.) | 160 | To Vedanta Limited (formerly known as Sesa Sterlite Ltd. / Sesa Goa Ltd.) | 160 | To Vedanta Limited (formerly known as Sesa Sterlite Ltd. / Sesa Goa Ltd.) | 160 | To Vedanta Limited (formerly known as Sesa Sterlite Ltd. / Sesa Goa Ltd.) | 160 | To Vedanta Limited (formerly known as Sesa Sterlite Ltd. / Sesa Goa Ltd.) | 160 | To Vedanta Limited (formerly known as Sesa Sterlite Ltd. / Sesa Goa Ltd.) | 160 | To Vedanta Limited (formerly known as Sesa Sterlite Ltd. / Sesa Goa Ltd.) | 160 | To Vedanta Limited (formerly known as Sesa Sterlite Ltd. / Sesa Goa Ltd.) | 160 | To Vedanta Limited (formerly known as Sesa Sterlite Ltd. / Sesa Goa Ltd.) | 160 | To Vedanta Limited (formerly known as Sesa Sterlite Ltd. / Sesa Goa Ltd.) | 160 | To Vedanta Limited (formerly known as Sesa Sterlite Ltd. / Sesa Goa Ltd.) | 160 | To Vedanta Limited (formerly known as Sesa Sterlite Ltd. / Sesa Goa Ltd.) | 160 | To Vedanta Limited (formerly known as Sesa Sterlite Ltd. / Sesa Goa Ltd.) | 160 | To Vedanta Limited (formerly known as Sesa Sterlite Ltd. / Sesa Goa Ltd.) | 160 | To Vedanta Limited (formerly known as Sesa Sterlite Ltd. / Sesa Goa Ltd.) | 160 | To Vedanta Limited (formerly known as Sesa Sterlite Ltd. / Sesa Goa Ltd.) | 160 | To Vedanta Limited (formerly known as Sesa Sterlite Ltd. / Sesa Goa Ltd.) | 160 | To Vedanta Limited (formerly known as Sesa Sterli

Annual Report 2014-15

(in Crore)

12

Fixed assets

nnell	ey	Pro	Fil	le		hkr 11.6	doc 5.19	1			Н	KF	? c	ac	an	10n	na			24	-Jı	ın-	20	15	02	:21	ΙE	ST							9	42
												N(rı	ipee8	3	
(Previous Year)	Total	(Previous Year)	Office equipment	(Previous Year)	Vehicles	(Previous Year)	Furniture and fixtures	(Previous Year)	Plant and equipment	(Previous Year)	Railway siding	(Previous Year)	Ship	(Previous Year)	River Fleet	(Previous Year)	Aircraft	(Previous Year)	Roads and bunders	(Previous Year)	Buildings - Lease hold	(Previous Year)	Buildings	(Previous Year)	Land - Leasehold	(Previous Year)	Land - Freehold	(Previous Year)	Mining leases and concessions	a Tangible Assets	Particulars					
2,058.31	29,088.29	11.23	163.52	15.68	39.72	7.65	78.99	1,317.59	23,603.16	I	789.39	98.84	229.17	155.28	170.79	2.12	2.12	9.95	9.99	I	15.08	264.59	3,464.16	1.99	201.73	156.11	303.19	17.28	17.28			April 1,	As at			
22,122.64	111.29	103.64	0.16	24.65	0.03	55.19	0.14	18,191.02	95.94	464.22	1	1	1	1	I	1	ı	1	0.14	6.34		2,969.43	9.13	172.58	4.90	135.57	0.85	1	ı		Amalgamation (1) acquisition	Scheme of	Pursuant to	Gr		
3,686.14		18.53		0.71		0.26	I	3,505.94	ı	160.70		1		1	1	1	ı	1	ı	1	1	1		1	1		1	1	I		acquisition	on	Acquired	Gross Block		
1,258.04	445.30	32.50	8.68	5.81	8.90	16.75	1.63	613.63	300.44	165.19	1.07	130.34		15.51	1	1	I	0.04	I	8.74	0.08	230.28	115.81	27.48	0.51	11.77	8.18	1	I		Additions Deductions					
36.84	55.76									0.72	1	0.01	1		I	1	I	1	I	I		0.14	0.12	0.32		0.26		1	I		eductions	9				
29,088.29		163.52	153.49	39.72	44.74	78.99	78.54	23,603.16		789.39	790.46	229.17	229.17	170.79	170.79	2.12	2.12	9.99	10.13	15.08	15.16	3,464.16	3,588.98	201.73	207.14	303.19	312.22	17.28	17.28		2015	ŗ	As at			
589.74	6,535.32	3.05	85.74	9.54	18.22	4.03	43.29	444.38	5,683.22		84.60	67.59	78.54	23.36	28.97	0.65	0.77	0.93	1.09	I	2.44	21.78	479.36	0.05	14.70			14.38	14.38		2014 Aı	April 1,	As at	Accun		
4,478.58		70.31	0.09	7.82	0.03	32.01	0.10	3,961.63	34.09	50.74	I	1	I	1	I	1	ı	1		2.38		7	~	11.62	_	1	1	I	ı		Amalgamation (1)		Pursuant to	Accumulated Depreciation		
1,481.86	1,013.14	14.22	27.64	4.44	4.20	7.47	6.45	1,286.11	776.51	34.01	51.58	10.96	6.38	5.61	5.88	0.12	0.09	0.16	2.25	0.06	0.67	115.65	126.66	3.05	4.31			1	0.52			For the		tion		
14.86	48.66	1.84	17.99	3.58	1.50	0.22	1.75	8.90	27.30	0.15	1	0.01	1		I	1	I	1	I	1		0.14	0.12	0.02				1			Deductions	_				
6,535.32	7,537.35	85.74	95.48	18.22	20.95	43.29	48.09	5,683.22	6,466.52	84.60	136.18	78.54	84.92	28.97	34.85	0.77	0.86	1.09	3.37	2.44	3.11	479.36	607.97	14.70	20.15		l	14.38	14.90		2015	March 31,	As at			
22,552.97	22,051.77	77.78	58.01	21.50	23.79	35.70	30.45	17,919.94	17,502.38	704.79	654.28	150.63	144.25	141.82	135.94	1.35	1.26	8.90	6.76	12.64	12.05	2,984.80	2,981.01	187.03	186.99	303.19	312.22	2.90	2.38		2015	, March 31, March 31,	As at	Impairment L	Refore	
64.07	64.07	I			ı	I	l	60.57	60.57		ı		ı	1	I	I	ı	I	ı	1	1	3.50	3.50		l		1	1	I		2015	March 31,	Upto	npairment		
22,488.90	21,987.70	77.78	58.01	21.50	23.79	35.70	30.45	17,859.37	17,441.81	704.79	654.28	150.63	144.25	141.82	135.94	1.35	1.26	8.90	6.76	12.64	12.05	2,981.30	2,977.51	187.03	186.99	303.19	312.22	2.90	2.38		2015	March 31,	As at	Net		
1,468.57	22,488.90	8.18	77.78	6.14	21.50	3.62	35.70	873.21	17,859.37		704.79	31.25	150.63	131.92	141.82	1.47	1.35	9.02	8.90	1	12.64	242.81	2,981.30	1.94	187.03	156.11	303.19	2.90	2.90		2014	March 31,	As at	Block		(* III CTOTO)



12

Fixed assets (contd.)

forming part of the financial statements as at and for the year ended March 31, 2015

Overview Company

Management

Reports Statutory

Standalone Statements Financial

HTM ESS OC Page 1 of 2 Notes 942837 EX99 24-Jun-2015 08:58 EST

Intangible Assets

Amalgamation (1) acquisition

Additions

Deductions

March 31, April 1,

Amalgamation (1)

Accumulated Depreciation

Pursuant to Scheme of

For the

March 31,

March 31, 2015

March 31,

March 31, March 31, As at

Net Block

(in Crore)

Impairment Impairment
As at Upto

Net Block Before

Deductions

Pursuant to Scheme of

Gross Block Acquired

(Previous Year) Computer software

49.54 17.74 149.20 136.63 198.74

29.50

2.30 72.49 12.57

12.10 12.10

103.61

49.73 49.54 209.59 149.20

36.25 12.37 67.36 55.98

12.33

11.55 21.83 11.38

12.10 12.10

5.66 13.29 132.50 81.84

13.29 132.50 81.84

13.29 5.37 81.84 80.65

121.1 67.36 44.07 36.25 77.09

138.16

29.50

Total Mining rights (Previous Year) (Previous Year)

Refer note no. 33 and 35

 Ξ

Notes relating to fixed assets

HKR aquim0ma

SNG

Buildings (freehold) include:

a

- Ξ Cost of Shares of ₹ 750 in Co-operative housing society
- (Ξ)
- Cost of shares of ₹ 750 in Co-operative societies representing possession of office premises

a residential flat in the joint names of the Company and Mr. Dwarka Prasad Agarwal, relative of a director of the Company

- Land Leasehold include land under Perpetual Lease ₹ 1.99 Crore (Previous year ₹ 1.99 Crore)
- င spent for laying waterpipe line and power line respectively, the ownership of which vests with the State Government Authorities Plant and equipment (Gross Block) include ₹ 3.73 Crore (Previous year ₹ 3.73 Crore) and ₹ 1.68 Crore (Previous year ₹ 1.68 Crore) being the amount

RR Donnelley ProFile

hkrdoc1 11.6.19

 Ξ

<u>P</u>

- **d** The Company's aluminium unit at Mettur holds mining rights for 2,027.79 acres of land on which the lease agreements in respect of entire land has expired. The Company has applied for renewal of these leases.
- Ξ Capital work-in-progress is net of impairment of ₹213.84 Crore (Previous year ₹84.04 Crore)

e

- Ξ Capital work-in-progress includes finance costs amounting ₹ Nil (Previous year ₹ 20.32 Crore) capitalised
- Ξ Capital work-in-progress includes an amount of ₹ 0.31 Crore being capital expenditure incurred on CSR activities (Refer note no. 46)
- Addition to Buildings includes finance costs amounting ₹ Nil (Previous year ₹ 1.87 Crore) capitalised
- Addition to Plant and equipment includes finance costs amounting ₹ Nil (Previous year ₹ 34.03 Crore) capitalised

VEDANTA LIMITED

 $\widehat{\omega}$

f)

FORM 6-K

- Foreign exchange (gain)/loss capitalised as per paragraph 46A of AS 11 ("The Effect of Changes in Foreign Exchange Rates") grouped under Plant and Equipment ₹ 46.76 Crore (Previous year ₹ 154.80 Crore) and under Capital Work-in-Progress ₹ 63.04 Crore (Previous year ₹ 287.68 Crore).
- Reconciliation of Depreciation and amortisation expenses



VEDANTA LIMITED FORM 6-K 942837 EX99_1 161 8*

HTM ESS 0C
Page 2 of 2 24-Jun-2015 08:58 EST RR Donnelley ProFile hkrdoc1 11.6.19 HKR aquim0ma SNG

As per Statement of Profit and Loss	Less: Transferred to surplus in Statement of Profit and Loss (Refer note no. 4)	Total	Intangible assets	Tangible assets	Depreciation as above on:

(in Crore)

1,013.14 29.46 **1,042.60** (30.93) 1,011.67



VEDANTA LIMITEDRR Donnelley ProFilehkrdoc1 11.6.19HKR octum0ma24-Jun-2015 02:56 EST942837 EX99_1 1623FORM 6-KSNGrupee8HTM ESS0

Page 1 of 1

Vedanta Limited (formerly known as Sesa Sterlite Ltd. / Sesa Goa Ltd.)

Annual Report 2014-15

Notes

forming part of the financial statements as at and for the year ended March 31, 2015

k) Depreciation for the year adjusted against surplus in Statement of Profit and Loss (Refer Note no. 32) on account of change in useful life of asset.

	(T in Crore)
Asset	
Buildings	11.51
Plant and equipment	12.48
Furniture and fixtures	0.33
Vehicles	0.11
Office equipment	6.35
Computer software	0.15
Total	30.93

1) Capital work-in-progress includes:

Particulars	Year Ended March 31, 2015	(₹ in Crore) Year Ended March 31, 2014
Pre-operative expenditure as follows:		
Balance at the beginning of the year	3,472.00	6.28
Add: Pursuant to the Scheme of Amalgamation (Refer		
note no. 35)	-	3,202.43
Add: Pre-operative expenditure		
(i) Power & fuel	234.27	0.43
(ii) Employee benefits	52.15	42.60
(iii) Consumption of stores and spare parts	7.40	2.56
(iv) Repairs others	1.13	1.33
(v) Rent, rates and taxes	1.27	2.60
(vi) Insurance	10.02	9.50
(vii) Conveyance and travelling expenses	0.99	1.17
(viii) Wharfage, tonnage, handling and shipping expenses	_	0.15
(ix) Cost of material consumed	110.03	_
(x) General expenses	33.93	25.16
(xi) Finance costs	63.04	308.00
(xii) Changes in inventories	(73.23)	_
Income	` '	
(xiii) Revenue during trial run	(217.24)	(42.92)
(xiv) Other income	(4.52)	(0.55)
Less: Net income and expense from above capitalised	,	, ,
during the year	_	81.79
Less: Impairment	_	4.95
Balance at end of the year	3,691.24	3,472.00



VEDANTA LIMITEDRR Donnelley ProFilehkrdoc1 11.6.19HKR aquim0ma24-Jun-2015 08:58 EST942837 EX99_1 1637*FORM 6-KSNGrupee10 rupee10 rupee80HTM ESS OC

Page 1 of 1

We are VedantaCompany OverviewManagement OverviewStatutory ReviewFinancial ReportsStatements OverviewStandalone

Notes

forming part of the financial statements as at and for the year ended March 31, 2015

13 Non-current investments

				(₹ in Crore)
	As at March 3	31, 2015	As at March	
Particulars	No. of Units	Amount	No. of Units	Amount
Investments (at cost) - fully paid up except otherwise stated				
1. Trade Investments				
Investment in equity shares (quoted)				
Subsidiary companies				
- Hindustan Zinc Limited, of ₹ 2/-each a	2,743,154,310	1,101.50	2,743,154,310	1,101.50
- Cairn India Limited, of ₹ 10 each (subsidiary w.e.f. August 26,				
2013)	351,140,413	11,927.26	351,140,413	11,927.26
Others				
- Sterlite Technologies Limited, of ₹ 2 each (Including 60 shares held				
jointly with nominees)	4,764,295	10.85	4,764,295	10.85
Investment in equity shares (unquoted)				
Subsidiary companies				
- Bharat Aluminium Company Limited, of ₹ 10/- each b	112,518,495	553.18	112,518,495	553.18
- Monte Cello Corporation BV, Netherlands, of Euro 453.78 each	40	204.23	40	204.23
- Sterlite Infra Limited, of ₹ 10 each (including 6 shares of ₹ 10 each				
jointly held by nominees) (Refer note no. 33)	_	_	50,000	0.05
- Sterlite (USA) Inc., of \$.01 per share (Current year ₹ 42.77)				
(Previous year ₹ 42.77)	100	_	100	_
- Vizag General Cargo Berth Private Limited, of ₹ 10 each	32,107,000	32.11	7,400	0.01
- Paradip Multi Cargo Berth Private Limited, of ₹ 10 each	7,400	0.01	7,400	0.01
- Sterlite Ports Limited of ₹ 2 each, (including 6 shares of ₹ 2 each	ĺ		,	
held jointly with nominees)	250,000	0.05	250,000	0.05
- Talwandi Sabo Power Limited, of ₹ 10 each	3,206,609,692	3,206.61	2,500,000,000	2,500.00
- Sesa Resources Limited, of ₹ 10 each	1,250,000	1,713.24	1,250,000	1,713.24
- Bloom Fountain Limited, of USD 1 each	1,000,001	4.43	1,000,001	4.43
- Goa Energy Limited, of ₹ 10 each (Refer note no. 33)		_	10,000	14.02
- Malco Energy Limited (formerly Vedanta Aluminium Limited), of			10,000	12
₹ 2 each (including 6 shares of ₹ 2 each held jointly with				
nominees) (Previous year including 90 shares of ₹2 each held				
jointly with nominees) ^d	23,366,406	116.11	854,656,250	16.11
- THL Zinc Ventures Ltd of USD 100 each (Refer note no. 33) ^f	100,001	45.52	- 05 1,050,250	
- THL Zinc B.V. of EURO 1 each (Refer note no. 33) ^f	3,738,000	23.33		
- Sterlite Infraventure Limited, of ₹ 2 each (including 6 shares of ₹ 2	5,750,000	20.00		
each held jointly with nominees) partly paid up (₹ 0.01 approx.				
paid up)	112,500,000	0.13	112,500,000	0.13
Associate companies (unquoted)	112,500,000	0.13	112,500,000	0.13
- Raykal Aluminium Company Private Limited, of ₹ 10 each c	12,250	200.70	12,250	200.70
- Gaurav Overseas Private Limited, of ₹ 10 each	105,000	0.11	5,000	0.01
Joint venture (unquoted)	103,000	0.11	5,000	0.01
- Rampia Coal Mines and Energy Private Limited, of ₹ 1 each	24,348,016	2.43	24,348,016	2.43
Investment in preference shares of subsidiary companies	24,340,010	2.43	24,340,010	2.43
- Malco Energy Limited (formerly Vedanta Aluminium Limited), 9%				
Cumulative redeemable preference shares, of ₹ 1,000 each				
			1 000 000	2 000 00
(redeemed during the year) d,e			1,000,000	3,000.00
- Bloom Fountain Limited, 0.25% Optional convertible redeemable	1 050 000	006.04	1.050.000	006.04
preference shares of USD 1 each	1,859,900	906.84	1,859,900	906.84
- Bloom Fountain Limited, 0.25% Optional convertible redeemable				
preference shares of USD 100 each	360,500	215.07	202,500	118.49



VEDANTA LIMITEDRR Donnelley ProFilehkrdoc1
11.6.19HKR octum0ma24-Jun-2015 03:02 EST942837 EX99_1 1644FORM 6-KSNGrupee10
rupee8HTM ESS00

Page 1 of 2

Vedanta Limited (formerly known as Sesa Sterlite Ltd. / Sesa Goa Ltd.)

Annual Report 2014-15

Notes

forming part of the financial statements as at and for the year ended March 31, 2015

13 Non-current investments (contd.)

Parti	iculars	As at Marc	h 31, 2015 Amount	As at Marc No. of Units	(₹ in Crore) h 31, 2014 Amount
	- Goa Energy Limited, 0% Redeemable preference shares of ₹ 10				
	each fully paid up (Refer note no. 33)	_	_	40,000	0.04
	- THL Zinc Ventures Limited, 0.25% Optionally convertible redeemable preference shares of USD 1 each (Refer note	7 000 000	2 197 72		
	no. 33) ^f - THL Zinc BV, 0.25% Optionally convertible redeemable	7,000,000	3,186.63		
	preference shares of EURO 1 each (Refer note no. 33) ^f	5,500,000	2,494.86		
	Investments in debentures of a subsidiary company	3,300,000	2,474.00		
	- Vizag General Cargo Berth Private Limited, 0.1%				
	Compulsorily convertible debentures of ₹ 1,000 each	1,500,000	150.00	1,500,000	150.00
	Investments (at cost)- fully paid up except otherwise stated	, ,		, ,	
2.	Others				
	- Goa Shipyard Limited, of ₹ 10 each	62,707	0.03	62,707	0.03
	Investments in Government or Trust securities				
	- 7 Years National Savings Certificates (Current year ₹ 35,450,				
	Previous year ₹ 10,000) (Deposit with Sales Tax Authority)	_	_	_	
	- UTI Master gain of ₹ 10 each (Current year ₹ 4,272, Previous	400		400	
2	year ₹ 4,272)	100	-	100	-
3.	In Co-operative societies				
	- Sesa Ghor Premises Holders Maintenance Society Limited, of ₹200 each (Current year ₹4,000 Previous year ₹4,000)	40		40	
	- Sesa Goa Sirsaim Employees Consumers Co Operative Society	40		40	
	Limited, of ₹ 10 each (Current year ₹ 2,000 Previous year ₹ 2,000)	200		200	
	- Sesa Goa Sanquelim Employees Consumers Co- operative	200		200	
	Society Limited, of ₹ 10 each (Current year ₹ 2,300 Previous year ₹ 2,300)	230		230	_
	- Sesa Goa Sonshi Employees Consumers Co- operative Society	230	<u>—</u>	230	
	Limited, of ₹ 10 each (Current year ₹ 4,680 Previous year ₹ 4,680)	468		468	
	- Sesa Goa Codli Employees Consumers Co- operative Society	400		700	
	Limited, of ₹ 10 each (Current year ₹ 4,500 Previous year				
	₹ 4,500)	450	_	450	_
	- Sesa Goa Shipyard Employees Consumers Co-operative Society Limited, of ₹ 10 each (Current year ₹ 5,000 Previous				
	year ₹ 5,000)	500	_	500	
	- The Mapusa Urban Cooperative Bank Limited, of ₹25 each				
	(Current year ₹ 1,000 Previous year ₹ 1,000)	40	_	40	_
	s: Provision for diminution in value of investments		(6.93)		(4.50)
Tota			26,088.30		22,419.11
	nd Total		26,088.30		22,419.11
	regate amount of quoted investments		13,035.11		13,035.11
	ket value of quoted investments		51,933.20		47,063.26
Agg	regate amount of unquoted investments		13,053.19		9,384.00

a. In pursuance to the Government of India's policy of disinvestment and the Share Purchase Agreement and a Shareholder's Agreement ("SHA") both dated April 4, 2002 entered into with the Government of India, the Company acquired 26% equity interest in Hindustan Zinc

additional 18.9% of HZL's issued share capital. The Company also acquired additional 20% of the equity capital in HZL through an open offer, increasing its shareholding to 64.9%. The second call option provides the Company, the right to acquire the Government of



VEDANTA LIMITED 24-Jun-2015 03:02 EST RR Donnelley ProFile hkrdoc1 11.6.19 HKR octum0ma 942837 EX99 1 164

SNG

HTM ESS 00

Page 2 of 2

Limited (HZL). Under the terms of the SHA, the Company had two call options to purchase all of the Government of India's shares in HZL at fair market value. The Company exercised the first call option on August 29, 2003 and acquired an

FORM 6-K

India's remaining 29.5% share in HZL. This call option is subject to the right of the Government of India to sell 3.5% of HZL shares to HZL employees. The Company exercised the second call option vide its letter dated July 21, 2009. The Government of India disputed the validity of call option and has refused to act upon the second call option. Consequently, the Company invoked arbitration and filed a statement of claim. The arbitration proceedings are under progress in early stages. The next date of hearing is fixed on August 08, 2015.



VEDANTA LIMITED RR Donnelley ProFile 24-Jun-2015 08:58 EST hkrdoc1 11.6.19 HKR aguim0ma 942837 EX99 1 165 FORM 6-K SNG HTM ESS

Page 1 of 2

Company Management Statutory Financial We are Vedanta Overview Review Reports Statements Standalone

forming part of the financial statements as at and for the year ended March 31, 2015

The Company purchased a 51.0% holding in Bharat Aluminium Company Limited (BALCO) from the Government of India on March 2, 2001. Under the terms of the Shareholder's Agreement ("SHA") for BALCO, the Company has a call option that allows it to purchase the Government of India's remaining ownership interest in BALCO at any point from March 2, 2004. The Company exercised this option on March 19, 2004. However, the Government of India has contested the valuation and validity of the option and contended that the clauses of the SHA violate the provision of Section 111A of the (Indian) erstwhile Companies Act, 1956 by restricting the rights of Government of India to transfer its shares and that as a result such provisions of the SHA were null and void. Subsequently the Company referred the matter to arbitration as provided in the SHA and the majority award of the arbitral tribunal rejected the claims of the Company on the ground that the clauses relating to the call option, the right of first refusal, the "tag-along" rights and the restriction on the transfer of shares violate the (Indian) Companies Act, 1956 and are not enforceable.

The Company challenged the validity of the majority award under section 34 of the Arbitration and Conciliation Act, 1996 in the High Court of Delhi and sought for setting aside the arbitration award to the extent that it holds these clauses ineffective and inoperative. The Government of India also filed an application before the High Court of Delhi to partially set aside the arbitral award in respect of certain matters involving valuation. The High Court of Delhi passed an order dated August 10, 2011 directing the Company's application and the application by the Government of India to be heard together as they arise from a common arbitral award. The matter is currently pending before the High Court of Delhi and next date of hearing is fixed on August 3, 2015.

On January 9, 2012, the Company offered to acquire the Government of India's interests in HZL and BALCO for ₹ 15,492.00 Crore and ₹ 1,782.00 Crore, respectively. The Company has, by way of letters dated April 10, 2012 and

- July 6, 2012, sought to engage with the Government of India on the same terms as the offer. This offer was separate from the contested exercise of the call options, and the Company proposed to withdraw the ongoing litigations in relation to the contested exercise of the options should the offer be accepted. To date, the offer has not been accepted by the Government of India and therefore there is no certainty that the acquisition will proceed.
- On February 23, 2012, the Company entered into a tripartite agreement with Larsen & Toubro Limited (L&T) and Raykal Aluminium Company Private Ltd (Raykal). L&T holds certain prospecting licenses for bauxite mines located at Sijmali and Kurumali of Rayagada and Kalahandi districts of Odisha. By this agreement the entire bauxite excavated from above mines will be available for the use of Raykal and / or to the Company. It is also further agreed that the Company will acquire 100% of equity share capital of Raykal in a phased manner at a preagreed consideration in a milestone based acquisition. As on the balance sheet date, the Company has acquired 24.5% of the share capital of Raykal for a consideration of ₹ 200.70 Crore. The recommendation for grant of Mining License by State Government is under active consideration.
- Pursuant to the Scheme approved by the Honorable High Court of Madras filed by Malco Energy Limited ("MEL") in the matter of reduction of capital, MEL undertook restructuring whereby the subscribed and paid up capital was reduced from ₹2/- per equity share to ₹.05/- per equity share and simultaneously with the reduction of share capital of the Company, 854,656,250 equity shares of the reduced face value of ₹ 0.05/- each were then consolidated into 21,366,406 equity shares of ₹ 2/- each fully paid-up. Further on March 30, 2105, the Company subscribed for 2,000,000 equity shares of ₹ 2 each at a premium of ₹ 498 per share.
- During the year, 1,000,000 Redeemable Cumulative Preference shares having a face value of ₹ 100 Crore issued at a premium of \$\frac{7}{2},900\$ Crore on March 28, 2012, and redeemable on March 28, 2022 at a premium of ₹ 68.650 per preference share, were fully redeemed by MEL on March 30, 2015, together with a foreclosure cost of ₹200 Crore on account of early redemption.
- Pursuant to Scheme of Amalgamation of Sterlite Infra Limited (Refer note no. 33)



9_1 165 6* HTM ESS 0C Page 2 of 2 **VEDANTA LIMITED** 24-Jun-2015 08:58 EST RR Donnelley ProFile hkrdoc1 11.6.19 HKR aquim0ma 942837 EX99_1 165 FORM 6-K SNG

14 Long-term loans and advances

<u>Particulars</u>	As at March 31, 2015	(₹ in Crore) As at March 31, 2014
Unsecured, considered good (unless otherwise stated)		
Capital advances	622.05	632.78
Security deposits	96.73	76.90
Loans and advances to related parties [Refer note no. 49]#		6,692.78
Prepaid expenses	5.37	7.03
Advance income tax (net of provision)	2,066.63	2,041.08
MAT credit entitlement	234.25	189.12
Advances / loans to employees	_	0.08
Balance with Central Excise and other government		
authorities	294.19	265.75
Total	3,319.22	9,905.52



 VEDANTA LIMITED
 RR Donnelley ProFile
 hkrdoct 111.6.19
 HKR octum0ma
 24-Jun-2015 03:18 EST
 942837 EX99_1 166
 3

 FORM 6-K
 SNG
 rupee8
 HTM ESS
 0

age 1 of 1

Vedanta Limited (formerly known as Sesa Sterlite Ltd. / Sesa Goa Ltd.)

Annual Report 2014-15

Notes

forming part of the financial statements as at and for the year ended March 31, 2015

Loans and advances to related parties include:

	As at	(₹ in Crore) As at
Name of related party	March 31, 2015	March 31, 2014
Sterlite Infra Limited		6,193.16
Talwandi Sabo Power Company Limited	_	393.65
Share application money pending allotment:		
- Goa Energy Limited	_	32.96
- Bloom Fountain Limited	_	56.21
- Vizag General Cargo Berth Limited		16.80
Total		6,692.78

15 Other non-current assets

		(in Crore)
	As at	As at
<u>Particulars</u>	March 31, 2015	March 31, 2014
Unamortised expenses on borrowings	70.39	104.40
Total	70.39	104.40

16 Current investments

						(₹ in Crore)
	As at March 31, 2015		As at March 31, 2014 No. of		14	
Particulars	Par Value	No. of Units	Amount	Par Value	No. 01 Units	Amount
Investments (at lower of cost and fair value)- fully paid up						
Investments in Mutual Funds (unquoted)						
- Axis Liquid Fund- Institutional Plan- Growth	1,000	418,153	64.40	1,000	7,294	1.02
- Baroda Pioneer Liquid Fund- Plan A-Growth	1,000	61,733	9.87	1,000	103,336	15.07
- Deutsche Mutual Fund DWS Insta Cash Plus Fund Super IP	100	226,424	4.10	_	_	_
- Birla Sun Life Cash Plus- Growth	100	93,693	2.10	100	7,131,495	146.37
- Birla Sun Life Cash Plus- Reg- Growth	100	1,561,843	35.00	_	_	_
- Birla Sun Life Cash Plus Institutional Plan Growth	100	490,771	11.00	100	3,651,575	75.00
- HDFC Liquid Fund- Growth	10	4,353,599	12.00	_	_	_
- HDFC Cash Management Fund-Saving Plan- Growth	10	3,484,143	10.15	_	_	_
- ICICI Prudential Liquid Regular Plan Growth	100	250,170	5.16	100	571,327	10.81
- ICICI Prudential Liquid Super IP Growth	100	1,305,857	27.00	100	1,318,914	25.00
- IDFC Cash Fund- Reg- Growth	1,000	64,787	11.00	_	_	_
- Kotak Floater- Short Term- Growth	1,000	15,349	3.51		_	_
- Kotak Mahindra- Liquid Scheme Plan A- Growth	_	_	_	1,000	44,433	11.52
- L&T Liquid Fund- Growth	1,000	228,209	43.71	1,000	28,010	4.91
- Reliance Liquidity Fund- Growth	_	_	_	1,000	30,585	5.89
- DSP Blackrock Liquidity Fund- Institutional Plan- Growth	1,000	185,838	37.12		_	_
- Reliance Liquid Fund- Treasury Plan- Inst- Growth	1,000	87,640	29.79	1,000	25,013	7.80
- Religare Liquid Fund- Growth	1,000	128,630	25.94		_	_
- SBI Premier Liquid Fund- Growth	1,000	18,719	4.10	1,000	14,404	2.88
- Religare Invesco Liquid Fund- Growth	1,000	36,197	6.94			_
- Tata Liquid Fund- Plan A- Growth	1,000	116,604	30.03	1,000	156,931	37.10
- UTI Liquid Cash Plan Institutional Plan- Growth	1,000	14,657	3.35	1,000	22,571	4.70
Total			376.27			348.08



VEDANTA LIMITEDRR Donnelley ProFilehkrdoc1 11.8.19HKR aquim0ma24-Jun-2015 08:58 EST942837 EX99_1 1675*FORM 6-KSNGrupee8HTM ESSOC

Page 1 of 1

We are VedantaCompany OverviewManagement OverviewStatutory ReviewFinancial StatementsStatementsStandalone

Notes

forming part of the financial statements as at and for the year ended March 31, 2015

17 Inventories

	As at	(₹ in Crore) As at
Particulars	March 31, 2015	March 31, 2014
Raw Materials	1,437.67	1,127.51
Goods-in transit	1,329.00	1,271.14
	2,766.67	2,398.65
Work-in-progress	1,766.19	1,968.79
	1,766.19	1,968.79
Finished goods	206.59	489.81
	206.59	489.81
Fuel Stock	258.24	316.08
Goods-in transit	164.43	146.21
	422.67	462.29
Stores and spares	278.19	353.66
Goods-in transit	1.76	5.50
	279.95	359.16
Total	5,442.07	5,678.70

For mode of valuation for each class of inventories, refer note number 2(c)

Broad category of inventories:

Partic	ular <u>s</u>	As at March 31, 2015	(₹ in Crore) As at March 31, 2014
(a)	Work-in-progress		
	Copper	852.75	1,051.13
	Slime	433.55	388.52
	Phosphoric acid	2.17	2.74
	Hydrate alumina	88.57	42.20
	Calcined alumina	113.88	196.07
	Anodes	91.17	97.44
	Hot metal	68.95	34.98
	Cast metal	4.31	4.14
	Anode butt	93.82	137.59
	Others	17.02	13.98
	Total	1,766.19	1,968.79
(b)	Finished goods		
	Continuous Cast Copper Rod	2.00	22.60
	Copper Cathode	7.32	25.06
	Sulphuric Acid	1.65	6.73
	Phosphoric Acid	8.61	22.79
	Iron Ore	52.13	333.48
	Pig Iron	39.77	33.42
	Ingot	35.02	4.06
	Billet	6.09	1.75
	Wire Rod	0.74	1.93
	Others	53.26	37.99
	Total	206.59	489.81



VEDANTA LIMITEDRR Donnelley ProFilehkrdoc1
11.6.19HKR octum0ma24-Jun-2015 03:55 EST942837 EX99_1 1686'FORM 6-KSNGrupee10
rupee8HTM ESS00

Page 1 of 2

Vedanta Limited (formerly known as Sesa Sterlite Ltd. / Sesa Goa Ltd.)

Annual Report 2014-15

Notes

forming part of the financial statements as at and for the year ended March 31, 2015

18 Trade receivables

<u>Particulars</u>	As at March 31, 2015	(₹ in Crore) As at March 31, 2014
Trade receivables outstanding for a period exceeding six months from the date they were due for payment		
Unsecured, considered good	529.69	150.93
Doubtful	532.61	251.39
Less: Provision for doubtful trade receivables	(532.61)	(251.39)
Total	529.69	150.93
Other Trade receivables		
Unsecured, considered good	628.00	1,152.72
Doubtful	35.07	8.37
Less: Provision for doubtful trade receivables	(35.07)	(8.37)
Total	628.00	1,152.72
Total	1,157.69	1,303.65

19 Cash and cash equivalents

Particular <u>s</u>	As at March 31, 2015	(T in Crore) As at March 31, 2014
Cash and cash equivalents (as per Accounting		
Standard 3: Cash flow statements)		
Balances with banks in current accounts	196.22	211.75
Bank deposits with original maturity of less than 3		
months a	17.70	77.86
Cash on hand	0.07	0.11
	213.99	289.72
Other bank balances		
Bank deposits with original maturity of more than 12		
months b	7.48	1,268.30
Bank deposits with original maturity of more than 3		
months but less than 12 months c	225.13	537.00
Earmarked unpaid dividend accounts	17.54	15.34
Total	464.14	2,110.36

- a Includes ₹ Nil (Previous year ₹ 4.86 Crore) on lien with banks.
- b Includes ₹7.46 Crore (Previous year ₹0.07 Crore) on lien with banks and margin money ₹Nil (Previous year ₹37.57 Crore).
- c Includes ₹ 187.00 Crore (Previous year ₹ 187.00 Crore) on lien with banks and margin money ₹ 38.13 Crore (Previous year ₹ Nil).

20 Short-term loans and advances

Particulars Unsecured considered good (unless otherwise stated)	As at <u>March 31, 2015</u>	(₹ in Crore) As at March 31, 2014
Loans and advances to related parties [Refer note no. 49]	343.58	206.04
Prepaid expenses	69.81	63.93
Advances / loans to employees	0.78	1.56
Sundry deposits	53.03	71.91
Balance with central excise and government authorities	471.73	450.94
Ť		



942837 EX99_1 168 **VEDANTA LIMITED** 24-Jun-2015 03:55 EST RR Donnelley ProFile HKR octum0ma hkrdoc1 11.6.19 HTM ESS 00 Page 2 of 2 00 FORM 6-K SNG Fair value derivative hedging receivable 68.73 36.38 Claims and other receivables [Refer note no. 39(ii)] 410.57 51.46 317.55 Advance to suppliers 401.22 Considered doubtful 28.69 28.69 Less: Provision for doubtful loans and advances (28.69)(28.69)Total 1,735.78 1,283.44



(Fin Crore)

VEDANTA LIMITEDRR Donnelley ProFilehkrdoc1 11.6.19HKR aquim0ma24-Jun-2015 08:58 EST942837 EX99_1 1697*FORM 6-KSNGrupee10 rupee10 rupee80HTM ESS OC

Page 1 of 2

We are VedantaCompany OverviewManagement OverviewStatutory ReportsFinancial StatementsStatementsStandalone

Notes

forming part of the financial statements as at and for the year ended March 31, 2015

21 Other current assets

		(T in Crore)
	As at	As at
Particulars	March 31, 2015	March 31, 2014
Interest accrued on bank deposits	11.35	107.65
Assets held for sale	_	0.17
Export incentives receivable	123.82	167.53
Unamortised expenses on borrowings	71.18	149.71
Unbilled revenue	126.17	
Total	332.52	425.06

22 Revenue from operations

		(🔻 in Crore)
	Year ended	Year ended
<u>Particulars</u>	March 31, 2015	March 31, 2014
Sale of products (gross) a	33,246.17	29,396.64
Sale of services		
Job work	662.76	257.73
Service fees	2.35	2.08
Hire of barges and jetties	2.74	_
Others	21.74	0.41
Export incentives	247.55	270.28
Other operating revenues		
Unclaimed liabilities written back	18.22	42.01
Scrap sales	41.38	39.62
Sale of gases	_	4.63
Sale of slag	11.25	7.11
Miscellaneous income	58.72	65.56
Gross revenue from operations	34,312.88	30,086.07
Less: Excise duty	(1,810.47)	(1,549.54)
Net revenue from operations	32,502.41	28,536.53

a. Details of products sold

Particulars	Year ended March 31, 2015	(₹ in Crore) Year ended March 31, 2014
Iron ore [Traded goods of ₹ 10.62 Crore (Previous year:		
₹Nil)]	229.91	5.57
Metallurgical coke	221.86	180.06
Pig iron	1,595.17	1,456.21
Copper concentrate (Traded goods)	_	397.03
Continuous cast copper rod	8,339.99	6,400.54
Copper cathode	7,942.50	7,704.89
Anode slime	2,409.55	1,726.23
Phosphoric acid	337.35	462.00
Sulphuric acid	248.09	90.87
Aluminium wire rods	2,231.77	1,780.82
Aluminium ingots	4,092.95	4,002.55
Aluminium billets	1,779.24	1,706.90
Power sales [Traded goods of ₹ 107.32 Crore (Previous year:		
₹Nil)]	2,671.69	3,058.86



					ZUUUIII@apycivcv ii	oon	
VEDANTA LIMITED	RR Donnelley ProFile	hkrdoc1 11.6.19	HKR aquim0ma	24-Jun-2015 08:58 EST	942837 I	EX99_1 169	7*
FORM 6-K			SNG		rupee10 rupee8	HTM ESS	00
						Page 2 of	2
Zinc (Tradeo	d goods)			_	82.39		
Alumina (Tr	aded goods)			859.60	266.75		
Others (includes	ude sale of coal, gypsum traded goods of ₹ 20.27	, silicic Crore (I	acid etc.) Previous year				
₹ 30.53 C	rore)]		-	286.50	74.97		
Total				33,246.17	29,396.64		



VEDANTA LIMITEDRR Donnelley ProFilehkrdoc1
11.6.19HKR octum0ma24-Jun-2015 03:38 EST942837 EX99_1 1703FORM 6-KSNGrupee10
rupee8HTM ESS0

Page 1 of 1

Vedanta Limited (formerly known as Sesa Sterlite Ltd. / Sesa Goa Ltd.)

Annual Report 2014-15

Notes

forming part of the financial statements as at and for the year ended March 31, 2015

23 Other income

Particulars	Year ended March 31, 2015	(T in Crore) Year ended March 31, 2014
Interest income on:		
Bank deposits	123.87	148.80
Loans	16.23	94.28
Others	106.74	106.84
Dividend income:		
Long-term investments- subsidiaries / associates ^a	1,446.21	1,289.31
Long-term investments- others	0.14	0.14
Net gain on sale of current investments	45.47	155.39
Other non-operating income ^b	270.20	22.30
Total	2,008.86	1,817.06

- a) Includes dividend from subsidiaries ₹ 1,446.21 Crore (Previous year: ₹ 1,061.07 Crore), associate ₹ Nil (Previous year ₹ 228.24 Crore).
- b) Includes Foreclosure income of ₹200 Crore (Previous year: ₹Nil) from a subsidiary company consequent to early redemption of investment in preference shares of the subsidiary.

24 Cost of materials consumed

Particulars Material consumed:	Year ended March 31, 2015	(₹ in Crore) Year ended March 31, 2014
Copper concentrate	15,200.00	13,730.53
Rock Phosphate	191.21	343.26
Iron ore	401.59	472.90
Alumina	828.83	1,757.05
CP Coke	431.77	447.26
Coal Tar Pitch	211.69	200.08
Aluminium Fluoride	77.58	85.67
Caustic	278.55	183.48
Bauxite	883.83	396.61
Others	344.65	328.75
Total	18,849.70	17,945.59

25 Purchase of stock-in-trade

Particulars	Year ended March 31, 2015	(T in Crore) Year ended March 31, 2014
Coal	126.85	31.76
Iron ore	10.62	_
Alumina	860.25	267.19
Copper concentrate	_	437.22
Zinc	_	83.08
Others	0.74	
Total	998.46	819.25



VEDANTA LIMITEDRR Donnelley ProFilehkrdoc1 11.6.19HKR aquim0ma24-Jun-2015 08:58 EST942837 EX99_1 1716FORM 6-KSNGrupee10 rupee8HTM ESS0

Page 1 of 2

We are VedantaCompany OverviewManagement OverviewStatutory ReportsFinancial StatementsStandalone

Notes

forming part of the financial statements as at and for the year ended March 31, 2015

26 Changes in inventories of finished goods, work-in-progress and stock-in-trade

<u>Particulars</u>	Year ended March 31, 2015	(₹ in Crore) Year ended March 31, 2014
Opening stock:		
Finished goods	489.81	435.10
Add: Pursuant to scheme of amalgamation (Refer note no. 35)	_	47.74
Work-in-progress b	1,897.61	_
Add: Pursuant to scheme of amalgamation (Refer note	,	
no. 35)	_	1,347.72
,	2,387.42	1,830.56
Less: transferred to short term loans and advances pursuant to Supreme Court Order dated April 21, 2014 [Refer note	,	,
no. 39 (ii)]	(295.25)	
	2,092.17	1,830.56
Closing stock		
Finished goods ^a	172.85	489.81
Work-in-progress b	1,655.52	1,897.61
	1,828.37	2,387.42
Net decrease/ (increase)	263.80	(556.86)

a Excludes stock of ₹33.74 Crore (Previous year ₹Nil) relating to trial production of intermediate products for Aluminium Plant, which is being capitalised.

27 Employee benefits expense a

Particulars Particulars Particulars	Year ended March 31, 2015	(₹ in Crore) Year ended March 31, 2014
Salaries and wages (Refer note no. 46) b,c	574.82	488.57
Contributions to provident and other funds	34.00	33.90
Staff welfare expenses	41.31	36.61
Total	650.13	559.08

a. Net of recoveries

b. In view of the inadequacy of profits for the FY 2013-14, the remuneration paid to the Executive Chairman of the Company was in excess of the limits specified in Section 198 read together with Schedule XIII to the erstwhile Companies Act, 1956. The Company had been legally advised that the said remuneration paid / payable by the Company to such executive / whole time directors was in continuity and in accordance with the Scheme of Arrangement sanctioned by the Honorable High Court of Madras and High Court of Judicature of Bombay at Goa, for amalgamation of Sterlite Industries (India) Limited with the Company, and hence shall not be deemed to be

During the year, the PSP is the primary arrangement under which share-based incentives are provided to the defined management group, previously these awards were granted on a similar basis under the LTIP. The maximum value of shares that can be awarded to members of the defined management group is calculated by reference to the individual fixed salary and share-based remuneration consistent with local market practice. The performance condition attaching to outstanding awards under the PSP and LTIP is that of Parent's performance, measured in terms of Total Shareholder Return ("TSR") compared over a three year period with the performance of the competitor companies as defined in the scheme from the date of grant. Initial awards under the LTIP were granted

b Excludes inventories of ₹110.67 Crore (Previous year ₹71.18 Crore) of work-in-progress relating to trial production of intermediate products, which is being capitalised.



VEDANTA LIMITED RR Donnelley ProFile hkrdoc1 / 11.6.19 HKR aquim0ma 24-Jun-2015 08:58 EST 942837 EX99_1 171 6

SNG

Page 2 of 2

HTM ESS

excess remuneration in terms of Schedule XIII to the erstwhile Companies Act, 1956. The Company had filed an application with the Ministry of Corporate Affairs (MCA) for approval of waiver of excess remuneration paid to the Executive Chairman. The Company is awaiting formal communication from the MCA.

FORM 6-K

c. The Company offers equity-based award plans to its employees, officers and directors through its parent, Vedanta Resources Plc (the "Parent"), [The Vedanta Resources Long-Term Incentive Plan ("LTIP"), Employee Share Ownership Plan ("ESOP") and Performance Share Plan ("PSP")]. in February 2004 and subsequently further awards were granted in the respective years until 2012-13. Additionally, PSP vesting conditions includes continued employment with the Group till the date of vesting. Initial awards under the PSP were granted in November 2014. The awards are indexed to and settled by Parent shares. The awards have a fixed exercise price denominated in Parent's functional currency of 10 US cents per share, the performance period of each award is three years and are exercisable within a period of six months from the date of vesting beyond which the option lapse.



VEDANTA LIMITEDRR Donnelley ProFilehkrdoc1 11.6.19HKR pf_rend24-Jun-2015 05:25 EST942837 EX99_1 1725FORM 6-KSNGrupee10 rupee8HTM ESS0

Page 1 of 1

Vedanta Limited (formerly known as Sesa Sterlite Ltd. / Sesa Goa Ltd.)

Annual Report 2014-15

Notes

forming part of the financial statements as at and for the year ended March 31, 2015

The Parent has also granted awards under the ESOP scheme that shall vest based on the achievement of business performance in the performance period. The vesting schedule is staggered over a period of three years. Under these schemes the Parent is obligated to issue the shares.

Further, in accordance with the terms of the agreement between the Parent and the Company, the fair value of the awards as on the grant date is recovered by the Parent from the Company and its subsidiaries.

Amount recovered by the Parent and recognised by the Company in the Statement of Profit and Loss (net of capitalisation) for the year ended March 31, 2015 is ₹ 60.43 Crore (Previous year ₹ 70.28 Crore). The Company considers these amounts as not material and accordingly has not provided further disclosures.

28 Finance costs

Particulars	Year ended March 31, 2015	(7 in Crore) Year ended March 31, 2014
Interest expense	2,939.75	2,782.12
Other borrowing costs (including forward premium)	563.70	416.42
Net loss on foreign currency transactions and translation	152.48	366.42
Total	3,655.93	3,564.96

29 Other expenses

<u>Particulars</u>	Year ended March 31, 2015	(T in Crore) Year ended March 31, 2014
Consumption of stores and spare parts	605.65	365.21
Cess	24.73	28.58
Water charges	101.25	69.02
Repairs to machinery	313.50	228.49
Repairs to building	34.39	20.99
Repairs others	22.00	15.26
Excise duty ^a	(6.18)	1.14
Royalty	0.95	0.75
Rent	7.94	8.19
Rates & taxes	13.41	10.90
Insurance	52.13	57.10
Conveyance & travelling expenses	25.77	18.18
Loss on sale of fixed assets (net)	1.22	6.62
Sitting fees and commission to directors	0.19	1.49
Payment to auditors b	7.73	7.49
Provision for doubtful trade receivables/advances	320.40	247.01
Net loss on foreign currency transaction and translations	0.81	527.97
Carriage outward	232.59	237.11
Mining expenses	123.50	50.84
Export duty	13.16	_
Commission on sales	3.45	3.64
Power scheduling/unscheduling charges	0.11	62.87
General expenses [Refer note no. 46] ^c	779.94	815.03
Total	2,678.64	2,783.88

a Represents the aggregate of excise duty borne by the Company and difference between excise duty on opening and closing stock of finished goods.



VEDANTA LIMITEDRR Donnelley ProFilehkrdoc1 11.6.19HKR aquim0ma24-Jun-2015 08:58 EST942837 EX99_1 1739FORM 6-KSNGrupee10 rupee8HTM ESS0

Page 1 of 1

We are VedantaCompany OverviewManagement OverviewStatutory ReportsFinancial StatementsStandalone

Notes

forming part of the financial statements as at and for the year ended March 31, 2015

b Payment to auditors comprise of:

Partic	<u>ulars</u>	Year ended March 31, 2015	(₹ in Crore) Year ended March 31, 2014
(i)	To Statutory Auditors		
	For statutory audit and other audit services	6.29	6.44
	For taxation matters	0.30	_
	Certification services	0.17	0.14
	Reimbursement of expenses	0.84	0.64
(ii)	To Cost Auditors for cost audit	0.13	0.27
	Total	7.73	7.49

c General expenses include donations aggregating to ₹Nil to political parties (Previous Year ₹ 15.00 Crore made to Bharatiya Janata Party)

30 Exceptional items

<u>Particulars</u>	Year ended March 31, 2015	(₹ in Crore) Year ended March 31, 2014
Land regularisation fees ^a	_	64.04
Provision for impairment of investment ^b	2.43	_
Impairment of mining assets ^c		66.84
Total	2.43	130.88

- a Pertain to expenditure in connection with payment made pursuant to amendment during the previous year under Land Revenue Code for regulating mining dumps at Goa.
- b Represents provision recognised in respect of investment in coal block allotted to the Company due to cancellation of coal blocks by the Supreme Court of India
- c Represents impairment of mining assets of Aluminium division at Lanjigarh as the Ministry of Environment and Forests has rejected the Stage II clearance for the Niyamgiri mining project.

31 Earnings per equity share

Particulars	Year ended March 31, 2015	(T in Crore) Year ended March 31, 2014
Profit after tax attributable to equity share holders for Basic EPS	1,927.20	1,076.09
Profit after tax attributable to equity share holders for Diluted EPS *	1,927.20	1,076.09
Weighted Average no. of equity shares outstanding during the	Ź	ĺ
year		
for Basic EPS (Nos)	2,965,004,871	2,935,240,355
for Diluted EPS (Nos)*	2,965,004,871	2,935,240,355
Basic EPS (in ₹)	6.50	3.67
Diluted EPS (in ₹)*	6.50	3.67
Nominal Value per Share (in ₹)	1.00	1.00

^{*} During the current year and previous year the effect of potential equity shares on account of FCCBs is anti-dilutive and hence the same has not been considered in calculating the diluted EPS.



 VEDANTA LIMITED
 RR Donnelley ProFile
 hkrdoc1 11.6.19
 HKR pf_rend
 24-Jun-2015 05:25 EST
 942837 EX99_1 174
 8

 FORM 6-K
 SNG
 rupee10
 HTM ESS
 0

Page 1 of 2

Vedanta Limited (formerly known as Sesa Sterlite Ltd. / Sesa Goa Ltd.)

Annual Report 2014-15

Notes

forming part of the financial statements as at and for the year ended March 31, 2015

32 The Company has revised the estimated useful lives of certain assets with effect from April 1, 2014, based on an independent technical study and evaluation of the useful life of the assets conducted in this regard and management's assessment thereof. The details of previously applied depreciation rates / useful life and the revised estimated useful life, wherever the impact is significant are as follows:

Asset	Previous Useful life (~Years)	Revised Useful life (~Years)
Buildings (Residential, factory etc.)	28-58	30-60
Plant and equipment		
- Other than Continuous process plant	20	15
 Continuous process plant (for which no special rates prescribed) 	18	25
- Plant and equipment used in manufacture of non-		
ferrous metals	18	40
Railway siding	7	15
Roads	28-58	3-10
Office equipment	20	5
Furniture and fixtures	15	10
Vehicles	10	8-10

For assets subject to the depreciation rates prescribed by a regulatory authority, the prescribed rates are followed.

As a result of the revision in the estimated useful lives of certain assets as referred above:

- (i) The Company has fully depreciated the carrying value of assets, net of residual value, where the remaining useful life of the asset was determined to be nil as on April 1, 2014, and has adjusted an amount of ₹20.42 Crore (net of deferred tax of ₹10.51 Crore) against the opening Surplus balance in the Statement of Profit and Loss.
- (ii) The depreciation expense in the Statement of Profit and Loss for the year is lower by ₹ 598.90 Crore.

33 Amalgamation schemes

The Schemes of Amalgamation (the "Schemes") amongst Goa Energy Limited (GEL), Sterlite Infra Limited (SIL) (fully owned subsidiary companies) and Vedanta Limited was sanctioned by the High Court of Judicature of Bombay at Goa vide its order dated March 12, 2015 and High Court of Madras has vide its order dated March 25, 2015 respectively. The Schemes became effective from March 24, 2015 for Vedanta and GEL and from April 8, 2015 for Vedanta and SIL, being the date of filing the respective orders with the Registrar of Companies. The above Schemes have been given effect to in the financial statements for the year ended March 31, 2015.

The appointed date as per the scheme is April 1, 2014 and have been accounted under "pooling of interest method" prescribed in the Accounting Standard on Accounting for Amalgamation (AS) - 14.

I. Amalgamation of GEL with Vedanta:

a) GEL was engaged in the generation of commercial power in the State of Goa and was a wholly owned subsidiary of Vedanta.

- (iv) In accordance with the Scheme, GEL being a wholly owned subsidiary of Vedanta, no shares were issued and allotted by Vedanta.
- (c) The amalgamation has been accounted under the 'Pooling of Interests' method as envisaged in the Accounting Standard (AS)-14 on Accounting for Amalgamations, whereby:
 - (i) In accordance with the Scheme, the assets, liabilities and reserves (excluding share premium) of GEL as at April 01, 2014 have been recorded at their book values. Further, equity share capital, share premium account of GEL, and investments in the equity shares of GEL has been eliminated and resultant balance amount of ₹ 14.01 Crore has been debited to General Reserve of the Company.
 - (ii) The operations of GEL during the year have been accounted for in the current year's Statement of Profit and Loss of the Company. The credit balance in Surplus in Statement of Profit and Loss of GEL as at April 01, 2014 ₹ 5.67 Crore has been included in Surplus in Statement of Profit



 VEDANTA LIMITED
 RR Donnelley ProFile
 hkrdoc1 11.6.19
 HKR pf_rend
 24-Jun-2015 05:25 EST
 942837 EX99_1 174
 8

 FORM 6-K
 SNG
 rupee10
 HTM ESS
 0

Page 2 of 2

- b) In accordance with the Scheme:
 - (i) GEL stands dissolved without winding up with effect from April 01, 2014, on the effective date.
 - (ii) All assets, debts and liabilities of GEL have been deemed transferred to and vested in the Company with effect from April 01, 2014.
 - (iii) GEL carried on the business for and behalf of the Company for the period from the appointed date to the effective date, in trust as per the Scheme.

and Loss of the Company.

(iii) In terms of the Scheme inter-company balances (payables, receivables, loans, advances, etc) between GEL and the Company as at appointed date have been cancelled.

II. Amalgamation of SIL with Vedanta:

- a) SIL was a wholly owned subsidiary of Vedanta, and through its overseas subsidiaries owns mines in Namibia, South Africa and Ireland. In accordance with the Scheme:
 - (i) SIL stands dissolved without winding up with effect from April 01, 2014, on the effective date.



VEDANTA LIMITED RR Donnelley ProFile hkrdoc1 11.6.19 HKR aquim0ma 24-Jun-2015 08:59 EST 942837 EX99_1 175 10 FORM 6-K SNG rupee10 HTM ESS 0

Page 1 of 2

We are VedantaCompany OverviewManagement OverviewStatutory ReportsFinancial StatementsStandalone

Notes

forming part of the financial statements as at and for the year ended March 31, 2015

- (ii) All assets, debts and liabilities of SIL have been deemed transferred to and vested in the Company with effect from April 01, 2014.
- (iii) SIL carried on the business for and behalf of the Company for the period from the appointed date to the effective date, in trust as per the Scheme.
- (iv) In accordance with the Scheme, SIL being a wholly owned subsidiary of Vedanta, no shares were issued and allotted by Vedanta.
- (b) The amalgamation has been accounted under the 'Pooling of Interests' method as envisaged in the Accounting Standard (AS)-14 on Accounting for Amalgamations, whereby:

- (i) In accordance with the Scheme, the assets, liabilities and reserves (excluding share premium) of SIL as at April 01, 2014 have been recorded at their book values. Further, equity share capital of SIL and investments in the equity shares of SIL has been eliminated.
- (ii) The operations of SIL during the year have been accounted for in the current year's Statement of Profit and Loss of the Company. The debit balance in Surplus in Statement of Profit and Loss of SIL as at April 01, 2014 ₹ 345.85 Crore has been included in Surplus in Statement of Profit and Loss of the Company.
- (iii) In terms of the Scheme inter-company balances (payables, receivables, loans, advances, etc) between SIL and the Company as at appointed date have been cancelled.

34 Employee benefits

The obligation for short term compensated absences is recognised on an undiscounted basis for the portion of accumulated leave which an employee can encash.

Defined contribution plan:

		(In Crore)
Particulars	2014-15	2013-14
Employer's contribution to provident fund and family pension fund	18.11	17.77
Employer's contribution to superannuation fund	6.88	8.42

The provident fund of the Iron Ore division is exempted under section 17 of Employees Provident Fund Act, 1952. Conditions for grant of exemption stipulates that the employer shall make good deficiency, if any, between the return guaranteed by the statute and actual earning of the Fund. Based on the Guidance Note from The Institute of Actuaries- Valuation of Interest Guarantees on Exempt Provident Funds under AS 15 (Revised 2005)- for actuarially ascertaining such interest liability, there is no interest shortfall that is required to be met by the Company as of March 31, 2015. Having regard to the assets of the Fund and the return on the investments, the Company does not expect any deficiency in the foreseeble future.

Defined benefit plan:

The disclosures regarding the Company's gratuity plan (funded) is as follows:

The employees' gratuity fund scheme (a defined benefit plan) is managed by Life Insurance Corporation of India (LIC) and ICICI Prudential Life Insurance Company Limited. The present value of obligation is determined based on actuarial valuation using projected unit credit method, which recognize each period of service as giving rise to additional unit of employee benefit entitlement and measures each unit separately to build up the final obligation.

Actuarial	assumptions
Particular	- 2



VEDANTA LIMITED FORM 6-K 942837 EX99_1 175 10*

HTM ESS 0C 24-Jun-2015 08:59 EST RR Donnelley ProFile hkrdoc1 11.6.19 HKR aquim0ma SNG

an	e	2	nf	2

Salary growth	5.25% - 7%	6% - 7%
Discount rate	7.8%	9.00%
Expected return on plan assets	8.3% - 9.25%	9.45%
Mortality table	IALM (2006-08)	IALM (2006-08)
Particular <u>s</u>	2014-15	((in Crore) 2013-14
Expenses recognised in the income		
statement		
Current service cost	6.14	6.09
Interest cost	7.00	6.19
Expected return on plan assets	(5.89)	(5.55)
Net actuarial (gains)/losses recognised in the		
year	4.98	3.85
Total (Gross of recoveries)	12.23	10.58



VEDANTA LIMITEDRR Donnelley ProFilehkrdoc1
11.6.19HKR pf_rend24-Jun-2015 05:25 EST942837 EX99_1 17660FORM 6-KSNGrupee10
rupee8HTM ESS00

Page 1 of 2

Vedanta Limited (formerly known as Sesa Sterlite Ltd. / Sesa Goa Ltd.)

Annual Report 2014-15

Notes

forming part of the financial statements as at and for the year ended March 31, 2015

Movement in present value of defined benefit obligation

		(₹ in Crore)
Particulars	2014-15	2013-14
Obligation at the beginning of the year	77.68	42.73
Add: Pursuant to Scheme of Amalgamation (Refer note no. 33 for current		
year and note no. 35 for previous year)	0.11	29.32
Current service cost	6.14	6.09
Interest cost	7.00	6.19
Actuarial loss on obligation	4.21	3.86
Benefits paid	(11.57)	(10.51)
Obligation at the end of the year	83.57	77.68

Movement in present value of plan assets

		(₹ in Crore)
Particulars	2014-15	2013-14
Fair value at the beginning of the year	66.02	36.30
Add: Pursuant to the Scheme of Amalgamation (Refer note no. 35)		22.30
Expected returns on plan assets	5.89	5.55
Contribution	11.27	12.37
Actuarial gains and (losses)	(0.77)	0.01
Benefits paid	<u>(11.57)</u>	(10.51)
Fair value at the end of the year	70.84	66.02

Amount recognised in the Balance Sheet					(₹ in Crore)
Particulars	2014-15	2013-14	2012-13	2011-12	2010-11
Present value of obligations at the end of the year	83.57	77.68	42.73	41.06	34.00
Less: Fair value of plan assets at the end of the year	<u>(70.84</u>)	(66.02)	(36.30)	(33.34)	(28.81)
Net liability recognised in the Balance Sheet	12.73	11.66	6.43	7.72	5.19
Experience adjustment on actuarial Gain/(Loss)					
Plan liabilities	26.84	12.64	1.05	0.79	3.28
Plan assets	14.86	19.25	0.22	1.03	(1.92)

Notes:

In the absence of detailed information regarding Plan assets which is funded with Life Insurance Corporation of India and ICICI Prudential Life Insurance Company Limited, the composition of each major category of plan assets, the percentage or amount for each category to the fair value of plan assets has not been disclosed.

The contribution expected to be made by the Company during the financial year 2015-16 is ₹ 6.73 Crore.

The estimate of future salary growth considered in the actuarial valuation, takes into account inflation, seniority, promotion and other relevant factors including supply and demand in the employment market. The above is certified by the actuary.

- a) The Scheme of Amalgamation and Arrangement amongst Sterlite Energy Limited ('SEL'), Sterlite Industries (India) Limited ('Sterlite'), Vedanta Aluminium Limited ('VAL'), Ekaterina Limited ('Ekaterina'), Madras Aluminium Company Limited ('Malco') and the Company (the "Scheme") had been sanctioned by the Honorable High Court of Madras and the Honorable High Court of Judicature of Bombay at Goa. The Scheme had been given effect to
- creditor and a shareholder have challenged the order of the High Court of Madras. The said petitions have not yet been admitted pending hearing.
- b) By way of Slump sale agreement dated August 19, 2013 between VAL and the Company, the power business consisting of 1,215 MW (9x135 MW) captive power plants situated at Jharsuguda and 300 MW co-generation facility (90MW operational and



 VEDANTA LIMITED
 RR Donnelley ProFile
 hkrdoc1 11.6.19
 HKR pf_rend
 24-Jun-2015 05:25 EST
 942837 EX99_1 176
 6*

 FORM 6-K
 SNG
 SNG
 rupee10 rupee10 rupee80
 HTM ESS
 OC

Page 2 of 2

in the year ended March 31, 2014. Subsequent to, the effectiveness of the Scheme, the Commissioner of income tax, Goa and the Ministry of Corporate Affairs have challenged the orders of the High Court of Judicature of Bombay at Goa by way of a Special Leave Petition before the Supreme Court. Further, a

210 MW under development) at Lanjigarh together with the assets and liabilities, has been purchased by the Company on a going concern basis at its carrying value at a consideration of ₹2,893 Crore. The said consideration was fully discharged by the Company during the year.



VEDANTA LIMITEDRR Donnelley ProFilehkrdoc1
11.6.19HKR aquim0ma24-Jun-2015 08:59 EST942837 EX99_1 1778FORM 6-KSNGrupee10
rupee8HTM ESS0

Page 1 of 2

We are VedantaCompany OverviewManagement OverviewStatutory ReportsFinancial StatementsStandalone

Notes

forming part of the financial statements as at and for the year ended March 31, 2015

- The Company entered into Joint venture agreement with Orissa Mining Corporation Limited (OMCL) and incorporated South West Orissa Bauxite Mining Private Limited (SWOBM) with equity contribution of ₹ 0.05 Crore in the ratio of 74 (the Company):26 (OMCL). SWOBM was incorporated on July 15, 2009 to carry on the business of raising and mining bauxite and alumina bearing ore from the bauxite mines in the State of Odisha. As per JV agreement dated October 05, 2004 and subsequent amendment thereto in 2009, the Company was to enter into raising contract agreement with OMCL, the lessee of Nivamgiri Mines to raise bauxite from said mines. Since Ministry of Environment & Forests (MoEF) has not granted approval for forest diversion, no mining activity has been undertaken and accordingly the raising contract agreement was not entered into.
- 37 The Company had entered into an EPC contract with SEPCO Electric Power Construction Corporation (SEPCO) for setting up 1,980 MW Independent Power Plant at Talwandi, Punjab. The said contract has been novated in the name of Talwandi Sabo Power Limited (TSPL) by virtue of a novation agreement dated

- November 17, 2009 between the Company, TSPL and SEPCO and all rights and obligations of the Company have been assigned to TSPL by virtue of the novation agreement. The Company has guaranteed to SEPCO to discharge TSPL's obligation, including right of recourse to the Company under the guarantee, in case of failure of TSPL to perform its obligations under the EPC contract.
- 38 The Company has subscribed to the memorandum of association of M/s Rampia Coal Mines and Energy Private Limited, a joint venture company incorporated in India under the Companies Act for the purpose of development of coal block. The Company had invested in 2.43 Crore equity shares of ₹ 1 each amounting to ₹ 2.43 Crore representing 17.39% of the total equity shares. During the current year provision of ₹ 2.43 Crore has been recognised in respect of such investment due to cancellation of coal blocks by the Supreme Court of India.

Following is the information pertaining to the Company's interest in the above jointly controlled entity as extracted from the financial information of the jointly controlled entity.

		(in Crore)
	As at	As at
Particulars	March 31, 2015	March 31, 2014
Assets	2.45	2.44
Liabilities	0.20	0.09
Equity contribution	2.43	2.43
Deficit in Statement of Profit and Loss	0.18	0.09

39 (i) Karnataka mining

Consequent to the clearance for resumption of iron ore mining operations at Karnataka by the Honourable Supreme Court of India (the "Supreme Court"), the Company had resumed mining operations with effect from December 28, 2013 but had to again suspend operations from July 31, 2014 due to the expiry of Temporary Working Permission. Subsequent thereto, on execution of Mining Lease Deed (ML) and Final Forest Clearance (FC) during the year, the Company has resumed mining operations in Karnataka on February 28, 2015.

(ii) Goa mining

a) The Honourable Supreme Court of India (the "Supreme Court") vide its judgment dated April 21, 2014 had lifted the ban on mining in the State of Goa, subject to certain conditions; including that no mining operations can be carried out until renewal/execution of mining and unallocated amounts to be appropriated to the State Government. In pursuance of the said judgement, the State Government of Goa has on October 1, 2014 announced the Goa Grant of Mining Leases Policy, 2014. The State Government has renewed the mining leases and the Company is in the process of obtaining other approvals/clearances. The Government of Goa has vide its order dated January 15, 2015 revoked its earlier order on temporary suspension of mining operations in the State of Goa. In view of the above developments, the Company expects to restart mining activities in Goa shortly.

b) In view of the Supreme Court judgment designating the State Government as owners of the ore and mine lessees entitled to reimbursement of the average cost of excavation and based on rules framed for auction of such ore, during the year inventories of carrying value of ₹295.25 Crore, which would have been disclosed as such and included in inventories as at



VEDANTA LIMITED RR Donnelley ProFile hkrdoc1 HKR aquim0ma 24-Jun-2015 08:59 EST 942837 EX99_1 177 8

FORM 6-K

SNG

TUPEE10

THAT ENTITLE IN THE ESS OC

Page 2 of 2

lease deeds by the State Government. It also directed that out of the sale proceeds of the e-auction of excavated ore, leaseholders to be paid average cost of excavation of iron ore, and the balance amounts are to be allocated amongst various affected stakeholders

March 31, 2014, have instead been disclosed as "Claims and other receivables" under the head "Short term loans and advances" as at March 31, 2015.



 VEDANTA LIMITED
 RR Donnelley ProFile
 hkrdoc1 11.6.19
 HKR pf_rend
 24-Jun-2015 05:25 EST
 942837 EX99_1 178
 12

 FORM 6-K
 SNG
 rupee8
 HTM ESS
 0

Page 1 of 1

Vedanta Limited (formerly known as Sesa Sterlite Ltd. / Sesa Goa Ltd.)

Annual Report 2014-15

Notes

forming part of the financial statements as at and for the year ended March 31, 2015

40 Disclosures under Section 22 of the Micro, Small and Medium Enterprises Development Act 2006

<u>Particu</u>	ılar <u>s</u>	As at March 31, 2015	(₹ in Crore) As at March 31, 2014
(i)	Principal amount remaining unpaid to any supplier as at the end of the accounting year	21.05	6.66
(ii)	Interest due thereon remaining unpaid to any supplier as at the end of the accounting year	_	_
(iii)	The amount of interest paid along with the amounts of the payment made to the supplier beyond the appointed day	_	_
(iv)	The amount of interest due and payable for the year	_	_
(v)	The amount of interest accrued and remaining unpaid at the end of the accounting year	_	_
(vi)	The amount of further interest due and payable even in the succeeding year, until such date when the interest dues as above are actually paid	_	

Dues to micro and small enterprises have been determined to the extent such parties have been identified on the basis of intimation received from the "suppliers" regarding their status under the Micro, Small and Medium Enterprises Development Act, 2006.

41 Imported and Indigenous materials consumed

	Year ended March 31, 2015		Year en March 31	
	(₹ in Crore)	%	(₹ in Crore)	<u>%</u>
Raw materials:				· <u> </u>
Imported	17,283.08	91.69	16,526.01	92.09
Indigenous	1,566.61	8.31	1,419.58	7.91
	18,849.69	100.00	17,945.59	100.00
Stores and spare parts:				
Imported	87.92	14.52	37.80	10.35
Indigenous	517.73	85.48	327.41	89.65
	605.65	100.00	365.21	100.00

42 CIF value of imports

		(₹ in Crore)
	Year ended	Year ended
	March 31, 2015	March 31, 2014
Raw materials (including in transit)	17,660.23	17,602.67
Components and spare parts (including in transit)	93.98	75.01
Fuel (including in transit)	1,312.33	1,091.37
Capital goods	11.30	31.39
Total	19,077.84	18,800.44



VEDANTA LIMITEDRR Donnelley ProFilehkrdoc1
11.6.19HKR aquim0ma24-Jun-2015 08:59 EST942837 EX99_1 17914FORM 6-KSNGrupee10
rupee8HTM ESS0

Page 1 of 1

We are VedantaCompany OverviewManagement OverviewStatutory ReportsFinancial StatementsStandalone

Notes

forming part of the financial statements as at and for the year ended March 31, 2015

43 Expenditure in foreign currency

	Year ended March 31, 2015	(T in Crore) Year ended March 31, 2014
Interest	273.54	488.80
Professional and consultation fees	16.42	10.62
Services related to fixed assets	21.10	97.44
Foreign travel, subscription, etc.	3.04	2.34
Technical service charges	2.51	3.34
Long-term incentive scheme	67.24	76.86
Incidental damages to ASARCO	8.45	47.25
Demurrage	0.15	_
Ocean freight	25.32	33.37
Others	40.75	28.54
Total	458.52	788.56

44 Earnings in foreign currency

	Year ended <u>March 31, 2015</u>	(₹ in Crore) Year ended March 31, 2014
Export of goods calculated on FOB basis	14,423.80	12,685.96
Service fees	2.35	2.11
Others (ADS reimbursement from CITI)	3.03	7.15
Total	14,429.18	12,695.22

45 Particulars of dividend paid to non-resident shareholders in foreign currency

		Year ended	Year ended
		March 31, 2015	March 31, 2014
Nur	nber of Shareholders	4	4
a)	Number of Shares held	1,764,165,424	_
	2014-15 (Interim)- (₹ in Crore)	308.73	_
b)	Number of Shares held	1,691,621,175	
	2013-14 (Final)- (₹ in Crore)	296.03	_
c)	Number of Shares held		1,628,741,709
	2013-14 (Interim)- (₹ in Crore)	_	244.31
d)	Number of Shares held		479,113,619
	2012-13 (Final)- (₹ in Crore)	-	4.79
e)	Number of Shares held		1,671,144,924
	2012-13 (Interim)-(₹ in Crore)@		200.54

@ paid by erstwhile Sterlite.



 VEDANTA LIMITED
 RR Donnelley ProFile
 hkrdoc1 11.6.19
 HKR pf_rend
 24-Jun-2015 05:25 EST
 942837 EX99_1 180
 9

 FORM 6-K
 SNG
 rupee10 rupee8
 HTM ESS
 00

Page 1 of 2

Vedanta Limited (formerly known as Sesa Sterlite Ltd. / Sesa Goa Ltd.)

Annual Report 2014-15

Notes

forming part of the financial statements as at and for the year ended March 31, 2015

The Company has incurred an amount of ₹25.50 Crore towards Corporate Social Responsibility as per Section 135 of the Companies Act, 2013 and is grouped in the financial statements as mentioned below:

<u>Particulars</u>	₹ in Crore
General expenses (Refer note no. 29)	23.98
Salaries and wages (Refer note no. 27)	1.21
Capital work-in-progress (Refer note no. 12)	0.31
Total	25.50

47 A) Contingent liabilities

			As at	((in Crore) As at
(a)	Dienu	tedliabilities in appeal:	March 31, 2015	March 31, 2014
(u)	(i)	Income tax demands principally in respect of depreciation consequent to block assessment, disallowance of short term capital loss, disallowance of commission on sales paid to non resident, Section 14A, demurrage, Section 10B deduction and		
		additional depreciation on plant and machinery.	1,209.63	1,347.49
	(ii)	Sales tax demands relating to tax on Freight and Entry Tax on imported goods	687.20	498.46
	(iii)	Excise duty relating to disputes in respect of dutiability and availing of cenvat credit on certain capital goods and other inputs.	160.42	154.32
	(iv)	Service tax demands for certain services rendered	39.83	25.95
	(v)	Custom duty relating to differential export duty on export shipments	36.79	14.04
	(vi)	FERA/FEMA matters relating to disputes in respect of certain investments into the Company	59.90	59.90
	(vii)	Forest development tax levied by Government of Karnataka	297.80	297.80
	(viii)	Cess on transportation of ore, coal and coke levied by Government of Goa under the Goa Rural and Development and Welfare Cess Act, 2000 (Goa Act	100.20	107.22
	(i)	29 of 2000)	109.38	107.33
	(ix) (x)	Royalty demand in Karnataka Other matters principally related to Building Cess under Building and Construction Workers (RECS)	12.11	12.11
		Act, 1996 and corresponding Welfare Cess Act, 1996	11.07	10.63
(b)	princi	s against the Company not acknowledged as debts pally related to commercial and employment contracts, ng charges, dead rent on deemed mining leases and		
	royalt		400.93	249.29

- (c) Estimated cost of variation in copper and precious metals quantity due to adjustments done based on metal contents as per laboratory assessments pending receipt of final invoice amounts to ₹ 46.13 Crore (Previous year ₹ 37.28 Crore).
- (d) Shenzhen Shandong Nuclear Power Construction Co. Limited ('SSNP')

under the contract. The Bombay High Court initially dismissed their petition, but on a further appeal by SSNP, the Division Bench of the Bombay High Court directed the Company to deposit a bank guarantee for an amount of ₹ 187.00 Crore as a security, being a prima facie representation of the claim, until arbitration proceedings are completed. The Company has deposited a



942837 EX99 1 180 **VEDANTA LIMITED** RR Donnelley ProFile 24-Jun-2015 05:25 EST hkrdoc1 11.6.19 HKR pf_rend

SNG

HTM ESS

subsequent to terminating the EPC contract invoked arbitration as per the contract alleging non-payment of their dues towards construction of a 210 MW co-generation power plant for refinery expansion project, and filed a claim of ₹ 1,553.00 Crore. Based on the assessment, the Company had booked the liability for ₹ 174.00 Crore in earlier years and continues to defend the balance claim. The Company is defending the claim and has filed a counter claim of ₹ 2,458.00 Crore for delays caused for which SSNP is responsible. SSNP has also filed a petition under Section 9 of the Arbitration and Conciliation Act, 1996 before the Bombay High Court praying for interim relief seeking restrain order on encashment of Advance Bank Guarantee (ABG), injunction from disposing or creating third party right over Plant & Machinery (P&M) at the project site and security for the amount due

FORM 6-K

bank guarantee of equivalent amount to the satisfaction of the Prothonotary, Bombay High Court. Moreover, the SSNP's Application under Section 31(6) of Arbitration Act for Interim Award of ₹ 202.00 Crore was also disallowed by the majority bench of the tribunal as pre-mature and unjustified. Management is of the opinion that this claim is not valid under the terms of the contract with SSNP and it is unlikely that SSNP can legally sustain the claim and accordingly, no provision is considered necessary.

(e) Future cash flows in respect of the above, if any, is determinable only on receipt of judgement/decisions pending with relevant authorities. The Company does not expect the outcome of matters stated above to have a material adverse effect on the Company's financials conditions, result of operations or cash flows.



VEDANTA LIMITEDRR Donnelley ProFilehkrdoc1 11.6.19HKR aquim0ma24-Jun-2015 08:59 EST942837 EX99_1 18110FORM 6-KSNGrupee8HTM ESS0

Page 1 of 2

We are VedantaCompany OverviewManagement OverviewStatutory ReportsFinancial StatementsStandalone

Notes

forming part of the financial statements as at and for the year ended March 31, 2015

B) Capital and other commitments

	As at March 31, 2015	(₹ in Crore) As at March 31, 2014
(a) Capital commitments		
Estimated amount of contracts remaining to be executed on Capital account and not provided for (net of advances).	3,238.80	3,774.57
(b) Uncalled liability on shares and other investment commitments	1,627.37	1,669.94
(c) Other commitments		
(i) The Company has given corporate guarantees to banks/ financial institutions on behalf of subsidiaries/ associates [Refer note no. 49 (xi)(h)]	7,717.98	9,234.44
(ii) Export obligations against the import licenses taken for import of capital goods under the Export Promotion Capital Goods Scheme and advance license scheme for import of raw material	10,337.03	13,547.72
(iii) Customs duty bonds	175.95	2,426.58
(iii) Custollis duty collus	175.75	2, 120.50

- (d) Power Division of the Company has signed a long term power purchase agreement (PPA) with Gridco Limited for supply of 25% of power generated from the power station with additional right to purchase power at 5%/7% at variable cost as per the conditions referred to in PPA. The PPA has a tenure of twenty five years.
- In an appeal filed by the Company against the C) closure order of the Tuticorin Copper smelter by Tamilnadu Pollution Control Board ("TNPCB"), the appellate authority National Green Tribunal ("NGT") passed an interim order on May 31, 2013 allowing the copper smelter to recommence operations and appointed an Expert Committee to submit a report on the plant operations. Post the interim order, the plant recommenced operations on June 23, 2013. The Expert Committee submitted a report on the operations of the plant stating that the plant's emission were within prescribed standards and based on this report, NGT ruled on July 15, 2013 that the copper smelter could continue its operations. NGT vide its final judgment dated August 08, 2013 made its interim order dated May 31, 2013 absolute and allowed the copper smelter to continue its operation subject to it implementing all recommendations and suggestions given by Expert Committee for better functioning of the copper smelter in a time bound manner. The Company has implemented all of the recommendations and the copper smelter has been operating normally. TNPCB has filed appeals against the interim and final orders of the NGT before the Supreme Court of India, which are pending as on date.
- D) i) Lanjigarh project Niyamgiri mining lease: In respect of the Niyamgiri mining lease of the Company, the Honourable Supreme Court in its order dated April 18, 2013

is required to be made available to the Company. The Company is also considering sourcing of bauxite from alternate sources to support the existing and the expanded refinery operations. The Company is also pursuing with Government of Odisha and Ministry of Mines, Government of India for securing bauxite to refinery in terms of MOU with GOO.

ii) Expansion of Alumina Refinery:

Environment Clearance (EC) process has gone ahead with a favorable Public Hearing, and Expert Appraisal Committee, in its meeting held on January 9, 2015, has recommended the project for EC subject to Stage-I forestry clearance for the Gramya Jungle Jogya land which is under pursuance. Pending the same, the expansion project continues to be on hold.

Both the above matters are critical to the planned operations of the aluminium division of the Company and, if government approvals are not obtained timely, could adversely impact its performance, although significant steps have been taken during the year by management for procuring bauxite from alternate mines/ sources.

E) The Central Excise Department had, in June 2010, alleged violation of Advance license conditions



 VEDANTA LIMITED
 RR Donnelley ProFile
 hkrdoc1 11.6.19
 HKR aquim0ma
 24-Jun-2015 08:59 EST
 942837 EX99_1 181
 10

SNG

Page 2 of 2

HTM ESS

directed the Government of Odisha ("GOO") to place any unresolved issues and claims of the local communities under the Forest Right Act and Rules before the Gram Sabha. The GOO completed the process of conducting Gram Sabha meetings in 12 villages and submitted its report on the proceedings to the Ministry of Environment and Forests ("MOEF"). Further the MOEF based on the report submitted by the GOO rejected the grant of stage II forest clearance for the Niyamgiri project of Orissa Mining Corporation Limited, which is one of the sources of supply of bauxite to the alumina refinery at Lanjigarh. In terms of the Memorandum of Understanding with the GOO (through OMC), 150 million tonnes of bauxite

FORM 6-K

for the period 2005-09 on the Company. Show cause notice in this regard has been served on the Company. The Company has filed a writ petition to quash the Show Cause Notice on recoveries / further proceedings from the Honourable Madras High Court, Madurai Bench in this matter. The Company has also been legally advised that the alleged charges are not legally sustainable and there is no financial liability on the Company.

F) Except as described above, there are no pending litigations which the Company believes could reasonably be expected to have a material adverse effect on the results of operations, cash flow or the financial position of the Company.

 Ξ

FORM 6-K

SNG

48

Vedanta Limited (formerly known as Sesa Sterlite Ltd. / Sesa Goa Ltd.) Vedanta Limited (formerly known as Sesa Sterlite Ltd. / Sesa Goa Ltd.) Ses of Vedanta Limited (formerly known as Sesa Sterlite Ltd. / Sesa Goa Ltd.) Property of Vedanta Limited (formerly known as Sesa Sterlite Ltd. / Sesa Goa Ltd.)

Segment Information as per Accounting Standard 17 on Segment Reporting for the year ended March 31, 2015

Annual Report 2014-15

(in Crore)

Information about Primary Business Segments

J

										1000		0 1 10 0		01.00		and the second second
328 10	320.40	I	I			1 74	I	218 73	305.46	26 44	I	81 09	14.94	0 10	I	than depreciation
1,504./9	1,011.6/			2.39	8.05	46.83	34.30	422.54	263.43	80.02	95.5/	/6/.33	468.04	185.46	142.28	Depreciation & Amortisation
867.81	577.75	1	I	6.98	4.84	2.80	30.34	107.65	10.70	43.15	80.14	518.78	367.72	188.45	84.01	Capital Expenditure
49,810.86	44,476.53	ı	l	44,511.84	39,534.90	188.39	194.23	772.88	403.92	239.32	297.85	2,033.79	1,818.25	2,064.64	2,227.38	Total Liabilities
44,511.84	39,534.90	I	I	44,511.84	39,534.90	I	I	I	I	I	I	I	I	I	I	Liabilities
																Unallocated Corporate
5,299.02	4,941.63		1		1	188.39	194.23	772.88	403.92	239.32	297.85	2,033.79	1,818.25	2,064.64	2,227.38	Segment Liabilities
83,489.68	78,534.40			34,426.09	29,916.33	1,365.41	1,385.91	8,157.30	7,901.93	1,873.74	1,851.99	30,850.71	30,871.24	6,816.43	6,607.00	Total Assets
34,426.09	29,916.33			34,426.09	29,916.33											Unallocated Corporate Assets
49,063.59	48,618.07		1	1	1	1,365.41	1,385.91	8,157.30	7,901.93	1,873.74	1,851.99	30,850.71	30,871.24	6,816.43	6,607.00	Segment Assets
																Other Information
1,076.09	1,927.20			(145.03)	(1,755.90)	48.83	321.31	250.29	154.58	(388.21)	(216.84)	437.03	1,701.91	873.18	1,722.14	Net Profit/(Loss)
130.88	2.43	1	I	ı	ı	1	1	1	2.43	64.04	ı	66.84	I	ı	ı	less: Exceptional items
(2,147.74)	40.27		1	(2,147.74)	40.27	1	1		1		1		1	1	I	Deferred Tax)
																less: Income Tax (including
1,817.06	2,008.86		I		2,008.86		1		1				I	1	I	Add: Other Income
3,564.96	3,655.93	1	1		3,655.93	I	1	1	1	1	1	1	I	1	I	less: Finance costs
807.13	3,616.97	ı	ı		(68.56)	48.83	321.31	250.29	157.01	(324.17)	(216.84)	503.87	1,701.91	873.18	1,722.14	Operating Profit/(Loss)
544.87	68.56				68.56		1		1		1		1		1	Expenses
																Unallocated Corporate
1,352.00	3,685.53	1	I		I	48.83	321.31	250.29	157.01	(324.17)	(216.84)	503.87	1,701.91	873.18	1,722.14	Segment Result
																Results
28,377.60	32,372.84	(568.81)	(686.37)			2,178.25	2,295.71	2,735.20	2,383.71	25.29	266.95	7,546.97	9,094.71	16,460.70	19,018.13	Fotal Revenue
1,549.54	1,810.47	Ι	I			92.11	132.25	1		1		580.47	591.39	876.96	1,086.83	on Sales
																less: Excise Duty recovered
29,927.14	34,183.31	(568.81)	(686.37)		I	2,270.36	2,427.96	2,735.20	2,383.71	25.29	266.95	8,127.44	9,686.10	17,337.66	20,104.96	Gross Turnover
		(568.81)	(686.37)		1	542.12	566.15	7.37	107.54	19.32	12.68		1		1	Inter Segment Revenue
29,927.14	34,183.31					1,728.24	1,861.81	2,727.83	2,276.17	5.97	254.27	8,127.44	9,686.10	17,337.66	20,104.96	External Revenue
																Revenue
Year	Year	Year	Year	Year	Year	Year	Year	Year	Year	Year	Year	Year	Year	Year	Year	Particulars Particulars
Previous	Current	Previous	Current	Previous	Current	Previous	Current	Previous	Current	Previous	Current	Previous	Current	Previous	Current	
I OTAL		Eliminations	Elimin	Unallocated	Unall	Others	10	Power	F6	Iron Ore	Iron	Aluminium	Alum	Copper	Cob	

- consist of manufacturing of alumina and various aluminium products (d) Power which consists of power excluding captive power but including power system. The main business segments are (a) Copper which consist of manufacturing of copper cathode, continuous cast copper rod, anode slime including Segments have been identified and reported taking into account, the nature of risks and returns, the organisation structure and the internal reporting from purchased concentrate and manufacturing of precious metal from anode slime, sulphuric acid, phosphoric acid (b) Iron ore (c) Aluminium which facilities predominantly engaged in generation and sale of commercial power and (e) Other business segment which comprise of pig iron and metallurgical
- assets and liabilities that cannot be allocated between the segments are shown as unallocated corporate assets and unallocated corporate liabilities Segment Revenue, Results, Assets and Liabilities include the respective amounts identifiable to each of the segments and amount allocated on a reasonable basis. Unallocated expenditure consist of common expenditure incurred for all the segments and expenses incurred at corporate level. The respectively.



VEDANTA LIMITEDRR Donnelley ProFilehkrdoc1 11.8.19HKR aquim0ma24-Jun-2015 08:59 EST942837 EX99_1 1839*FORM 6-KSNGrupee8HTM ESSOC

Page 1 of 2

We are VedantaCompany OverviewManagement OverviewStatutory ReportsFinancial StatementsStatementsStandalone

Notes

forming part of the financial statements as at and for the year ended March 31, 2015

II) Information about secondary segment

		(₹ in Crore)
Geographical Segment	Current Year	Previous Year
Revenue by geographical segment		
India	18,070.99	15,378.77
Outside India	14,301.85	12,998.83
Total	32,372.84	28,377.60
Carrying amount of segment assets		
India	48,618.07	49,063.59
Outside India	_	_
Total	48,618.07	49,063.59
Segment capital expenditure		
India	572.91	860.83
Outside India	_	_
Total	572.91	860.83

Reconciliation between segment revenue and enterprise revenue

Particulars	Current Year	(₹ in Crore) Previous Year
Segment revenue (net of excise duty)		
- Iron Ore	266.95	25.29
- Copper	19,018.13	16,460.70
- Aluminium	9,094.71	7,546.97
- Power	2,383.71	2,735.20
- Others	2,295.71	2,178.25
- Inter Segment Revenue	(686.37)	(568.81)
Total segment revenue	32,372.84	28,377.60
Enterprise revenue		
Revenue from operations (net)	32,502.41	28,536.53
Less: Other operating revenues	(129.57)	(158.93)
Total segment revenue	32,372.84	28,377.60

49 Related Party disclosures

List of related parties and relationships

A) Entities controlling the Company (Holding Companies)

Volcan Investments Limited (Ultimate Holding Company)

Intermediate Holding Company

Finsider International Company Limited

Richter Holdings Limited

Twin Star Holdings Limited

Vedanta Resources Cyprus Limited

Vedanta Resources Finance Limited

B) Fellow Subsidiaries (with whom transactions have taken place)

Konkola Copper Mines Plc

Sterlite Grid Limited

Sterlite Iron and Steel Company Limited

Sterlite Technologies Limited

The Madras Aluminium Company Limited ²

C) Associates

Gaurav Overseas Private Limited

Raykal Aluminium Company Private Limited

RoshSkor Township (Proprietary) Limited



VEDANTA LIMITEDRR Donnelley ProFilehkrdoc1 11.6.19HKR aquim0ma24-Jun-2015 08:59 EST942837 EX99_1 1839*FORM 6-KSNGrupee8HTM ESS OC

Page 2 of 2

Vedanta Resources Holdings Limited

Vedanta Resources Plc

Welter Trading Limited

Westglobe Limited

Chairman Emeritus Mr. Anil Agarwal D) Subsidiaries

Amica Guesthouse (Proprietary) Limited

Bharat Aluminium Company Limited

Black Mountain Mining (Proprietary) Limited

Bloom Fountain Limited

Cairn Energy Australia Pty Limited#



VEDANTA LIMITED RR Donnelley ProFile 24-Jun-2015 05:26 EST 942837 EX99 1 184 hkrdoc1 11.6.19 HKR pf_rend FORM 6-K SNG HTM ESS

Vedanta Limited (formerly known as Sesa Sterlite Ltd. / Sesa Goa Ltd.)

Annual Report 2014-15

Notes

forming part of the financial statements as at and for the year ended March 31, 2015

Cairn Energy Cambay B.V.3#

Cairn Energy Discovery Limited#

Cairn Energy Gujarat B.V.3#

Cairn Energy Gujarat Block 1 Limited#

Cairn Energy Holdings Limited#

Cairn Energy Hydrocarbons Limited#

Cairn Energy India Pty Limited#

Cairn Energy India West B.V. 3#

Cairn Energy Netherlands Holdings B.V. 3#

Cairn Exploration (No. 2) Limited#

Cairn Exploration (No. 7) Limited[#]

Cairn Exploration (No. 6) Limited#

Cairn India Holdings Limited#

Cairn India Limited#

Cairn Lanka Private Limited#

Cairn South Africa Proprietary Limited#

CEH Australia Limited1#

CIG Mauritius Holdings Private Limited#

CIG Mauritius Private Limited#

Copper Mines of Tasmania Pty Limited

Fujairah Gold FZC

Goa Energy Limited*

Hindustan Zinc Limited

Killoran Lisheen Finance Limited

Killoran Lisheen Mining Limited

Lakomasko B.V.

Lisheen Milling Limited

Malco Energy Limited (formerly Vedanta

Aluminium Limited)

Maritime Ventures Private Limited

Monte Cello B.V. (MCBV)

Namzinc (Proprietary) Limited

Paradip Multi Cargo Berth Private Limited

Pecvest 17 Proprietary Limited

Rosh Pinah Health Care (Proprietary) Limited

Sesa Mining Corporation Limited

Thalanga Copper Mines Pty Limited

THL Zinc Holding B.V.

THL Zinc Limited

THL Zinc Namibia Holdings (Proprietary) Limited

THL Zinc Ventures Limited

Twin Star Energy Holdings Limited Twin Star Mauritius Holdings Limited

Vedanta Exploration Ireland Limited

Vedanta Lisheen Holdings Limited (formerly

Vedanta Lisheen Finance Limited) Vedanta Lisheen Mining Limited

Vizag General Cargo Berth Private Limited

Western Cluster Limited

Cairn Energy Investments Australia Pty Limited@#

Wessington Investments Pty Limited@# Sydney Oil Company Pty Limited@# Cairn Exploration (No.4) Limited@#

Cairn Petroleum India Limited@# Cairn Energy India Holdings B.V.@#

Cairn Energy Group Holdings B.V.@#

Cairn Energy Gujarat Holding B.V.@# Cairn Energy India West Holdings B.V.@#

Cairn Energy Cambay Holding B.V.@#

CEH Australia Pty Limited@#

Cairn Energy Asia Pty Limited@#

E) Key Management Personnel

Mr. Navin Agarwal

Mr. Tarun Jain

Mr. Thomas Albanese (w.e.f. April 1, 2014)

Mr. D. D. Jalan (w.e.f. April 1, 2014)

Mr. M. S. Mehta (upto March 31, 2014)

Mr. P. K. Mukherjee (upto March 31, 2014)

Mr. Amit Pradhan (resigned w.e.f. August 18, 2013)

Relatives of Key Management Personnel F)

> Mr. Dwarka Prasad Agarwal (Father of Mr. Navin Agarwal)



 VEDANTA LIMITED
 RR Donnelley ProFile
 hkrdoc1 11.8.19
 HKR pf_rend
 24-Jun-2015 05:26 EST
 942837 EX99_1 184
 5*

 FORM 6-K
 SNG
 HTM ESS
 OC

Page 2 of 2

Sesa Resources Limited

Skorpion Mining Company (Proprietary) Limited

Skorpion Zinc (Proprietary) Limited

Sterlite (USA) Inc.

Sterlite Infra Limited*

Sterlite Infraventures Limited

Sterlite Ports Limited

Talwandi Sabo Power Limited

Mr. Naivaidya Agarwal (Son of Mr. Navin Agarwal)

G) Others

Anil Agarwal Foundation Trust

Vedanta Foundation

Sesa Community Development Foundation

Rampia Coal Mines & Energy Private Limited

(Jointly controlled entity)

Goa Maritime Private Limited (Jointly controlled entity)

- 1 Dissolved during the year
- 2 Fellow Subsidiary upto August 17, 2014
- 3 Deregistered during the year
- Ceases to be a related party w.e.f. April 01, 2014 pursuant to the Scheme of Amalgamation (Refer note no. 33)
- ② Dissolved during the previous year
- # Subsidiary w.e.f. August 26, 2013 (Associate for remaining period in previous year)



																																					Ш				200G m@ap	yc NCS	 =D6)				Ш
						LI	MI	TI	ED						RR	Do	nne	elle	y F	ro	File)	hkr 11.0	doc 6.19	1				ıqι	uim(Oma		2	24-,	Jun	-20	15 ()8:5	9 ES	ST	942	837	EX		1 18	35	<u>9*</u> 0C
<u>F(</u>)R	N	16	ò-ŀ	<u> </u>																						SN	lG													rupee8				IM ES	SS (1 of 2	<u>0C</u>
a) Loans given during the year	(XII) Iransactions during the year		h) Corporate guarantee given	g) Investments	iii) Short-term borrowings	ii) Other current liabilities	ı) ç	f) Current liabilities	e) Material on loan on returnable		d) Share Application Money			(xi) Balances as at year end	(x) Material on loan received during the vear				(vii) Guarantees given					f) Donation	e) (Recovery of) / reimbursement		 d) Management Consultancy Services including representative 		b) Remuneration/Sitting Fees	expenses/(recovery)	(iv) Receiving of services		a) Purchase of goods	endit	_		commission b) Dividend income		(i) Rendering of service	Income:		H) Transactions / Ralances with related parties	forming part of the financial statements as at and for the year ended March 31, 2015	Notes	ige	We are Vedanta	
I		75.00	115.00		ı	182.17	I	I		I	2.09	3	I		I	I		I		630 51	I	I		(100)	0.65)	30.61		I	I	140.68		ı	I		1	2.35			I		Holding Companies Current Previous Year Year	3alances	ements a				
I		21,073.89	115.00	:	I	216.91	I	I		1	1.00	1	I			I		50	115.00	18/1 20	ı	4.48		(0:00)	(0 00)	30.47		I	l	165.64		1	I		1	2.08			ı		ompanies Previous Year	with rela	s at and				
0.00	0.00	1	I	6.35	1	I	I	I		I	13./0	6.75	15.10		I	I		ı		I	0.05	I		(0,00)	(3.88)	ı		I	I	I			124.62		1	}	4.15 0.14		080.02	(8/ (2	Fellow Subsidiaries Current Previous Year Year	ited parti	for the ye				
I		I	I	6.35	1	0.33	17.66	I			24.93	8.05	29.06			I	(0.00)	(0.28)	1.5.7	14 37	2	I		- (0.07)	(5 59)	I		I	l			:	517 64		1	:	3.67 0.14	ì	5//./0	577 70	sidiaries Previous Year	Ď	ar ended				
303.31	205 01	I	7,580.81	25,881.11	7.52	25.05	0.01	2.4/	3	I	102.30	157.98	696.60		6.44	8.91		0.01	12 784 03	0.10	1.96	1.47			(201.45)	(14.24)		(101.18)	1	(73.44)		42.77	378.64		200.00		1.446.21	ì	3,341.69	2 541 60	Subsidiaries Current Prev Year Ye		March 3				
0,033.30	((55 50	I	9,097.27	22,209.59	ı	2,912.84	59.90	ı		105.97	92./1	6,666.08	288.94			I	(0.00)	(0.08)	9 070 08	0.07	3	I		(10)	(107 34)	(30.30)		(96.68)		(104.60)		40.36	1 520 55		1	-,001.07	1 061 07		1,164.60	1 164 60	liaries Previous Year		1, 2015				
I		I	I	200.81	ı	I	I	I		I	I	I	I		I	I		I		I	ı	I		I	l	ı		I	I	I		ı	I		I	I			I		Associates Current Prev				ļ		
I		I	I	200.71	ı	I	I	I		I	I	I	I			I		I		1	I	I		I	l	I		I	I			I	I		1	1	728 24		I		ious					Company Overview	
I		I	I	I	I	I	I	I			I	I	I		I	I		ı		I	I	I		ı	l	I		I	40.54			I	I		1	ı			I		Key Management Personnel Current Previou Year Year					×	
I		1	I	I	I	I	I	I		1	ı	1	I			I		I		0.04	2	I		I		I		I	43.36			1	I		1	I			I		Ø I					Management Review	
I		I	I	I	I	I	I	I		I	I	I	I		l	I		I		I	I	I		I	l	I		I	0.07	I		1	I		I	I			I	ı	Relatives of Key Management Personnel Current Previou Year Year					ement	
I		1	I	I	I	I	I	I		I	I	I	I			I		I		1	I	I		I	l	I		I	0.03			1	I		I	I			I		2 I					¥ &	
I		I	22.17	1	I	I	I	I		1	0.00	9	I		I	I					I	I		3.66	I	I		I	I			I	I		1	ı	1 1		I		Others Current Prev				٠	Statutory Reports	
				2.43 26			I	I			0.00	3	I						22 17 13		I			6.30		I		1					I						,		žious .				I		
303.33		75.00		26,088.27				2.4/)	I			711.70		6.44	8.91						1.47		3.66	(207.98)	16.37		(101.18)	40.61	67.24		42.77			200.00	2.35	21.52 1.446.35	<u>}</u>	4,228.31	1	Total Current P Year				Standalone	Financial Statements	
0,033.30	((55 50	21,073.89	9,234.44	22,419.08	1	3,130.08	77.56	I		105.97	110.72	6,674.13	318.00		l	1	(0:0)	(0.36)	9 207 25	108 76	2	4.48		6.30	(112 93)	0.17		(96.68)	43.39	61.04		40.36	2 038 19		1	2.08	98.58 1 289 45	}	1,742.30	1 742 20	(Tin Crore) tal Previous Year				lone	cial ents	



9_1 185 9* HTM ESS 0C Page 2 of 2 VEDANTA LIMITED FORM 6-K 942837 EX99_1 185 24-Jun-2015 08:59 EST RR Donnelley ProFile hkrdoc1 11.6.19 HKR aquim0ma SNG

					Pag	ge	2 0	12
	XIII) Pa	h D	g)	Ð	e)	<u>a</u>	c	b)
	xiii) raymeni (rrevious year, rutchase) for/of Power business from Malco Energy Limited (earlier Vedanta Aluminium Limited)	h) Preference shares redeemed	Allottment of shares	Long-term borrowings repaid during the year	Short-term borrowings repaid during the year	Investments made during the year	Advances given/(received) during the year	b) Loans repaid during the year
	I	I	I	I	I	1	1.61	I
	I	ı		324.02	I	1	1.08	I
	I	ı	I	I	I	I	(11.15)	1.38
	I	ı	1	l	I	1	(32.41)	25.42
	2,893.00 2,893.00	3,000.00	73.01	I	15.79	862.28	69.87	7.19
183	2,893.00	I	1	I		2,218.44	92.71	I
	I	I	1	Ι	I	0.10	I	I
	I	I		Ι	I	1		I
	I	I	1	I	I	I	I	I
	I	I		Ι	l			I
	l	I		Ι	I	l	I	I
	l	I	1	I	I			I
	I	I	I		I		0.00	I
	I	I	I	I		I	0.00	I
	2,893.00 2,893.00	3,000.00	73.01	I	15.79	862.38	60.33	8.57
	2,893.00	I	1	324.02	I	2,218.44	61.38	25.42



 VEDANTA LIMITED
 RR Donnelley ProFile
 hkrdoc1 11.6.19
 HKR pf_rend
 24-Jun-2015 05:26 EST
 942837 EX99_1 186
 10

 FORM 6-K
 SNG
 rupee8
 HTM ESS
 0

Page 1 of 1

Vedanta Limited (formerly known as Sesa Sterlite Ltd. / Sesa Goa Ltd.)

Annual Report 2014-15

Notes

forming part of the financial statements as at and for the year ended March 31, 2015

.				(₹ in Crore)
		respect of transactions/ balances with related parties	Current Year	Previous Year
Inco		C		
(i)		enue from operations	2 272 42	906.25
		irah Gold FZC	2,372.43	896.25
		lite Technologies Limited	686.62 978.10	577.70
		rat Aluminium Company Limited		232.57
		co Energy Limited (earlier Vedanta Aluminium Limited)	110.03	30.22
		Energy Limited [^]	90.96	4.63
		dustan Zinc Limited	80.86	0.82
		ng General Cargo Berth Private Limited	0.27	0.11
	Sesa	Mining Coproration Limited		0.11
			4,228.31	1,742.30
(ii)	Ren	dering of service		
	a)	Interest and guarantee commission		
		Malco Energy Limited (earlier Vedanta Aluminium Limited)	_	92.89
		Talwandi Sabo Power Limited	14.39	_
		Sterlite Iron and Steel Company Limited	0.74	2.49
		Sterlite Ports Limited	0.01	_
		Sterlite Infraventures Limited	0.05	
		Vizag General Cargo Berth Private Limited	1.44	1.49
		Sterlite Technologies Limited	3.41	1.18
		Sesa Resources Limited	0.89	_
		Fujairah Gold FZC	0.59	0.53
			21.52	98.58
	b)	Dividend income		
	0)	Hindustan Zinc Limited	1,042.40	850.38
		Sterlite Technologies Limited	0.14	0.14
		Cairn India Limited (Subsidiary)	403.81	210.69
		Cairn India Limited (Sassiatary) Cairn India Limited (Associate)		228.24
		Culti India Elimica (18550ciaco)	1,446.35	1,289.45
	`		1,440.55	1,209.43
	c)	Outsourcing service fees	2.25	2.00
		Vedanta Resources Plc	2.35	2.08
			2.35	2.08
	d)	Other non operating income		
		Malco Energy Limited (earlier Vedanta Aluminium Limited)	200.00	
			200.00	_
Expe	enditu	ire:		
(iii)		chases		
(111)	a)	Purchase of goods		
	ω)	Malco Energy Limited (earlier Vedanta Aluminium Limited)	_	868.19
		Copper Mines of Tasmania Pty Limited	4.56	561.99
		Konkola Copper Mines Plc	117.72	516.45
		Hindustan Zinc Limited		83.08
		Sesa Resources Limited	8.66	2.61
		Bharat Aluminium Company Limited	350.91	1.43
		Maritime Ventures Private Limited	10.23	1.82
		Sterlite Technologies Limited	6.90	1.32
		Sesa Mining Coproration Limited	3.79	0.65
		Vizag General Cargo Berth Private Limited	<u> </u>	1.54
		Fujairah Gold FZC	0.49	(0.77)
		1 ujunun Oliu 1 ZC		
			503.26	2,038.19



VEDANTA LIMITEDRR Donnelley ProFilehkrdoc1
11.6.19HKR aquim0ma24-Jun-2015 08:59 EST942837 EX99_1 18711*FORM 6-KSNGrupee10
rupee80HTM ESSOC

Page 1 of 2

We are VedantaCompany OverviewManagement OverviewStatutory ReviewFinancial StatementsStandalone

Notes

forming part of the financial statements as at and for the year ended March 31, 2015

sclo		respect of transactions/ balances with related parties	Current Year	(T in Crore Previous Yea
	b)	Power Charges		
		Malco Energy Limited (earlier Vedanta Aluminium		
		Limited)	42.77	27.4
		Goa Energy Limited [^]	_	12.9
			42.77	40.3
v)		eiving of services		
	a)	Long-term Incentive Plan expenses/(recovery)		
		Vedanta Resources Plc	140.68	165.6
		Hindustan Zinc Limited	(45.35)	(60.7
		Bharat Aluminium Company Limited	(22.92)	(26.7
		Copper Mines of Tasmania Pty Limited	` <u> </u>	(1.2
		Talwandi Sabo Power Limited	(2.67)	(2.0
		Malco Energy Limited (earlier Vedanta Aluminium	()	
		Limited)	(1.10)	(1.1
		Fujairah Gold FZC	— (1110 <i>)</i>	(1.1
		Skorpian Zinc (Pty) Limited	_	(2.2
		Black Mountain Mining (Pty) Limited		(3.8
		Vedanta Lisheen Holdings Limited	<u></u>	(3.7
		Cairn India Limited	(0.56)	(0.6
		Vizag General Cargo Berth Private Limited	, ,	
		Vizag General Cargo Bertii Private Limited	(0.84)	(1.0
			67.24	61.0
	b)	Remuneration/Sitting Fees#		
		Mr. Navin Agarwal	17.52	17.2
		Mr. M. S. Mehta	_	5.9
		Mr. P. K. Mukherjee	_	4.5
		Mr. Thomas Albanese	6.41	
		Mr. Amit Pradhan	_	1.0
		Mr. D. D. Jalan	5.20	4.5
		Mr. Tarun Jain	11.41	10.1
		Mr. Naivaidya Agarwal	0.07	0.0
			40.61	43.3
	c)	Allocation of Corporate Expenses		
	-,	Hindustan Zinc Limited	(62.12)	(58.7
		Bharat Aluminium Company Limited	(38.12)	(37.1
		Malco Energy Limited (earlier Vedanta Aluminium	(30.12)	(37.1
		Limited)	(0.94)	(0.8
		Limited)	(101.18)	
	1\	M (C) 1(C) 1 1 1	(101.16)	(96.6
	d)	Management Consultancy Services including representative		
		office fees	20.71	20
		Vedanta Resources Plc	30.61	30.4
		Hindustan Zinc Limited	(8.68)	(18.5
		Malco Energy Limited (earlier Vedanta Aluminium		
		Limited)	(5.40)	_
			(5.40) (0.16)	(11.7
		Limited)		
	e)	Limited) Bharat Aluminium Company Limited	(0.16)	
	e)	Limited) Bharat Aluminium Company Limited (Recovery of) / Reimbursement to /for other expenses	(0.16)	0.1
	e)	Limited) Bharat Aluminium Company Limited (Recovery of) / Reimbursement to /for other expenses Bharat Aluminium Company Limited	(0.16) 16.37 (170.09)	(73.6
	e)	Limited) Bharat Aluminium Company Limited (Recovery of) / Reimbursement to /for other expenses Bharat Aluminium Company Limited Hindustan Zinc Limited	(0.16)	(73.6
	e)	Limited) Bharat Aluminium Company Limited (Recovery of) / Reimbursement to /for other expenses Bharat Aluminium Company Limited Hindustan Zinc Limited Malco Energy Limited (earlier Vedanta Aluminium	(170.09) (15.12)	(11.7 0.1 (73.6 (37.1
	e)	Limited) Bharat Aluminium Company Limited (Recovery of) / Reimbursement to /for other expenses Bharat Aluminium Company Limited Hindustan Zinc Limited	(0.16) 16.37 (170.09)	(73.6



VEDANTA LIMITED 24-Jun-2015 08:59 EST **942837 EX99_1 187** 11* RR Donnelley ProFile hkrdoc1 11.6.19 HKR aquim0ma HTM ESS 00 Page 2 of 2 FORM 6-K SNG Sesa Resources Limited 2.24 4.48 Sesa Mining Corporation Limited Bloom Fountain Limited (0.06) (0.01) 0.56 Western Cluster Limited (0.06)(0.28)Sterlite Technologies Limited (0.16)



 VEDANTA LIMITED
 RR Donnelley ProFile
 11.6.19
 HKR pf_rend
 24-Jun-2015 05:26 EST
 942837 EX99_1 188
 8*

 FORM 6-K
 SNG
 rupee10 rupee10 rupee80
 HTM ESS
 OC

Page 1 of 1

Vedanta Limited (formerly known as Sesa Sterlite Ltd. / Sesa Goa Ltd.)

Annual Report 2014-15

Notes

forming part of the financial statements as at and for the year ended March 31, 2015

uic iii	iancia	is statements as at and for the year ended water 31, 2013		
Disclo	sure ir	respect of transactions/ balances with related parties	Current Year	(₹ in Crore) Previous Year
Discio	suit ii	Sterlite Iron And Steel Company Limited	Current rear	(0.01)
		Copper Mines of Tasmania Pty Limited	(0.21)	(0.36)
		Fujairah Gold FZC	(0.51)	(0.40)
		Black Mountain Mining (Pty) Limited	(1.11)	(1.32)
		Cairn India Limited	(3.56)	(1.36)
		Talwandi Sabo Power Limited	(8.72)	(7.06)
		Vizag General Cargo Berth Private Limited	(2.23)	(3.59)
		Paradip Multi Cargo Berth Private Limited (Previous year ₹ 48.593)	_	0.00
		Sterlite Ports Limited	(0.01)	(0.03)
		Sterlite Infraventures Limited	(0.01)	(0.02)
		Sterlite Grid Limited	(0.19)	(0.39)
		Maritime Ventures Private Limited	0.01	0.03
		Namzinc (Pty) Limited	(0.03)	(0.07)
		Vedanta Lisheen Holdings Limited	(0.01)	(0.02)
			(207.98)	(112.93)
	f)	Donation		
	1)	Vedanta Foundation	1.44	1.55
		Sesa Community Development Foundation	2.22	4.75
		~ · · · · · · · · · · · · · · · · · · ·	3.66	6.30
	g)	Interest and guarantee commission		0.00
	5)	Vedanta Resources Holdings Limited		4.48
		Sesa Resources Limited	1.47	—
		Sesa Resources Emilied	1.47	4.48
	h)	Other evenences	1.4/	4.40
	h)	Other expenses Bharat Aluminium Company Limited	1.96	
		Vizag General Cargo Berth Private Limited (₹33,088) (Previous	1.90	_
		year ₹ Nil)	0.00	_
		Sterlite Technologies Limited	0.05	_
		Sterne Technologies Emilieu	2.01	 -
(v)	Tron	sfer of Assets	2.01	
(v)		lite Technologies Limited		0.06
		dustan Zinc Limited		0.00
		rat Aluminium Company Limited [Previous year ₹ (27,187)]	0.09	(0.00)
		tern Cluster Limited	0.01	(0.00)
		P. K. Mukherjee		0.04
		- ,,,	0.10	0.17
(vi)	Divi	dend paid	0.10	0.17
(11)		n Star Holdings Limited	470.09	407.32
		ider International Company Limited	140.52	64.24
		Madras Aluminium Company Limited	140.32	14.37
		tglobe Limited	15.52	7.09
		ter Trading Limited	13.38	5.74
			639.51	498.76
(vii)	Gua	rantees given	000101	120170
(111)		vandi Sabo Private Limited	12,784.03	5,089.63
		lite Infra Limited^		3,395.64
		g General Cargo Berth Private Limited	_	522.24
		per Mines of Tasmania Pty Limited		59.71
		tern Cluster Limited	_	2.86
		can Investments Limited	_	115.00
		pia Coal Mines & Energy Private Limited	_	22.17
			12,784.03	9,207.25
			12,.01.00	



VEDANTA LIMITED RR Donnelley ProFile 24-Jun-2015 08:59 EST hkrdoc1 11.6.19 HKR aquim0ma 942837 EX99_1 189 FORM 6-K 00 SNG rupee8

HTM ESS 00 Page 1 of 1

Company Overview Management Statutory Financial Review Reports We are Vedanta Statements Standalone

Notes

forming part of the financial statements as at and for the year ended March 31, 2015

Discio	sure in respect of transactions/ balances with related parties	Current Year	(T in Crore) Previous Year
	Purchase/ (Sales) of Fixed Assets		
	Vizag General Cargo Berth Private Limited		(0.07)
	Fujairah Gold FZC	_	(0.01
	Black Mountain Mining (Pty) Limited	0.01	_
	Sterlite Technologies Limited	_	(0.28)
		0.01	(0.36
(ix)	Material on loan given on returnable basis during the year		
()	Bharat Aluminium Company Limited	8.91	_
		8.91	<u> </u>
(17)	Material on loop returned during the year	0.71	
(x)	Material on loan returned during the year Bharat Aluminium Company Limited	6.11	
	Bharat Aluminum Company Limited	6.44	
		6.44	
(xi)	Balances as at year end		
	a) Trade Receivables		-10 -0
	Fujairah Gold FZC	615.71	218.50
	Bharat Aluminium Company Limited	65.78	64.62
	Sterlite Technologies Limited	15.10	29.06
	Goa Energy Limited^		3.20
	Vizag General Cargo Berth Private Limited	0.02	_
	Sesa Resources Limited	3.83	1.66
	Hindustan Zinc Limited	5.35	0.86
	Sesa Mining Corporation Limited		0.10
	Copper Mines of Tasmania Pty Limited	5.91	
		711.70	318.00
	b) Loans		
	Sterlite Infra Limited^	_	6,193.16
	Talwandi Sabo Power Limited	_	393.66
	Sterlite Ports Limited	2.75	2.61
	Sterlite Infraventures Limited	2.22	1.54
	Sesa Resources Limited	153.01	75.11
	Sterlite Iron and Steel Company Limited	6.75	8.05
		164.73	6,674.13
	c) Advances		
	Sterlite Infra Limited^	_	0.22
	Talwandi Sabo Power Limited	0.56	1.99
	Sesa Resources Limited	2.04	2.04
	Bharat Aluminium Company Limited	5.78	53.92
	Sterlite Iron and Steel Company Limited	11.47	10.47
	Hindustan Zinc Limited	10.55	17.61
	Malco Energy Limited (earlier Vedanta Aluminium Limited)	135.67	14.82
	Konkola Copper Mines Plc	1.87	12.62
	Sterlite Ports Limited	0.35	0.09
	Sterlite Technologies Limited	0.26	1.76
	Sterlite Infraventures Limited	0.19	0.15
	Volcan Investments Limited	2.69	1.08
	Paradip Multi Cargo Berth Private Limited	4.42	0.81
	Sesa Mining Corporation Limited	2.07	0.75
	Vizag General Cargo Berth Private Limited	0.36	0.21
	Sterlite Grid Limited Cairn India Limited	0.18 0.13	0.08 0.07



 VEDANTA LIMITED
 RR Donnelley ProFile
 hkrdoc1 11.6.19
 HKR pf_rend
 24-Jun-2015 05:26 EST
 942837 EX99_1 190
 9

 FORM 6-K
 SNG
 rupee10 rupee8
 HTM ESS
 0

Page 1 of 1

Vedanta Limited (formerly known as Sesa Sterlite Ltd. / Sesa Goa Ltd.)

Annual Report 2014-15

Notes

forming part of the consolidated financial statements as at and for the year ended March 31, 2015

sure ir	respect of transactions/ balances with related parties	Current Year	(T in Crore Previous Year
,,,,,,,,,,,,,,,,,,,,,,,,,,,,,,,,,,,,,,,	Black Mountain Mining (Pty) Limited	0.22	0.0
	Copper Mines of Tasmania Pty Limited (Previous year ₹ 10,000)	0.22	0.0
	Western Cluster Limited	0.02	0.0
	Sesa Community Development Foundation (₹ 5,195) (Previous year	0.02	
	₹ Nil)	0.00	
	Anil Agarwal Foundation Trust (₹ 8,000) (Previous year ₹ Nil)	0.00	
	Namzinc (Pty) Limited (Previous year ₹ 19,841)	0.02	0.0
	Vedanta Foundation (₹ 8,000) (Previous year ₹ 8,000)	0.00	0.0
	Fujairah Gold FZC (₹ 18,763) (Previous year ₹ Nil)	0.00	0.0
	1 djanan Gold 12e (* 16,765) (11evious year * 1vii)	178.85	118.
-1/	Chana Annii addan Manasa Dan ii na Alladan and	1/0.03	110.
d)	Share Application Money Pending Allotment		22.4
	Goa Energy Limited^	_	32.9
	Bloom Fountain Limited		56.2
	Vizag General Cargo Berth Private Limited		16.3
			105.9
	Non-current Portion of the (b), (c) and (d) above	_	6,692.
	Current Portion of the (b), (c) and (d) above	343.58	206.
	Total	343.58	6,898.
e)	Material on loan on returnable basis		
0)	Bharat Aluminium Company Limited	2.47	
	Bharat Attanimam Company Emited	2.47	
0		2.47	
f)	Current liabilities		
	i) Trade payables		5 0
	Thalanga Copper Mines Pty Limited	_	59.
	Fujairah Gold FZC		0.
	Malco Energy Limited (earlier Vedanta Aluminium Limited) (0.00	
	₹40,376) (Previous year ₹Nil)	0.00	_
	Black Mountain Mining (Pty) Limited	0.01	
	Konkola Copper Mines Plc		17.
		0.01	77.
	ii) Other current liabilities		
	Malco Energy Limited (earlier Vedanta Aluminium Limited)	_	2,907.
	Vedanta Resources Plc	182.17	216.
	Bharat Aluminium Company Limited	24.63	4.
	Talwandi Sabo Power Limited	_	0.
	Maritime Ventures Private Limited	0.17	0.
	Sterlite Technologies Limited	_	0.
	Western Cluster Limited	0.01	_
	Sesa Resources Limited	0.24	_
		207.22	3,130.
	iii) Short-term borrowings		
	Sesa Resources Limited	7.52	_
	Sesa Resources Emitted		-
		7.52	
g)	Investments	11 027 27	11.007
	Cairn India Limited	11,927.26	11,927.
	Malco Energy Limited (earlier Vedanta Aluminium Limited)	116.11	3,016.
	Talwandi Sabo Power Limited	3,206.61	2,500.
	Sesa Resources Limited	1,713.24	1,713.
	Hindustan Zinc Limited	1,101.50	1,101.
	Bloom Fountain Limited	1,126.34	1,029.
	Bharat Aluminium Company Limited	553.18	553.



VEDANTA LIMITEDRR Donnelley ProFilehkrdoc1 11.6.19HKR aquim0ma24-Jun-2015 08:59 EST942837 EX99_1 19112*FORM 6-KSNGrupee10 rupee10 rupee10 rupee80HTM ESS OC

Page 1 of 1

We are VedantaCompany OverviewManagement OverviewStatutory ReviewFinancial StatementsStandalone

Notes

forming part of the consolidated financial statements as at and for the year ended March 31, 2015

tile co.	1150114	ated intalieur statements as at and for the year effect fraction 51, 2015		
Disale	acura ir	a respect of transactions/ balances with related parties	Comment Veen	(T in Crore)
Discio	Jsure II	n respect of transactions/ balances with related parties Monte Cello B.V.	Current Year 204.23	Previous Year 204.23
		Raykal Aluminium Company Private Limited	204.23	204.23
		Vizag General Cargo Berth Private Limited	182.11	150.01
		Goa Energy Limited [^]	102.11	14.06
		Sterlite Technologies Limited (Net of Provision for diminution of	_	14.00
		₹ 4.50 Crore)	6.35	6.35
		Rampia Coal Mines & Energy Private Limited (Net of Provision for	0.33	0.33
		diminution of ₹ 2.43 Crore in current year)		2.43
		Sterlite Infraventures Limited	0.13	0.13
		Sterlite Infra Limited [^]	0.13	0.15
		Sterlite (USA) Inc. [Current year ₹ Nil (Net of Provision for		0.03
		diminution of ₹42.77 in current year)] (Previous year ₹42.77)		0.00
		Sterlite Ports Limited	0.05	0.00
		Paradip Multi Cargo Berth Private Limited	0.03	0.03
		Gauray Overseas Limited	0.01	0.01
		THL Zinc B.V.	2,518.19	
		THL Zinc Ventures Ltd		
		THE ZINC VEHILIES LIU	3,232.15	22 410 00
			26,088.27	22,419.08
	h)	Corporate guarantee given		- 000 ca
		Talwandi Sabo Private Limited	6,975.74	5,089.63
		Sterlite Infra Limited^		3,395.64
		Vizag General Cargo Berth Private Limited	522.24	522.24
		Copper Mines Tasmania Pty Limited	29.14	33.98
		Thalanga copper mines Pty Limited	22.39	25.73
		Western Cluster Limited	31.30	30.05
		Volcan Investments Limited	115.00	115.00
		Rampia Coal Mines & Energy Private Limited	22.17	22.17
			7,717.98	9,234.44
	i)	Corporate guarantee taken		
		Vedanta Resources Plc	75.00	21,073.89
			75.00	21,073.89
(xii)	Tran	sactions during the year		
()	a)	Loans given during the year		
		Sterlite Infra Limited^	_	6,193.16
		Talwandi Sabo Power Limited*	300.00	393.66
		Sterlite Ports Limited	0.14	2.61
		Sterlite Infraventures Limited	0.68	1.54
		Sesa Resources Limited	85.09	64.61
		Sterlite Iron and Steel Company Limited	0.08	_
		The second secon	385.99	6,655,58
	b)	Loans Repaid during the year	003.77	0,055.50
	U)	Sesa Resources Limited	7.19	
		Sterlite Iron and Steel Company Limited	1.38	25.42
		Sternic from and Steer Company Emilied		
			8.57	25.42
	c)	Advances given/(received) during the year		0.05
		Sterlite Infra Limited^		0.22
		Talwandi Sabo Power Limited	(1.43)	1.99
		Sesa Resources Limited		2.04
		Bharat Aluminium Company Limited	(48.14)	53.92
		Sterlite Iron and Steel Company Limited	1.00	(46.87)
		Hindustan Zinc Limited	(7.06)	17.61
		Malco Energy Limited (earlier Vedanta Aluminium Limited)	120.85	14.82



VEDANTA LIMITEDRR Donnelley ProFilehkrdoc1
11.6.19HKR pf_rend24-Jun-2015 05:26 EST942837 EX99_1 1927FORM 6-KSNGrupee10
rupee8HTM ESS0

Page 1 of 1

Vedanta Limited (formerly known as Sesa Sterlite Ltd. / Sesa Goa Ltd.)

Annual Report 2014-15

Notes

forming part of the consolidated financial statements as at and for the year ended March 31, 2015

	n respect of transactions/ balances with related parties	Current Year	Previous Y
	Konkola Copper Mines Plc	(10.75)	12.
	Sterlite Ports Limited	0.26	0.
	Sterlite Technologies Limited	(1.50)	1
	Sterlite Infraventures Limited	0.04	0
	Volcan Investments Limited	1.61	1
	Paradip Multi Cargo Berth Private Limited	3.61 1.32	0.
	Sesa Mining Corporation Limited	0.15	0
	Vizag General Cargo Berth Private Limited Sterlite Grid Limited	0.15	0
	Cairn India Limited	0.06	0
		0.19	0
	Black Mountain Mining (Pty) Limited Conner Mines of Teamonic Pty Limited (Previous year)	0.19	U
	Copper Mines of Tasmania Pty Limited (Previous year ₹ 10,000)	_	0.
	Sesa Community Development Foundation (₹ 5,195) (Previous year ₹ Nil)	0.00	_
	Anil Agarwal Foundation Trust (₹ 8,000) (Previous year ₹ Nil)	0.00	_
	Vedanta Foundation (Previous year ₹ 8,000)	_	0
	Namzinc (Pty) Limited (Previous year ₹ 19,841)	0.02	0
	Fujairah Gold FZC (₹ 18,763) (Previous year ₹ Nil)	0.00	-
	Sesa Community Development Foundation (Previous year ₹ 5,195)	_	0
	, ,	60.33	61
d)	Investments made during the year		-
α,	Talwandi Sabo Power Limited *	706.61	2,099
	Vizag General Cargo Berth Private Limited	15.30	_,0),
	Malco Energy Limited (earlier Vedanta Aluminium	10.00	
	Limited)	100.00	
	Gauray Overseas Limited	0.10	_
	Bloom Fountain Limited	40.37	118
		862.38	2,218
e)	Short-term borrowings repaid during the year		
•)	Sesa Resources Limited@	15.79	_
f)	Long-term borrowings repaid during the year	101/	
1)	Vedanta Resources Holdings Limited	_	324
g)	Allotment of shares		321.
6)	Bloom Fountain Limited	56.21	_
	Vizag General Cargo Berth Private Limited	16.80	_
	Vizug General Cargo Berai i iivate Emitted	73.01	
		,,,,,	
h)	Preference shares redeemed		
h)	Preference shares redeemed Malco Energy Limited (earlier Vedanta Aluminium		
h)	Preference shares redeemed Malco Energy Limited (earlier Vedanta Aluminium Limited)	3,000.00	_
) Payr	Malco Energy Limited (earlier Vedanta Aluminium	3,000.00 2,893.00	2,893

[@] Borrowing repaid pertains to the borrowing devolved pursuant to Scheme of Amalgamation with GEL (Refer note no. 33)

[^] Ceases to be related party pursuant to the Scheme of Amalgamation (Refer note no. 33)

[#] As the liabilities for defined benefit plan i.e. gratuity are provided on actuarial basis for the Company as a whole, the amounts pertaining to key management personnel are not included above.

^{*} Pursuant to Board of Directors approval, the Company converted existing unsecured loan of ₹ 693.66 Crore (Previous year ₹ 2,099.95 Crore) and interest of ₹ 12.95 Crore (Previous year ₹ Nil) into equity investment.



VEDANTA LIMITEDRR Donnelley ProFilehkrdoc1
11.6.19HKR aquim0ma24-Jun-2015 08:59 EST942837 EX99_1 19313FORM 6-KSNGrupee8HTM ESS0

Page 1 of 2

We are VedantaCompany OverviewManagement OverviewStatutory ReportsFinancial StatementsStatementsStandalone

Notes

forming part of the financial statements as at and for the year ended March 31, 2015

50 In Accordance with Clause 32 of Listing Agreement, Advance(s) in the nature of Loan is/are as under: (As Certified by the Management)

a) Loans and advances in the nature of Loans

Name of the Company	Relationship	Balance as at March 31, 2015	Maximum Amount Outstanding during the year	Interest rate ²	(₹ in Crore) Balance as at March 31, 2014
Talwandi Sabo Power Limited	Wholly owned				
	Subsidiary	_	693.66	9.6%	393.66
Sterlite Infra Limited ¹	Wholly owned				
	Subsidiary		_	0.0%	6,193.16
Sterlite Ports Limited	Wholly owned				
	Subsidiary	2.75	2.75	9.6%	2.61
Sterlite Infraventures Limited	Wholly owned				
	Subsidiary	2.22	2.22	9.6%	1.54
Sterlite Iron and Steel Company					
Limited	Fellow Subsidiary	6.75	8.09	10.0%	8.05
Sesa Resources Limited	Wholly owned				
	Subsidiary	153.01	153.01	8.5%	_

- 1 Ceases to be related party pursuant to the Scheme of Amalgamation (Refer note no. 33)
- 2 Except Sterlite Iron and Steel Company Limited, all the loans were interest free till March 31, 2014. Pursuant to Companies Act, 2013 interest has been charged on all new transactions.
 - (b) None of the loanee have made, per se, investment in the shares of the Company.
 - (c) Investments made by Sterlite Ports Limited in Maritime Ventures Private Limited 10,000 equity shares.
 - (d) The above loans and advances to subsidiary fall under the category of loans and advances in the nature of loans where there is no repayment schedule and are repayable on demand except loan to Sterlite Iron and Steel Company Limited which is repayable on May 12, 2015.
 - e) As per the Company's policy, loan to employees are not considered in (a) above.

51 Disclosure on financial and derivatives instruments:

a) Derivative contracts entered into by the Company and outstanding as at Balance Sheet date:

(i) To hedge currency risks and interest related risks, the Company has entered into various derivatives contracts. The category wise break up of amount outstanding as at Balance Sheet date is given below:

		(₹ in Crore)
	As at	As at
Particulars	March 31, 2015	March 31, 2014
Forex forward cover (buy)	9,517.09	10,810.89
Forex forward cover (sell)	3,452.70	
Currency swap	-	_
Interest rate swap	180.74	703.88
Total	13,150.53	11,514.77

(ii) For hedging commodity related risks, category wise break up is given below:



VEDANTA LIMITED FORM 6-K **9_1 193** 13* HTM ESS 0C Page 2 of 2 24-Jun-2015 08:59 EST 942837 EX99_1 193 RR Donnelley ProFile hkrdoc1 11.6.19 HKR aquim0ma rupee8 SNG

	(C in As at March 31, 2015 As at March 31, 20		(₹ in Crore)	
<u>Particulars</u>	Purchases	Sales	Purchases	Sales
Forwards / Futures				
Copper (MT)	62,925	52,775	90,725	85,625
Gold (Oz)	11,722	54,831	62,478	133,243
Silver (Oz)	23,290	588,730	603,152	1,197,822
Aluminium (MT)	75	35,350	_	22,750

All derivative and Financial instruments acquired by the Company are for hedging purposes only. b)



 VEDANTA LIMITED
 RR Donnelley ProFile
 11.6.19
 HKR pf_rend
 24-Jun-2015 05:26 EST
 942837 EX99_1 194
 7'

 FORM 6-K
 SNG
 rupee8
 HTM ESS
 00

Page 1 of 1

Vedanta Limited (formerly known as Sesa Sterlite Ltd. / Sesa Goa Ltd.)

Annual Report 2014-15

Notes

forming part of the financial statements as at and for the year ended March 31, 2015

c) Unhedged foreign currency exposure is as under:-

	As at	(₹ in Crore) As at
Particulars	As at March 31, 2015	As at March 31, 2014
Payable	4,117.24	4,321.85
FCCB's	<u> </u>	2,068.40
Foreign currency loan	2,232.04	3,668.24
Receivable	56.91	39.42
Bank Balance		0.02

- The Company considers its investment in and loans to subsidiaries as strategic and long term in nature and accordingly, in the view of the management, any decline in the value of such long term investments in subsidiaries is considered as temporary in nature and hence no provision for dimunition in value is considered necessary.
- 53 Previous year's figures have been regrouped/reclassified wherever necessary to conform with the current year's classification / disclosure.
- Consequent to the effectiveness of the Schemes of Amalgamation (Refer note no. 33), the current year's figures are not comparable with the previous year's figures.

For and on behalf of Board of Directors

Navin Agarwal
Executive Chairman

D. D. JalanWhole Time Director & Chief Financial Officer

Place: Mumbai Date: April 29, 2015 Thomas Albanese Chief Executive Officer

Rajiv Choubey Company Secretary



VEDANTA LIMITED FORM 6-K 9_1 195 8* HTM ESS 0C Page 1 of 1 942837 EX99_1 195 24-Jun-2015 06:03 EST RR Donnelley ProFile hkrdoc1 11.6.19 HKR valdj0ma START PAGE SNG

Consolidated Financial Statements

Financial Statements	
Independent Auditors' Report	194
Balance Sheet	200
Statement of Profit and Loss	201
Cash Flow Statement	202
Notes	204
Salient features of Financial Statement of Subsidiaries/Associated/Joint Ventures	260



 VEDANTA LIMITED
 RR Donnelley ProFile
 hkrdoc1 11.6.19
 HKR pf_rend
 24-Jun-2015 05:27 EST
 942837 EX99_1 196
 6

 FORM 6-K
 SNG
 rupee10
 HTM ESS
 00

Page 1 of 2

Vedanta Limited (formerly known as Sesa Sterlite Ltd. / Sesa Goa Ltd.)

Annual Report 2014-15

Independent Auditors' Report

TO THE MEMBERS OF VEDANTA LIMITED (formerly known as Sesa Sterlite Limited / Sesa Goa Limited)

Report on the Consolidated Financial Statements

We have audited the accompanying consolidated financial statements of VEDANTA LIMITED (formerly known as Sesa Sterlite Limited / Sesa Goa Limited) (hereinafter referred to as "the Holding Company") and its subsidiaries (the Holding Company and its subsidiaries together referred to as "the Group"), its associates and jointly controlled entities, which comprise the Consolidated Balance Sheet as at March 31, 2015, the Consolidated Statement of Profit and Loss, the Consolidated Cash Flow Statement for the year then ended, and a summary of the significant accounting policies and other explanatory information (hereinafter referred to as the "consolidated financial statements").

Management's Responsibility for the Consolidated Financial Statements

The Holding Company's Board of Directors is responsible for the preparation of these consolidated financial statements in terms of the requirements of the Companies Act, 2013 (hereinafter referred to as "the Act") that give a true and fair view of the consolidated financial position, consolidated financial performance and consolidated cash flows of the Group including its associates and jointly controlled entities in accordance with the accounting principles generally accepted in India, including the Accounting Standards specified under Section 133 of the Act, read with Rule 7 of the Companies (Accounts) Rules, 2014. The respective Board of Directors of the companies included in the Group and its associates and jointly controlled entities are responsible for the maintenance of adequate accounting records in accordance with the provisions of the Act for safeguarding the assets of the Group and its associates and jointly controlled entities and for preventing and detecting frauds and other irregularities; the selection and application of appropriate accounting policies; making judgments and estimates that are reasonable and prudent; and design, implementation and maintenance of adequate internal financial controls, that were operating effectively for ensuring the accuracy and completeness of the accounting records, relevant to the preparation and presentation of the consolidated financial statements that give a true and fair view and are free from material misstatement, whether due to fraud or error, which have been used for the purpose of preparation of the consolidated financial statements by the Directors of the Holding Company, as aforesaid.

Auditors' Responsibility

Our responsibility is to express an opinion on these consolidated financial statements based on our audit. misstatement of the consolidated financial statements, whether due to fraud or error. In making those risk assessments, the auditor considers internal financial control relevant to the Holding Company's preparation of the consolidated financial statements that give a true and fair view in order to design audit procedures that are appropriate in the circumstances, but not for the purpose of expressing an opinion on whether the Holding Company has in place an adequate internal financial controls system over financial reporting and the operating effectiveness of such controls. An audit also includes evaluating the appropriateness of the accounting policies used and the reasonableness of the accounting estimates made by the Holding Company's Board of Directors, as well as evaluating the overall presentation of the consolidated financial statements.

We believe that the audit evidence obtained by us and the audit evidence obtained by the other auditors in terms of their reports referred to sub paragraph (a) in the Other Matters paragraph below, is sufficient and appropriate to provide a basis for our audit opinion on the consolidated financial statements.

Opinion

In our opinion and to the best of our information and according to the explanations given to us, and based on the consideration of the reports of the other auditors on the financial statements / financial information / consolidated financial statements of the subsidiaries, jointly controlled entities and associates referred to below in the Other Matters paragraph, the aforesaid consolidated financial statements give the information required by the Act in the manner so required and give a true and fair view in conformity with the accounting principles generally accepted in India, of the consolidated state of affairs of the Group, its associates and jointly controlled entities as at March 31, 2015, and their consolidated loss and their consolidated cash flows for the year ended on that date.

Other Matters

a)

- (i) We did not audit the financial statements / financial information of forty three subsidiaries, whose financial statements / financial information reflect total assets (net) of ₹48,746.86 Crore as at March 31, 2015, total revenues of ₹24,243.12 Crore and net cash outflows amounting to ₹133.88 Crore for the year ended on that date, as considered in the consolidated financial statements.
 - (ii) The consolidated financial statements also include the Group's share of net profit of ₹4.09 Crore for the year ended March 31, 2015, as considered in the consolidated financial statements, in respect of three associate companies, whose financial statements / financial information have not been audited by us.



VEDANTA LIMITED RR Donnelley ProFile 11.6.19 HKR pf_rend 24-Jun-2015 05:27 EST 942837 EX99_1 196

SNG

Page 2 of 2

While conducting the audit, we have taken into account the provisions of the Act, the accounting and auditing standards and matters which are required to be included in the audit report under the provisions of the Act and the Rules made thereunder.

FORM 6-K

We conducted our audit in accordance with the Standards on Auditing specified under Section 143(10) of the Act. Those Standards require that we comply with ethical requirements and plan and perform the audit to obtain reasonable assurance about whether the consolidated financial statements are free from material misstatement.

An audit involves performing procedures to obtain audit evidence about the amounts and the disclosures in the consolidated financial statements. The procedures selected depend on the auditor's judgment, including the assessment of the risks of material

(iii) The consolidated financial statements also include the financial statements of two jointly controlled entities, whose financial statements reflect total assets (net) of ₹0.95 Crore as at March 31, 2015, total revenues of ₹2.35 Crore and net cash inflows amounting to ₹0.02 Crore for the year ended on that date, as considered in the consolidated financial statements whose financial statements / financial information have not been audited by us.

These financial statements / financial information of the subsidiaries, associates and jointly controlled entities as stated in (i) to (iii) above have been audited by other auditors whose reports have been furnished to us by the Management and our opinion on the consolidated financial statements, in so far as it relates to the amounts and disclosures included in respect of these subsidiaries, associates and jointly controlled entities, and our report in terms of sub sections (3) and (11) of Section 143 of the Act, in so far as it relates to the aforesaid subsidiaries, associates and jointly controlled entities, is based solely on the reports of the other auditors.



VEDANTA LIMITED RR Donnelley ProFile hkrdoc1 11.6.19 HKR aquim0ma 24-Jun-2015 08:59 EST 942837 EX99_1 197 11 FORM 6-K

Page 1 of 2

We are Vedanta

- Company Overview
- Management Review
- Statutory Reports

Financial
Statements
Consolidated

- b) The consolidated financial statements also contain the unaudited financial information in respect of:
 - (i) one jointly controlled entity, whose unaudited financial information reflect total assets of ₹ 0.04
 Crore as at March 31, 2015, and total revenues of ₹ Nil for the year ended on that date, as considered in the consolidated financial statements.
 - (ii) one unincorporated joint venture, not operated by a subsidiary company, whose unaudited financial information reflect total assets of ₹ 244.69 Crore as at March 31, 2015, and loss before tax of ₹ 118.27 Crore for the year ended on that date, as considered in the consolidated financial statements as is reported by the other auditor of the subsidiary.

The above mentioned unaudited financial information of the jointly controlled entity as stated in (b) (i) have been furnished to us, and the unaudited financial information in respect of the unincorporated joint venture as stated in (b) (ii) has been furnished to the other auditor by the Management, and our opinion on the consolidated financial statements, in so far as it relates to the amounts and disclosures included in respect of the above mentioned jointly controlled entity and the unincorporated joint venture, and our report in terms of sub sections (3) and (11) of Section 143 of the Act, in so far as it relates to the aforesaid jointly controlled entity and the unincorporated joint venture, is based solely on such unaudited financial information. In our opinion and according to the information and explanations given to us by the Management, the financial information is not material to the Group.

Our opinion on the consolidated financial statements and our report on the Other Legal and Regulatory Requirements below, is not modified in respect of the above matters with regard to our reliance on the work done and the reliance on the reports of the other auditors and the financial information certified by the Management.

Report on Other Legal and Regulatory Requirements

- As required by the Companies (Auditor's Report) Order, 2015 ("the Order"), issued by the Central Government of India in terms of Sub Section 11 of Section 143 of the Act, based on the comments in the auditors' reports of the Holding Company, the subsidiary companies, jointly controlled entities and associate companies incorporated in India, to the extent reported by the statutory auditors of such companies, we give in the Annexure a statement on the matters specified in paragraphs 3 and 4 of the Order, to the extent applicable.
- 2. As required by Section 143(3) of the Act, we report to the extent applicable, that:

- (b) In our opinion, proper books of account as required by law relating to the preparation of aforesaid consolidated financial statements have been kept by the Company so far as it appears from our examination of those books and the reports of the other auditors.
- (c) The Consolidated Balance Sheet, the Consolidated Statement of Profit and Loss, and the Consolidated Cash Flow Statement dealt with by this Report are in agreement with the relevant books of account maintained for the purpose of preparation of the consolidated financial statements.
- (d) In our opinion, the aforesaid consolidated financial statements comply with the Accounting Standards specified under Section 133 of the Act, read with Rule 7 of the Companies (Accounts) Rules, 2014.
- (e) On the basis of the written representations received from the directors of the Holding Company as on March 31, 2015 taken on record by the Board of Directors of the Holding Company and the reports of the statutory auditors of the subsidiary companies, jointly controlled entities and associate companies incorporated in India, to the extent reported by the statutory auditors of such companies, none of the directors of the Group companies, its associate companies and jointly controlled entities incorporated in India, is disqualified as on March 31, 2015 from being appointed as a director in terms of Section 164(2) of the Act.
- (f) With respect to the other matters to be included in the Auditor's Report in accordance with Rule 11 of the Companies (Audit and Auditors) Rules, 2014, in our opinion and to the best of our information and according to the explanations given to us:
 - a. The consolidated financial statements disclose the impact of pending litigations on the consolidated financial position of the Group, its associates and jointly controlled entities – Refer Note 42A(a), (d) to (k); 42C to E to the consolidated financial statements;
 - The Group, its associates and jointly controlled entities did not have any material foreseeable losses on long-term contracts including derivative contracts;
 - c. There has been no delay in transferring amounts, required to be transferred, to the Investor Education and Protection Fund by the Holding Company, its subsidiary companies, its associate companies and its jointly controlled entities incorporated in India, other than ₹0.38 Crore which is held in abeyance due to pending legal case in books of Holding Company.



VEDANTA LIMITEDRR Donnelley ProFilehkrdoc1 11.6.19HKR aquim0ma24-Jun-2015 08:59 EST942837 EX99_1 19711°FORM 6-KSNGrupee10HTM ESS00

Page 2 of 2

(a) We have sought and obtained all the information and explanations which to the best of our knowledge and belief were necessary for the purposes of our audit of the aforesaid consolidated financial statements.

For Deloitte Haskins & Sells LLP

Chartered Accountants (Firm Registration No. 117366W / W-100018)

Jitendra Agarwal

Place: Mumbai Date: April 29, 2015 Partner Membership No. 87104



 VEDANTA LIMITED
 RR Donnelley ProFile
 hkrdoo! 11.8.19
 HKR pf_rend
 24-Jun-2015 02:58 EST
 942837 EX99_1 198
 5*

 FORM 6-K
 SNG
 HTM ESS
 00

Page 1 of 2

Vedanta Limited (formerly known as Sesa Sterlite Ltd. / Sesa Goa Ltd.)

Annual Report 2014-15

Annexure to the Independent Auditors' Report on the consolidated financial statements (Referred to in paragraph 1 under 'Report on Other Legal and Regulatory Requirements' section of our report of even date)

Our reporting on the Order includes one subsidiary company and one jointly controlled company incorporated in India, to which the Order is applicable, which have been audited by other auditors and our report in respect of these entities is based solely on the reports of the other auditors, to the extent considered applicable for reporting under the Order in the case of the consolidated financial statements.

- (i) In respect of the fixed assets of the Holding Company, subsidiary companies and jointly controlled company incorporated in India:
 - (a) The respective entities have maintained proper records showing full particulars, including quantitative details and situation of fixed assets.
 - (b) Some of the fixed assets were physically verified during the year by the management of the respective entities in accordance with a program of verification which, in our opinion and the opinion of the other auditors, provides for physical verification of all the fixed assets at reasonable intervals. According to the information and explanation given to us and the other auditors, no material discrepancies were notices on such verification.
- (ii) In respect of the inventories of the Holding Company and subsidiary companies incorporated in India:
 - (a) As explained to us and the other auditor, the inventories were physically verified during the year by the Management of the respective entities at reasonable intervals.
 - (b) In our opinion and the opinion of the other auditors and according to the information and explanations given to us and the other auditors, the procedures of physical verification of inventories followed by the Management of the respective entities were reasonable and adequate in relation to the size of the respective entities and the nature of their business.
 - (c) In our opinion and the opinion of the other auditor and according to the information and explanations given to us and the other auditors, the respective entities have maintained proper records of their inventories and no material discrepancies were noticed on physical verification.
 - In respect of the jointly controlled company incorporated in India, as reported by the auditor as there was no inventory during the year, the provisions of (ii) (a), (b) and (c) of clause 3 are not applicable to the jointly controlled company.
- (iii) The Holding Company, subsidiary companies and jointly

- and the other auditors, having regard to the explanations that some of the items purchased are of special nature and suitable alternative sources are not readily available for obtaining comparable quotations, there is an adequate internal control system in the Holding Company, subsidiary companies and jointly controlled company incorporated in India, commensurate with the size of the respective entities and the nature of their business with regard to purchases of inventory and fixed assets and the sale of goods and services. During the course of our and the other auditors audit, no major weakness in such internal control system has been observed.
- (v) According to the information and explanations given to us and the other auditors, the Holding Company, subsidiary companies and jointly controlled company incorporated in India have not accepted any deposit during the year. In respect of unclaimed deposits at the Holding Company and one subsidiary, the Holding Company and the subsidiary have complied with the provisions of Sections 73 to 76 or any other relevant provisions of the Companies Act, 2013.
- According to the information and explanations given to us and the other auditor, in our opinion and the opinion of the other auditor, the Holding Company and subsidiary companies incorporated in India have, prima facie, made and maintained the prescribed cost records pursuant to the Companies (Cost Records and Audit) Rules, 2014 as amended prescribed by the Central Government under sub section (1) of Section 148 of the Companies Act, 2013. Neither we nor the other auditor have, however, made a detailed examination of the cost records with a view to determine whether they are accurate or complete. In respect of the jointly controlled company incorporated in India, as informed by its management to its auditor, the Central Government has not prescribed for the maintenance of cost records under section 148(1) of the Companies Act, 2013, therefore, the provisions of clause 3(vi) are not applicable to the jointly controlled company.
- (vii) According to information and explanations given to us and the other auditors, in respect of statutory dues of the Holding Company, subsidiary companies and jointly controlled company incorporated in India:
 - (a) The respective entities have generally been regular in depositing undisputed statutory dues, including Provident Fund, Employees' State Insurance, Income-tax, Sales Tax, Wealth Tax, Service Tax, Customs Duty, Excise Duty, Value Added Tax, Cess and other material statutory dues applicable to the respective entities with the appropriate authorities.



 VEDANTA LIMITED
 RR Donnelley ProFile
 hkrdoc1 11.6.19
 HKR pf_rend
 24-Jun-2015 02:58 EST
 942837 EX99_1 198
 5*

 FORM 6-K
 SNG
 HTM ESS
 0C

Page 2 of 2

controlled company incorporated in India have not granted any loans, secured or unsecured, to companies, firms or other parties covered in the Register maintained under Section 189 of the Companies Act, 2013 by the respective entities.

- (iv) In our opinion and the opinion of the other auditors and according to the information and explanations given to us
- (b) There were no undisputed amounts payable by the respective entities in respect of Provident Fund, Wealth Tax, Service Tax, Customs Duty, Excise Duty, Value Added Tax, Cess and other material statutory dues in arrears as at March 31, 2015 for a period of more than six months from the date they became payable.



 VEDANTA LIMITED
 RR Donnelley ProFile
 hkrdoc1 11.6.19
 HKR aquim0ma
 24-Jun-2015 09:00 EST
 942837 EX99_1 199
 14*

 FORM 6-K
 SNG
 rupee8
 HTM ESS
 0C

Page 1 of 1

We are VedantaCompany OverviewManagement OverviewStatutory ReportsFinancial StatementsConsolidated

(c) Details of dues of Income-tax, Sales Tax, Service Tax, Customs Duty, Excise Duty, Value Added Tax and Cess which have not been deposited as on March 31, 2015 on account of disputes by the aforesaid entities are given below:

Name of the Statute	Nature of the dues	Forum where dispute is pending	Period to which amount relates	Amount Involved (T in Crore)
Income Tax Act, 1961		Not applicable as application filed	F.Y. 1999-00, 2008-09 and	30.35 a
,	Additional Income Tax		2009-10	
	demand	Commissioner of Income Tax	F.Y. 2008-09 and	28.73 a
		(Appeals)	2009-10	
	demand & penalty	Income Tax Appellate Tribunal b	F.Y. 2002-03, 2004-05 to 2008-09	570.21 a
	Withholding Tax demand	Commissioner of Income Tax (Appeals)	F.Y. 2006-07	20,494.73 a
		Commissioner of Income Tax (Appeals)	A.Y. 1996-97, 1997-98, 1999-00, 2008-09 and 2011-12	370.88
		Tribunal/ Assessing Officer/ CIT (A)	A.Y. 1989-90 to 1991-92, 1993- 94, 1998-99, 2000-01 to 2009-10	609.71
		High Court/ Supreme Court	A.Y. 1990-91 to 1994-95 and 1996-97	113.04
		Income Tax Appellate Tribunal	A.Y. 2002-03 to 2005-06 and 2010-11	458.74
		Commissioner of Income Tax (Appeals)	A.Y. 1990-91 to 2009-10 and 2005-06 to 2011-12	713.92
	I	Deputy Commissioner	A.Y. 2010-11	2.67
	Income Tax Demand	Assessing Officer	A.Y. 2008-09	10.27
		High Court	A.Y. 2009-10	178.13
		Commissioner of Income Tax (Appeals)- Panaji	A.Y. 2010-11 and 2011-12	27.61
		N.A. since the subsidiary company is in the process of preferring an appeal	A.Y. 2012-13	21.61
		Commissioner of Income Tax (Appeals)- Panaji	A.Y. 2011-12	7.86
			A.Y. 2012-13	5.43
Finance Act, 1994	Service Tax Demand	Central Excise & Service Tax Appellate Tribunal	F.Y. 2002-03 to 2006-07	0.31 a
		Custom Excise & Service Tax Appellate Tribunal	2004-05 to 2012-13	91.89
		Commissioner of Central Excise	2007-08 to 2011-12	25.94
		Commissioner of Central Excise (Appeals)	2008-09 to 2010-11	2.35
		High Court	2006-07 to 2008-09	2.66



 VEDANTA LIMITED
 RR Donnelley ProFile
 hkrdoc1 11.6.19
 HKR pf_rend
 24-Jun-2015 02:58 EST
 942837 EX99_1 200
 10

 FORM 6-K
 SNG
 rupee8
 HTM ESS
 0

Page 1 of 1

Vedanta Limited (formerly known as Sesa Sterlite Ltd. / Sesa Goa Ltd.)

Annual Report 2014-15

Annexure to the Independent Auditors' Report on the consolidated financial statements

(Referred to in paragraph 1 under 'Report on Other Legal and Regulatory Requirements' section of our report of even date)

Name of the Statute	Nature of the dues	Forum where dispute is pending	Period to which amount relates	Amount Involved (₹ in Crore)
Central Excise Act, 1944	Clearance to VSSC- Non eligibility to 64/95	CESTAT, New Delhi	Varying Period	0.28
	Oil Cess and NCCD Demand	Central Excise and Service Tax Appellate Tribunal	F.Y. 2002-03 to 2006-07	0.21 a
		Central Excise & Service Tax Appellate Tribunal, Commissioner (Appeals) and High Court/ Supreme Court	FY. 1985-86 to 2014-15	419.35
		High Court	2000-01	10.78
		Customs Excise and Service Tax Appellate Tribunal	1997-98 to 2011-12	77.94
Customs Act, 1962	Custom Duty	Commissioner of Central Excise Not applicable as application filed for	1996-97 to 2008-09 and 2012-13 F.Y. 2007-08	26.66 0.16 a
Customs Act, 1902	Demand	rectification		
		Custom Excise and Service Tax Appellate Tribunal	March 2012 to January 2013	22.85
		Supreme Court	1996-97	0.18
		High Court	2005-06 to 2006-07	12.35
		Custom Excise & Service Tax Appellate Tribunal	2004-05 to 2013-14	42.24
		Commissioner of Central Excise (Appeals)	2004-05 to 2013-14	3.96
Central Sales Tax,	Sales Tax	Deputy Appellate Commissioner	2002-03	0.01
1956		Deputy Commissioner, Joint Commissioner, Commercial Tax Department, Tribunal, High Court and Supreme Court.	FY. 1980-81 to 2014-15	104.40
		High Court	1998-99 to 2000-01	2.09
Local Sales Tax	Dispute for VAT	Additional Commissioner of Sales Tax Additional Commissioner	2003-04 to 2005-06 2007-08	1.93 0.04
Local Sales Tax	rebate on inputs used			
	in power generation	Commercial Tax Tribunal	2008-09	0.05
	and sale	Additional Commissioner	2009-10	0.08
West Bengal Value Added Tax, 2003	Local Sales Tax demand	Additional Commissioner	2007-08	0.04
The Chattisgarh Upkar Adhiniyam, 1981	Energy Development Cess	Supreme Court	Varying Period	450.91
Madhya Pradesh Electricity Duty	Electricity Duty	Chief Electrical Inspector, Government of Chhattisgarh	June 2005 to March 2015	654.20
Act, 1949	Surcharge	Chhattisgarh State Electricity Board	Varying Period	2.00
Employee State Insurance Act, 1948	ESIC Contribution	Employee Insurance Court, Korba	Varying Period	45.13
Tamil Nadu Electricity (Tax on	Electricity Generation Tax	Madras High Court	May 1999 to June 2013	102.27
Consumption) Act, 1962				



VEDANTA LIMITEDRR Donnelley ProFilehkrdoc1 11.6.19HKR aquim0ma24-Jun-2015 09:09 EST942837 EX99_1 20113FORM 6-KSNGrupee10 rupee8HTM ESS0

Page 1 of 2

We are VedantaCompany OverviewManagement OverviewStatutory ReportsFinancial StatementsConsolidated

Name of the Statute	Nature of the dues	Forum where dispute is pending	Period to which amount relates	Amount Involved (₹ in Crore)
Tamil Nadu Tax on Consumption or	Electricity Self Consumption Tax	Madras High Court	June 2003 to March 2010	61.85
Sale of	·	Madras High Court	F.Y. 2003-04 to 2008-09	0.87
Electricity Act, 2003	Tax on sale of Electricity to TNEB	Madras High Court	June 2009 to May 2011	28.81
	Generation Tax	High Court	2003-04 to 2008-09	10.22
The Orissa Value Added Tax, 2004	Value Added Tax	High Court	2012-13 to 2014-15	128.26
Tamil Nadu Value Added Tax, 2006	Value Added Tax	High Court	2006-07 to 2008-09	7.00
Building and Other Construction Workers' (RECS) Act, 1996 and Building and Other Construction Workers' Welfare Cess Act, 1996	C	Supreme Court	2008-09 to 2010-11	10.29

- a. Represents subsidiary company's share in gross liability after adjusting amounts paid under protest.
- b. Includes ₹ 274.75 Crore for which the revenue department has gone into appeal.
- c. There are no dues of wealth tax which have not been deposited as on March 31, 2015 on account of disputes.
 - (d) The aforesaid entities have been generally regular in transferring amounts to the Investor Education and Protection Fund in accordance with the relevant provisions of the Companies Act, 1956 (1 of 1956) and rules made thereunder, other than ₹ 0.38 Crore in respect of Investor Education and Protection Fund, which is held in abeyance due to pending legal case in books of Holding Company.
- (viii) The Group, its associates and jointly controlled entities does not have consolidated accumulated losses at the end of the financial year and the Group, its associates and jointly controlled entities have not incurred cash losses on a consolidated basis during the financial year covered by our audit and in the immediately preceding financial year.
- (ix) In our opinion and the opinion of the other auditor and according to the information and explanations given to us and the other auditors, the Holding Company and subsidiary companies incorporated in India have not defaulted in the repayment of dues to financial institutions, banks and debenture holders. In respect of the jointly controlled company incorporated in India, as reported by its auditor, since no loans have been taken from banks or financial institutions and also has not issued any debentures, the provisions of clause 3(ix) are not applicable to the jointly controlled company.

- Group, its associates and jointly controlled entities. The jointly controlled company incorporated in India, as per the information and explanations provided by its management to its auditor, has not given any guarantee for loans taken by others from banks or financial institutions, and hence the provisions of clause 3(x) are not applicable to the jointly controlled company.
- (xi) In our opinion and the opinion of the other auditor and according to the information and explanations given to us and the other auditor, the term loans have been applied by the Holding Company and subsidiary companies incorporated in India during the year for the purposes for which they were obtained, other than temporary deployment pending application. The jointly controlled company incorporated in India, as reported by its auditor, has not taken any term loan from banks, and hence the provisions of clause 3 (xi) are not applicable to the jointly controlled company.
- (xii) To the best of our knowledge and according to the information and explanations given to us and the other auditors, no fraud by the Holding Company, its subsidiary companies and jointly controlled company incorporated in India and no material fraud on the Holding Company, its subsidiary companies and jointly controlled company incorporated in India has been noticed or reported during the year.



VEDANTA LIMITEDRR Donnelley ProFilehkrdoc1 11.6.19HKR aquim0ma24-Jun-2015 09:09 EST942837 EX99_1 20113FORM 6-KSNGrupee10 rupee8HTM ESS0

Page 2 of 2

(x) In our opinion and the opinion of the other auditor and according to the information and explanations given to us and the other auditor, the terms and conditions of the guarantees given by the Holding Company and subsidiary companies incorporated in India for loans taken by others outside of the Group, its associates and jointly controlled entities from banks and financial institutions are not, prima facie, prejudicial to the interests of the

For Deloitte Haskins & Sells LLP

Chartered Accountants (Firm Registration No. 117366W / W-100018)

Jitendra Agarwal

Place: Mumbai Partner
Date: April 29, 2015 Membership No. 87104



VEDANTA LIMITED 24-Jun-2015 02:58 EST RR Donnelley ProFile HKR pf_rend 942837 EX99 FORM 6-K START PAGE SNG

Vedanta Limited (formerly known as Sesa Sterlite Ltd. / Sesa Goa Ltd.)

Annual Report 2014-15

Consolidated Balance Sheet as at March 31, 2015

			A	s at	(₹ in Crore) As at
	<u>Particulars</u>		March 31, 2015		March 31, 2014
	uity and liabilities				
Sha	areholders' funds				
(a)	Share capital	5	296.50		296.50
(b)	Reserves and surplus	6	53,578.77		72,712.16
				53,875.27	73,008.66
Mir	nority Interest			35,529.74	33,797.45
Nor	n-current liabilities				
(a)	Long-term borrowings	7	52,025.20		54,965.77
(b)		8	3,330.91		2,760.39
(c)	Other long-term liabilities	9	1,224.14		1,399.48
(d)	Long-term provisions	10	2,341.64		4,202.84
				58,921.89	63,328.48
Cui	rrent liabilities				
(a)	Short-term borrowings	11	19,940.71		17,394.53
(b)	Trade payables		5,278.16		4,167.28
(c)		12	15,283.17		21,224.14
(d)	Short-term provisions	13	1,453.48		1,224.47
				41,955.52	44,010.42
Tot	tal			190,282.42	214,145.01
Ass	sets				
	n-current assets				
(a)		14			
(4)	(i) Tangible assets		51,968.98		47,656.00
	(ii) Intangible assets		349.16		311.11
	(iii) Capital work-in-progress		38,747.95		43,127.69
	() = 4 = 6 ==		91,066.09		91,094.80
(b)	Goodwill on consolidation	15	17,789.69		39,238.32
(c)	Non-current investments	16	213.44		208.63
(d)	Deferred tax assets (net)	8	1.24		25.21
(e)		17	16,453.08		13,985.35
(f)	Other non-current assets	18	2,101.02		6,160.36
()		-		127,624.56	150,712.67
Cui	rrent assets			127,02 1100	100,712007
(a)	Current investments	19	39,392.60		37,700.95
(b)	Inventories	20	8,725.02		9,033.79
(c)	11.11	21	3,605.13		4,619.64
(d)		22	5,696.28		7,685.50
(e)	Short-term loans and advances	23	4,383.07		3,229.26
(f)	Other current assets	24	855.76		1,163.20
				62,657.86	63,432.34
Tot	tal			190,282.42	214,145.01
100				190,202.72	213,13.01

The accompanying notes are forming part of the consolidated financial statements.

In terms of our report attached

For Deloitte Haskins & Sells LLP

Chartered Accountants

Jitendra Agarwal

Partner

Place: Mumbai Date: April 29, 2015 For and on behalf of Board of Directors

Navin Agarwal

Executive Chairman

D. D. Jalan Whole Time Director &

Chief Financial Officer

Thomas Albanese Chief Executive Officer

Rajiv Choubey

Company Secretary



VEDANTA LIMITEDRR Donnelley ProFilehkrdoc1 11.6.19HKR aquim0ma24-Jun-2015 09:09 EST942837 EX99_1 2039*FORM 6-KSTART PAGESNGrupee10 rupee10 rupee80HTM ESS OC

Page 1 of 1

We are VedantaCompany OverviewManagement OverviewStatutory ReportsFinancial StatementsConsolidated

Consolidated Statement of Profit and Loss for the year ended March 31, 2015

Particulars	Notes	Year ended March 31, 2015	(T in Crore) Year ended March 31, 2014
Gross revenue from operations	110103	77,299.95	69,419.59
Less: Excise duty		(3,590.45)	(3,267.18)
Net revenue from operations	25	73,709.50	66,152.41
Other income	26	2,977.20	2,073.47
Total revenue		76,686.70	68,225.88
Expenses			
Cost of materials consumed		23,975.94	23,134.53
Purchases of stock-in-trade		637.82	736.17
Changes in inventories of finished goods, work-in-progress and stock-in-trade	27	55.45	(772.02)
Power and fuel		8,159.18	7,315.88
Employee benefits expense	28	2,915.12	2,763.99
Finance costs	29	5,658.78	5,094.41
Depreciation, depletion and amortisation expense	14	7,159.16	6,882.32
Other expenses	30	15,921.44	13,410.97
Total expenses		64,482.89	58,566.25
Profit before exceptional items and tax		12,203.81	9,659.63
Exceptional items	31	22,128.93	167.10
(Loss) / Profit before tax		(9,925.12)	9,492.53
Tax expense/(benefit)			
- Current tax for the year		2,773.61	3,204.51
- Less: MAT credit entitlement		(1,982.83)	(2,458.95)
- Tax adjustments related to previous years		0.09	(1,519.88)
Net current tax expense/(benefit)		790.87	(774.32)
- Deferred tax for the year		657.49	(72.53)
Net tax expense/(benefit)		1,448.36	(846.85)
(Loss) / Profit after tax for the year before share in profit of Associates and			
Minority interest		(11,373.48)	10,339.38
Add: Share in profit of Associates		4.09	1,081.93
Less: Share of profit attributable to Minority Interest		(4,276.38)	(5,122.80)
(Loss) / Profit for the year attributable to the shareholders of the Company		(15,645.77)	6,298.51
Earnings per equity share of ₹ 1 each (in ₹):	32		
- Basic		(52.77)	21.46
- Diluted		(52.77)	21.46

The accompanying notes are forming part of the consolidated financial statements.

In terms of our report attached

For Deloitte Haskins & Sells LLP

Chartered Accountants

Jitendra Agarwal

Partner

For and on behalf of Board of Directors

Navin Agarwal
Executive Chairman

D. D. JalanWhole Time Director & Chief Financial Officer

Thomas Albanese Chief Executive Officer

Rajiv Choubey Company Secretary

Place: Mumbai Date: April 29, 2015



VEDANTA LIMITED 24-Jun-2015 03:07 EST RR Donnelley ProFile hkrdoc1 11.6.19 HKR tarrm0ma 942837 EX99_1 204 FORM 6-K HTM ESS 00 Page 1 of 1 START PAGE SNG rupee8

Vedanta Limited (formerly known as Sesa Sterlite Ltd. / Sesa Goa Ltd.)

Annual Report 2014-15

Consolidated Cash Flow Statement for the year ended March 31, 2015

		Year Ended March 31, 2015		(₹ in Crore) Year Ended March 31, 2014
A. Cash flow from Operating Activities				
(Loss) / Profit before tax		(9,925.12)		9,492.53
Share in Profit of Associates		4.09		1,081.93
		(9,921.03)		10,574.46
Adjusted for:				
- Exceptional items	22,128.93		66.84	
- Provision for doubtful trade receivables / advances	321.90		251.52	
- Depreciation, depletion and amortisation expense	7,159.16		6,882.32	
- Exploration costs written off	1,098.04		279.67	
- Dividend on investments	(0.14)		(0.72)	
- Loss on deemed disposal	8.45		<u> </u>	
- Interest income	(1,026.51)		(1,314.61)	
- Finance costs (excluding net loss on foreign currency transaction			4 602 00	
and translation)	5,485.91		4,692.90	
- Foreign exchange (gain) / loss- (net)	(303.01)		1,309.25	
- Net gain on sale of current investments	(1,225.25)		(722.07)	
- Excess of carrying cost over fair value of current investments	18.98		77.46	
- Loss / (Profit) on sale of fixed assets	(2.01)		32.16	
- Unclaimed liabilities written back	(20.12)		(48.32)	
 Deferred government grant transferred Consolidated Share in Profit of Associate 	(4.00)		(0.19)	
- Consolidated Share in Profit of Associate	(4.09)	22 (40 24	(1,081.93)	10 424 20
		33,640.24		10,424.28
Operating profit before working capital changes		23,719.21		20,998.74
Adjusted for:	542.14		(2.220.20)	
- Trade receivables	743.14		(3,338.26)	
- Loans and advances	(1,150.31)		1,366.97	
- Other assets	(611.25)		(212.23)	
- Inventories	304.55		230.54 482.66	
Trade payablesOther liabilities and provisions	1,200.26		482.00	
- Other flaorities and provisions	(3,020.85)	(2,534.46)	440.43	(1,023.89)
Cash generated from operations		21,184.75		19,974.85
Income taxes paid (net)		(3,379.62)		(4,374.05)
<u> </u>				
Net cash generated from Operating Activities		17,805.13		15,600.80
B. Cash flow from Investing Activities		(10 (5(11)		(7.002.50)
Payments for fixed assets including capital advances		(10,656.11)		(7,283.58)
Proceeds from sale of fixed assets		81.94		51.89
Purchase of current investments		(115,057.30)		(102,919.74)
Investment in Associate Company		(0.11)		05 212 70
Sale of current investment		114,571.92 282.58		95,213.70
Proceeds / (Payments) from forward cover- investments				(115.14)
Loans to related parties Loans repaid by related parties		(0.08) 1.38		(498.50)
Payment for buyback of shares at subsidiary [including buyback		1.38		151.22
		(1,121.66)		(109.28)
expenses] Interest received		1,558.71		1,355.45
interest received		1,330.71		1,333.43



VEDANTA LIMITED RR Donnelley ProFile 24-Jun-2015 09:09 EST hkrdoc1 11.6.19 HKR aquim0ma FORM 6-K START PAGE SNG HTM ESS 00

Page 1 of 1

Company Management Financial Statutory We are Vedanta Overview Review Reports Statements Consolidated

Consolidated Cash Flow Statement for the year ended March 31, 2015

		Year Ended March 31, 2015	(₹ in Crore) Year Ended March 31, 2014
	Dividend received from Associates	_	249.81
	Dividend received	0.14	0.72
	Bank balances not considered as cash and cash equivalents		
	- Placed	(9,530.18)	(7,011.18)
	- Matured	15,708.76	9,567.68
	Net cash used in Investing Activities	(4,160.01)	(11,346.95)
C.	Cash flow from Financing Activities		
	Proceeds from Long-term borrowings	18,809.82	8,052.69
	Repayment of Long-term borrowings	(17,784.52)	(7,384.93)
	Proceeds from Short-term borrowings	62,396.00	48,843.59
	Repayment of Short-term borrowings	(60,007.60)	(47,128.52)
	Loans from related parties	72.97	-
	Repayment of loans to related parties	(8,046.28)	(544.80)
	Interest and finance charges paid	(6,289.84)	(4,675.24)
	Dividend and tax thereon paid	(3,106.32)	(2,214.42)
	Net cash used in Financing Activities	(13,955.77)	(5,051.62)
	Effect of exchange rate on cash and cash equivalents	26.92	(53.81)
	Net decrease in cash and cash equivalents	(283.73)	(851.58)
	Cash and cash equivalents at the beginning of the year	1,382.00	26.29
	Add: Acquired on acquisition		763.19
	Add: Pursuant to Scheme of Amalgamation (Refer note no. 36)		1,444.10
	Cash and cash equivalents at the end of the year (as per Accounting Standard 3: Cash flow	· · · · · · · · · · · · · · · · · · ·	
	statements)	1,098.27	1,382.00
	Add: Bank balances not considered as cash and cash equivalents	4,598.01	6,303.50
	Closing Balance of Cash and cash Equivalents (Refer note no. 22)	5,696.28	7,685.50

Note:

The figures in bracket indicates outflow.

The accompanying notes are forming part of the consolidated financial statements.

In terms of our report attached

For Deloitte Haskins & Sells LLP **Chartered Accountants**

Jitendra Agarwal

Partner

Place: Mumbai Date: April 29, 2015 For and on behalf of Board of Directors

Navin Agarwal

Executive Chairman

D. D. Jalan

Whole Time Director & Chief Financial Officer

Thomas Albanese Chief Executive Officer

Rajiv Choubey

Company Secretary



 VEDANTA LIMITED
 RR Donnelley ProFile
 hkrdoc1 11.6.19
 HKR pf_rend
 24-Jun-2015 02:33 EST
 942837 EX99_1 206
 7

 FORM 6-K
 SNG
 HTM ESS
 0

Page 1 of 2

Vedanta Limited (formerly known as Sesa Sterlite Ltd. / Sesa Goa Ltd.)

Annual Report 2014-15

Notes

forming part of the consolidated financial statements as at and for the year ended March 31, 2015

1 Company overview

Vedanta Limited [formerly known as Sesa Sterlite Limited / Sesa Goa Limited] ("Vedanta" or "the Company") and its consolidated subsidiaries are principally engaged in the business of iron ore mining, non-ferrous metals (copper, aluminium and zinc), commercial power generation and oil and gas. Vedanta's equity shares are listed on National Stock Exchange and Bombay Stock Exchange in India and its American depository shares ("ADS") are listed on New York Stock Exchange in United States of America. Each ADS represents four equity shares. Vedanta is majority-owned and controlled subsidiary of Vedanta Resources Plc, the London listed diversified natural resource company.

The Company's oil and gas business is owned and operated by Cairn India Limited ("Cairn") in which Vedanta has 59.88% interest as at March 31, 2015.

The Company's zinc India business is owned and operated by Hindustan Zinc Limited ("HZL") in which it has 64.92% interest as at March 31, 2015.

The Company's zinc international business comprises Skorpion mine and refinery in Namibia operated through THL Zinc Namibia Holdings (Proprietary) Limited ("Skorpion"), Lisheen mine in Ireland operated through Vedanta Lisheen Holdings Limited ("Lisheen") and Black Mountain Mining (Proprietary) Limited ("BMM"), whose assets include the Black Mountain mine and the Gamsberg mine project which is in exploration stage, located in South Africa.

The Company's iron ore business is wholly owned by Vedanta and Sesa Resources Limited and consists of exploration, mining and processing of iron ore, pig iron and metallurgical coke and generation of power. The Company's iron ore business also comprises Western Cluster Limited ("WCL") in Liberia which has iron assets and is wholly owned by the Company. WCL's assets include development rights to Western Cluster and a network of iron ore deposits in West Africa.

The Company's copper business is owned and operated by Vedanta, Copper Mines of Tasmania Pty Ltd ("CMT") and Fujairah Gold FZC and is principally one of custom smelting.

The Company's aluminium business is owned and operated by Vedanta and Bharat Aluminium Company Limited ("BALCO") in which it has 51% interest as on March 31, 2015. Aluminium business consists of mining of bauxite, manufacture of alumina and various aluminium products and generation of power.

The Company's power business is owned and operated by Vedanta, Talwandi Sabo Power Limited ("TSPL"),

2015, the name of the Company has been changed to Vedanta Limited.

During the previous year, pursuant to approval received from Registrar of Companies, the name of the Company had been changed from Sesa Goa Limited to Sesa Sterlite Limited w.e.f. September 18, 2013.

2 Principles of consolidation

- (a) (I) The consolidated financial statements relate to Vedanta Limited ("the Company"), its subsidiary companies, jointly controlled entities (together "the Group") and Group's share of profit/loss in its associate companies. The consolidated financial statements have been prepared on the following basis:
 - (i) The financial statements of the Company and its subsidiary companies have been combined on a line-by-line basis by adding together the value of like items of assets, liabilities, income and expenses after eliminating intra-group balances and intragroup transactions and resulting profits or losses (unless cost cannot be recovered) in accordance with Accounting Standard (AS) 21- "Consolidated Financial Statements".
 - (ii) The consolidated financial statements have been prepared using uniform accounting policies for like transactions and other events in similar circumstances with certain exceptions mentioned in Note 4 below and are presented to the extent possible, in the same manner as the Company's separate financial statements.
 - (iii) The difference between the cost of investments in the subsidiaries over the net assets at the time of acquisition of shares in the subsidiaries is recognized in the financial statements as Goodwill or Capital Reserve on Consolidation as the case may be. The 'Goodwill' / 'Capital Reserve' is determined separately for each subsidiary company. Goodwill arising on consolidation representing mining/oil reserves is amortized based on "Unit of Production Method" and is tested for impairment on an annual basis.
 - (iv) The carrying amount of the investment in associate at the date it becomes a subsidiary is regarded as the cost of the investment in



 VEDANTA LIMITED
 RR Donnelley ProFile
 hkrdoc1 11.6.19
 HKR pf_rend
 24-Jun-2015 02:33 EST
 942837 EX99_1 206
 7

FORM 6-K SNG HTM ESS OC

Page 2 of 2

274 MW of wind power plants commissioned by HZL and 270 MW power plant at BALCO.

The Company's other activities include mechanization of coal handling facilities and upgradation of general cargo berth for handling coal at the outer harbor of Visakhapatnam Port on the east coast of India and is handled by Vizag General Cargo Berth Private Limited ("VGCB") and Paradip Multi Cargo Berth Private Limited ("PMCB"), in which the Company owns 99.99% and 74% interest respectively.

Subsequent to the year end, pursuant to the approval of the members of the Company and receipt of fresh certificate of incorporation from the Ministry of Company Affairs dated April 21, the subsidiary.

- (v) Minority Interest's share in net profit of consolidated financial statements for the year is identified and adjusted against the income of the group in order to arrive at the net income attributable to shareholders of the Company.
- (vi) Minority Interest's share in net assets of consolidated subsidiaries is identified and presented in the consolidated balance sheet separate from liabilities and the equity of the Company's shareholders.
- (vii) Investments in associate companies are accounted for using equity method in accordance with Accounting Standard (AS) 23- "Accounting for Investments in Associates in consolidated financial statements". Accordingly, the share of profit/loss of each of the associate companies (the loss being restricted to the cost of investment) has been added to/deducted from the the cost of investments. The carrying value is reduced for the distributions received from the associates.



VEDANTA LIMITED 24-Jun-2015 09:09 EST RR Donnelley ProFile HKR aquim0ma 942837 EX99 1 207 FORM 6-K SNG HTM ESS

Page 1 of

Management Statutory Financial Company We are Vedanta Overview Review Reports Statements Consolidated

Notes

forming part of the financial statements as at and for the year ended March 31, 2015

- (viii) The Company accounts for its share in the change in the net assets of the associate, post acquisition, after eliminating unrealised profits and losses resulting from the transaction between the Company and its associate to the extent of its share, through its statement of profit and loss to the extent such change is attributable to the associates' Statement of Profit and Loss and through its reserves for the balance.
- The difference between the cost of investment in the associate and the share of net assets at the time of acquisition of shares in the associate is described as Goodwill or Capital Reserve as the case may be. Goodwill or Capital Reserve is included in the carrying amount of investment in associate.
- (x) The share of assets, liabilities, income and expenses (after eliminating inter group balances and transactions) in jointly controlled entities is combined by using proportionate consolidation method in accordance with Accounting Standard (AS) 27- "Financial Reporting of Interests in joint ventures".
- Financial Statements of Foreign Subsidiaries, being non integral operations, have been converted in Indian Rupees at following exchange rates:-
 - Revenue and Expenses: At the average of the year
 - Assets and Liabilities: At the end of the year

The resultant translation exchange difference is transferred to "Foreign Currency Translation Reserve."

The financial statements of the subsidiaries used in the consolidation are drawn up to the same reporting date as that of the Company i.e. March 31, 2015.

(b) Following subsidiary companies, associates and other entities have been considered in the preparation of Consolidated Financial **Statements: Subsidiaries**

C N-	No. of the Control	Country of	As at	As at
S. No	Name of the Company	Incorporation	March 31, 2015	March 31, 2014
1	Copper Mines of Tasmania Pty Limited	Australia	100	100
2	Thalanga Copper Mines Pty Limited Monte Cello B.V.	Australia	100	100
3		Netherland	100	100
4	Bharat Aluminium Company Limited ("BALCO")	India	51	51
5	Sterlite Infra Limited**	India	100	100
6	Talwandi Sabo Power Limited ("TSPL")	India	100	100
/	Sterlite (USA) Inc.	USA	100	100
8	Hindustan Zinc Limited ("HZL")	India	64.92	64.92
9	Fujairah Gold FZC	UAE	100	100
10	THL Zinc Ventures Ltd	Mauritius	100	100
11	THL Zinc Ltd	Mauritius	100	100
12	THL Zinc Holding B.V.	Netherland	100	100
13	THL Zinc Namibia Holdings (Proprietary) Limited	Namibia	100	100
14	Skorpion Zinc (Proprietary) Limited	Namibia	100	100
15	Skorpion Mining Company (Proprietary) Limited	Namibia	100	100
16	Namzinc (Proprietary) Limited	Namibia	100	100
17	Amica Guesthouse (Proprietary) Limited	Namibia	100	100
18	Rosh Pinah Health Care (Proprietary) Limited	Namibia	69	69
19	Black Mountain Mining (Proprietary) Limited ("BMM")	South Africa	74	74
20	Vedanta Lisheen Holdings Limited	Ireland	100	100
21	Vedanta Lisheen Mining Limited	Ireland	100	100
22	Killoran Lisheen Mining Limited	Ireland	100	100
23	Lisheen Milling Limited	Ireland	100	100
24	Killoran Lisheen Finance Limited	Ireland	100	100
25	Sterlite Ports Limited	India	100	100
26	Sterlite Infraventures Limited	India	100	100
27	Vizag General Cargo Berth Private Limited ("VGCB")	India	99.99	74



VEDANTA LIMITEDRR Donnelley ProFilehkrdoc1 11.6.19HKR robie0ma24-Jun-2015 03:08 EST942837 EX99_1 20810FORM 6-KSNGHTM ESS0

Page 1 of 1

Vedanta Limited (formerly known as Sesa Sterlite Ltd. / Sesa Goa Ltd.)

Annual Report 2014-15

Notes

forming part of the consolidated financial statements as at and for the year ended March 31, 2015

			% Ownersl held by tl	
S. No	Name of the Company	Country of Incorporation	As at	As at March 31, 2014
28	Name of the Company		March 31, 2015 74	
	Paradip Multi Cargo Berth Private Limited	India		74
29	Maritime Ventures Private Limited	India	100	100
30	Pecvest 17 Proprietary Limited	South Africa	100	100
31	Lakomasko B.V.	Netherland	100	100
32	Vedanta Exploration Ireland Limited	Ireland	100	100
33	Malco Energy Limited (formerly Vedanta Aluminium	т 1:	100	100
2.4	Limited)	India	100	100
34	Sesa Resources Limited ("SRL")	India	100	100
35	Sesa Mining Corporation Limited ("SMCL")	India	100	100
36	Goa Energy Limited**	India		100
37	Western Cluster Limited	Liberia	100	100
38	Twin Star Mauritius Holdings Limited ("TMHL")	Mauritius	100	100
39	Twin Star Energy Holdings Limited ("TEHL")	Mauritius	100	100
40	Bloom Fountain Limited	Mauritius	100	100
41	Cairn India Limited ("Cairn")*	India	59.88	58.85
42	Cairn India Holdings Limited*	Jersey	59.88	58.85
43	Cairn Energy Holdings Limited*	United Kingdom	59.88	58.85
44	Cairn Energy Hydrocarbons Ltd*	United Kingdom	59.88	58.85
45	Cairn Exploration (No. 7) Limited*	United Kingdom	59.88	58.85
46	Cairn Exploration (No. 6) Limited*	United Kingdom	59.88	58.85
47	Cairn Exploration (No. 2) Limited*	United Kingdom	59.88	58.85
48	Cairn Energy Gujarat Block 1 Limited*	United Kingdom	59.88	58.85
49	Cairn Energy Discovery Limited*	United Kingdom	59.88	58.85
50	Cairn Energy Australia Pty Limited*	Australia	59.88	58.85
51	Cairn Energy India Pty Limited*	Australia	59.88	58.85
52	CIG Mauritius Holdings Private Limited*	Mauritius	59.88	58.85
53	CIG Mauritius Private Limited*	Mauritius	59.88	58.85
54	Cairn Lanka (Pvt) Ltd*	Sri Lanka	59.88	58.85
55	Cairn South Africa (Proprietary) Limited*	South Africa	59.88	58.85

The following entities have been dissolved during the year

S no	Name of the Company
1	Cairn Energy Cambay B.V.
2	Cairn Energy India West B.V.
3	Cairn Energy Gujarat B.V.
4	Cairn Energy Netherlands Holdings B.V.
5	CEH Australia Limited

^{*} w.e.f. August 26, 2013

^{**} ceased to exist w.e.f. April 1, 2014 pursuant to scheme of amalgamation (Refer note no. 40)



VEDANTA LIMITEDRR Donnelley ProFilehkrdoc1 11.6.19HKR aquim0ma24-Jun-2015 09:09 EST942837 EX99_1 2096*FORM 6-KSNGHTM ESSOC

Page 1 of 1

We are VedantaCompany OverviewManagement OverviewStatutory ReviewFinancial StatementsConsolidated

Notes

forming part of the consolidated financial statements as at and for the year ended March 31, 2015

			% Owners	hip interest
S. No	Name of the Company	Country of Incorporation	As at March 31, 2015	As at March 31, 2014
Associa	tes			
1	RoshSkor Township (Proprietary) Limited	Namibia	50.00	50.00
2	Gaurav Overseas Private Limited	India	50.00	50.00
3	Raykal Aluminium Company Private Limited	India	24.50	24.50
Other e	ntities			
1	Lisheen Mine Partnership [50% each held by Killoran Lisheen Mining Limited & Vedanta Lisheen Mining			
	Limited]	Ireland	100.00	100.00

The Company is having interest in following joint ventures (Refer note no. 34)

			<u> </u>	hip interest
		Country of	As at	As at
S. No	Jointly Controlled Entities	Incorporation	March 31, 2015	March 31, 2014
1	Rampia Coal Mines and Energy Private Limited	India	17.39	17.39
2	Madanpur South Coal Company Limited	India	18.05	18.05
3	Goa Maritime Private Limited	India	50.00	50.00

			% Ownership interest		
S. No	Joint Ventures in Australia	Country of Incorporation	As at March 31, 2015	As at March 31, 2014	
1	Highway	Australia	70.00	70.00	
2	Reward	Australia	68.85	68.85	
3	Mount Windsor Joint Venture	Australia	70.00	70.00	
4	Reward Deeps & Conviction	Australia	70.00	70.00	

			% Owners	hip interest
S. No	Oil & Gas blocks/fields	Area	As at March 31, 2015	As at March 31, 2014
1	Ravva block	Krishna Godavari	22.50	22.50
2	CB-OS/2 - Exploration	Cambay Offshore	60.00	60.00
3	CB-OS/2- Development &	-		
	production	Cambay Offshore	40.00	40.00
4	RJ-ON-90/1 - Exploration	Rajasthan Onshore	100.00	100.00
5	RJ-ON-90/1 - Development &	,		
	production	Rajasthan Onshore	70.00	70.00
6	PR-OSN-2004/1	Palar Basin Offshore	35.00	35.00
7	SL 2007-01-001	North West Sri Lanka Offshore	100.00	100.00
8	KG-ONN-2003/1	Krishna Godavari Onshore	_	49.00
9	KG-OSN-2009/3	Krishna Godavari Offshore	100.00	100.00
10	MB-DWN-2009/1	Mumbai Deep Water	100.00	100.00
11	South Africa Block 1	Orange Basin South Africa		
		Offshore	60.00	60.00
		Offshore	60.00	60.00



 VEDANTA LIMITED
 RR Donnelley ProFile
 hkrdoc1 11.6.19
 HKR tarrm0ma
 24-Jun-2015 03:16 EST
 942837 EX99_1 210
 6

 FORM 6-K
 SNG
 rupee10
 HTM ESS
 0

Page 1 of 2

Vedanta Limited (formerly known as Sesa Sterlite Ltd. / Sesa Goa Ltd.)

Annual Report 2014-15

Notes

forming part of the consolidated financial statements as at and for the year ended March 31, 2015

3 Statement of significant accounting policies:

(a) Basis of accounting and preparation

The consolidated financial statements of the Company and its subsidiaries have been prepared on an accrual basis under historical cost convention and in accordance with Generally Accepted Accounting Principles in India ('Indian GAAP') to comply with the Accounting Standards specified under Section 133 of the Companies Act, 2013, read with Rule 7 of the Companies (Accounts) Rules, 2014 and the relevant provisions of the Companies Act, 2013. The accounting policies adopted in the presentation of the financial statements are consistent with those followed in the previous year.

(b) Use of estimates

The preparation of the consolidated financial statements in conformity with Indian GAAP requires the management to make estimates and assumptions that affect the reported amount of assets and liabilities (including contingent liabilities) on the date of the financial statements and the reported amount of revenues and expenses during the reporting period. The management believes that the estimates used in preparation of the consolidated financial statements are prudent and reasonable. Future results could differ due to these estimates and the differences between the actual results and the estimates are recognised in the periods in which the results are known/materialise.

(c) Inventories

Inventories are stated at the lower of cost and net realisable value, less any provision for obsolescence. Materials and other supplies held for use in the production of inventories are not written down below cost if the finished products in which they will be incorporated are expected to be sold at or above cost.

Cost is determined on the following basis:

- (i) purchased copper concentrate is recorded at cost on a First In First Out ("FIFO") basis; all other raw materials including stores and spares are valued on a weighted average basis;
- (ii) finished products and work-in-progress are valued at raw material cost plus costs of conversion, comprising labour costs and an attributable proportion of manufacturing overheads based on normal levels of activity

- (i) Mining leases are amortised in proportion to actual quantity of ore extracted there from.
- (ii) Amounts paid as stamp duties and other statutory levies for renewal of owned mining leases are amortised over the operating period of lease.
- (iii) Individual items of assets costing upto
 ₹ 5,000 are fully depreciated in the year of acquisition.
- (iv) Additions on account of insurance spares, additions/ extensions forming an integral part of existing plants and the revised carrying amount of the assets identified as impaired, are depreciated over residual life of the respective fixed assets.
- (v) Leasehold lands and buildings are amortised over the period of lease. Leasehold improvements are amortised over the remaining period of primary lease (3 to 12 years) or expected useful economic lives, whichever is shorter.
- (vi) Railway wagons procured under Wagon Investment Scheme (WIS) are depreciated at the rate of 10% per annum on straight line method basis.

In respect of Plant and equipment and certain assets, the life of the assets have been assessed based on management's assessment of independent technical evaluation/advice, taking into account, inter-alia, the nature of the assets, the estimated usage of the assets, the operating condition of the assets, past history of replacement and maintenance support.

For oil and gas assets, the expenditure on producing properties is depleted within each cost centre. Depletion is charged on a unit of production basis, based on proved reserves for acquisition costs and proved and developed reserves for successful exploratory wells, development wells, processing facilities, distribution assets, estimated future abandonment cost and all other related costs. Reserves for this purpose are considered on working interest basis which are reassessed atleast annually. Impact of changes to reserves are accounted for prospectively.

Intangible assets are amortised over their estimated useful life. Software is amortised on straight line method over the useful life of the asset or 5 years whichever is shorter. Amounts paid for securing mining rights are amortised over the period of the



VEDANTA LIMITED RR Donnelley ProFile 24-Jun-2015 03:16 EST HKR tarrm0ma FORM 6-K

SNG

and are moved out of inventory on a weighted average basis except in case of copper finished products and work-in-progress which is determined on FIFO basis;

immaterial by-products and scrap are valued at net realisable value.

> Net realisable value is determined based on estimated selling price, less further costs expected to be incurred to completion and disposal.

Depreciation, depletion and amortisation (d) expense

Depreciable amount for assets is the cost of an asset, or other amount substituted for cost, less its estimated residual value.

Depreciation on tangible fixed assets other than oil and gas assets, has been provided on straight line method (SLM) as per the useful lives prescribed in Schedule II to the Companies Act, 2013 except that:

mining lease. The estimated useful life of the intangible assets and the amortisation period are reviewed at the end of each financial year and the amortisation period is revised to reflect the changed pattern, if any.

Goodwill on consolidation represents the underlying value of mining ore reserves/oil and gas reserves of the subsidiaries. Goodwill on consolidation has been amortised based on "Unit of Production Method".

(e) Revenue recognition

Sale of goods (i)

Revenue is recognised when significant risks and rewards of ownership of the goods sold are transferred to the customer and the commodity has been delivered to the shipping agent/customer and it can be reliably measured and it is reasonable to expect ultimate collection. Revenue from operations comprises of sale of goods, services, scrap, export incentives and includes excise duty and are net of sales tax/value added tax and rebates and discounts.



VEDANTA LIMITEDRR Donnelley ProFilehkrdoc1 11.6.19HKR aquim0ma24-Jun-2015 09:09 EST942837 EX99_1 2118FORM 6-KSNGHTM ESS0

Page 1 of 2

We are VedantaCompany OverviewManagement OverviewStatutory ReportsFinancial StatementsConsolidated

Notes

forming part of the consolidated financial statements as at and for the year ended March 31, 2015

Revenue from sale of power is recognised when delivered and measured based on rates as per bilateral contractual agreements with buyers / at rate arrived at based on the principles laid down under the relevant Tariff Regulations as notified by the regulatory bodies, as applicable.

Revenue from the Company's share (net of Government's share of profit petroleum) of oil, gas and condensate production are recognized on a direct entitlement basis, when significant risks and rewards of ownership are transferred to the buyers. Government's share of profit petroleum is accounted for when the obligation (legal or constructive), in respect of the same arises.

(ii) Export incentives:

Export benefits are accounted for in the year of exports based on eligibility and when there is no uncertainty in receiving the same.

(iii) Income from services:

Revenue in respect of contracts for services is recognised when the services are rendered and related costs are incurred.

(iv) Tolling income:

Tolling income represents tolling revenue from the Company's businesses and Group's share of revenues from pilotage and Oil Transfer Services from the respective joint ventures, which is recognised based on the rates agreed with the customers, as and when the services are rendered.

(v) As operator from the joint venture:

Revenue from Joint ventures is recognised for services rendered in the form of parent company overhead based on the provisions of respective production sharing contracts.

(vi) Other income:

- Interest income is recognised on a time proportion basis by reference to the principal outstanding and at the interest rate applicable.
- Dividend income is recognised when the right to receive dividend is established.

(g) Tangible fixed assets

Fixed assets other than oil and gas assets, are carried at historical cost (net of MODVAT / CENVAT / VAT) less accumulated depreciation / amortization and impairment losses, if any. Costs include non refundable taxes and duties, borrowing costs and other expenses incidental to the acquisition and installation upto the date the asset is ready for intended use.

Projects under which assets are not ready for their intended use and other capital work in progress are carried at cost, comprising direct cost, related incidental expenses and attributable interest till the commissioning of the project.

The Group has adopted paragraph 46/46A of AS 11- "The Effects of Changes in Foreign Exchange Rates" and accordingly the cost of acquisition is adjusted for exchange differences relating to long-term foreign currency monetary liabilities attributable to the acquisition of fixed assets and the adjusted cost of respective fixed assets are depreciated over the remaining useful life of such assets.

The Group's mining leases having ore reserves are not valued, however, amounts paid to government authorities towards renewal of owned mining leases are capitalised as a part of mining rights.

Fixed assets retired from active use and held for sale are stated at the lower of their net book value and net realisable value and are disclosed separately under "Other current assets".

Oil and gas assets

The Group follows the successful efforts method of accounting for oil and gas assets as set out by the Guidance Note issued by the Institute of Chartered Accountants of India (ICAI) on "Accounting for Oil and Gas Producing Activities" (Revised 2013).

Expenditure incurred on the acquisition of a license interest is initially capitalised on a license by license basis. Costs are held, undepleted, within exploratory & development work-in-progress until the exploration phase relating to the license area is complete or commercial oil and gas reserves have been discovered.

Exploration expenditure incurred in the process of determining exploration targets which cannot be directly related to individual exploration wells is



VEDANTA LIMITED RR Donnelley ProFile 11.6.19 HKR aquim0ma 24-Jun-2015 09:09 EST 942837 EX99_1 211 8

FORM 6-K SNG HTM ESS 00

Page 2 of 2

copper and slime

In accordance with the prevailing international market practice, purchase of copper concentrate and sale of copper and slime are accounted for on provisional invoice basis pending final invoice in terms of purchase contract / sales contract respectively. The cases where quotational period prices are not finalised as at the year end are restated at forward LME / LBMA rates as at the year end and adjustments are made based on the metal contents as per laboratory assessments done by the Company pending final invoice.

expensed in the period in which it is incurred.

Exploration/appraisal drilling costs are initially capitalised within exploratory and development work-in-progress on a well by well basis until the success or otherwise of the well has been established. The success or failure of each exploration/appraisal effort is judged on a well by well basis. Drilling costs are written off on completion of a well unless the results indicate that oil and gas reserves exist and there is a reasonable prospect that these reserves are commercial.

Where results of exploration drilling indicate the presence of oil and gas reserves which are ultimately not considered commercially viable, all related costs are written off to the Statement of Profit and Loss immediately. Following appraisal of successful exploration wells, when a well is ready for commencement of commercial production, the related exploratory and development work-in-progress are transferred into a single field cost centre within producing properties, after testing for impairment.



 VEDANTA LIMITED
 RR Donnelley ProFile
 hkrdoc1 11.6.19
 HKR pf_rend
 24-Jun-2015 02:33 EST
 942837 EX99_1 212
 6

 FORM 6-K
 SNG
 HTM ESS
 0

Page 1 of 2

Vedanta Limited (formerly known as Sesa Sterlite Ltd. / Sesa Goa Ltd.)

Annual Report 2014-15

Notes

forming part of the consolidated financial statements as at and for the year ended March 31, 2015

Where costs are incurred after technical feasibility and commercial viability of producing oil and gas is demonstrated and it has been determined that the wells are ready for commencement of commercial production, they are capitalised within producing properties for each cost centre. Subsequent expenditure is capitalised when it enhances the economic benefits of the producing properties or replaces part of the existing producing properties. Any costs remaining associated with such part replaced are expensed off in the financial statements.

Net proceeds from any disposal of an exploration asset within exploratory and development work-in-progress are initially credited against the previously capitalised costs and any surplus proceeds are credited to the statement of profit and loss. Net proceeds from any disposal of producing properties are credited against the previously capitalised cost and any gain or loss on disposal of producing properties is recognised in the Statement of Profit and Loss, to the extent that the net proceeds exceed or are less than the appropriate portion of the net capitalised costs of the asset.

Amounts which are not being paid by the joint venture partner in oil and gas blocks where the Group is the operator and have hence been funded by it are treated as exploration, development or production costs, as the case may be.

Machinery spares which can be used only in connection with an item of fixed asset and whose use is expected to be irregular are capitalised and depreciated over the useful life of the principal item of the relevant assets.

Expenditure during construction period

All costs attributable to the construction of project or incurred in relation to the project under construction, net of income, during the construction / pre-production period, are aggregated under expenditure during construction period to be allocated to individual identified assets on completion.

(h) Intangible assets

Intangible assets are carried at cost less accumulated amortisation and impairment losses. The cost of intangible assets comprises its purchase price and any directly attributable expenditure on making the asset ready for its intended use and net of any trade discounts and rebates.

(j) Foreign currency transactions

Transactions denominated in foreign currencies are recorded at the exchange rate prevailing on the date of the transaction or at rates that closely approximate the rate at the date of the transaction.

Foreign currency monetary items outstanding at the Balance Sheet date are restated at year end rates. In case of monetary items which are hedged by derivative instruments, the valuation is done in accordance with accounting policy (n) on "Derivative instruments".

Any income or expense on account of exchange difference either on settlement or on translation is recognised in the Statement of Profit and Loss except that in respect of long term foreign currency monetary items relatable to acquisition of depreciable fixed assets, such difference is adjusted to the carrying cost of the depreciable fixed assets. In respect of other long term foreign currency monetary items, the same is transferred to "Foreign Currency Monetary Translation Difference Account" and amortised over the balance period of such long term foreign currency monetary items but not beyond March 31, 2020. Non monetary foreign currency items are carried at cost

(k) Employee benefits

(i) Short-term

Short-term employee benefits are recognised as an expense at the undiscounted amount in the Consolidated Statement of Profit and Loss for the year in which the related service is rendered. These include performance incentives and compensated absences which are expected to occur within twelve months after the end of the period in which the employee renders the related service.

(ii) Long-term

(a) Provident fund and family pension:

The employees of the Company and some of its subsidiaries are entitled to receive benefits in the form of provident fund and family pension, a defined benefit plan and a defined contribution plan, in which both employees and the Company / Subsidiaries make monthly / annual contributions equal to specified percentage of employee's salary. The contributions, as specified under law



VEDANTA LIMITED RR Donnelley ProFile 24-Jun-2015 02:33 EST HKR pf_rend 942837 EX99

SNG

(i) **Borrowing costs**

FORM 6-K

Borrowing costs include interest, amortisation of ancillary costs incurred and exchange differences arising from foreign currency borrowings to the extent they are regarded as an adjustment to the interest cost. Borrowing costs attributable to the acquisition or construction of qualifying assets are capitalised as part of the cost of such assets upto the date when such assets are ready for their intended use. Other borrowing costs are charged as expense in the year in which they are incurred. Capitalisation of borrowing costs is suspended and charged to the Statement of Profit and Loss during the extended periods when active development on the qualifying assets is interrupted.

are made to the provident fund set up as irrevocable trust by the Company and its subsidiaries or to respective Regional provident fund commissioner. The Company and some of its subsidiaries are liable for monthly / annual contributions and shortfall, if any, in the fund assets based on the specified rates of return. Such contributions and shortfall, if any is recognised as expenses in the year incurred.

(b) Superannuation / Annuity Fund

The Company and some of its subsidiaries provide for a superannuation / annuity fund, a defined contribution plan, for certain categories of employees. The contributions are made annually at a pre-determined proportion of employee's salary to insurance companies which administer the fund. The Company and some of its subsidiaries recognise such contributions as expense over the period of services rendered.



24-Jun-2015 09:09 EST **VEDANTA LIMITED** RR Donnelley ProFile HKR aquim0ma 942837 EX99 1 213 FORM 6-K HTM ESS

SNG

Page 1 of 2

We are Vedanta

Company Overview Management Review

Statutory Reports

Financial Statements Consolidated

forming part of the consolidated financial statements as at and for the year ended March 31, 2015

(c) Gratuity

The Company and some of its subsidiaries account for the net present value of its obligations for gratuity benefits, a defined benefit plan, based on an independent actuarial valuation carried out at each Balance Sheet date using the projected unit credit method. Annual contributions are made by the Company and its said subsidiaries to gratuity funds established as trusts or managed by insurance companies. Actuarial gains and losses are immediately recognised in the Consolidated Statement of Profit and Loss.

(d) Compensated absences

Compensated absences acccruing to employees and which can be carried to future periods but where there are restrictions on availment or encashment or where the availment or encashment is not expected to occur wholly in the next twelve months, the liability on account of the benefit is determined actuarially using the projected unit credit method.

The Company's subsidiary, Cairn India Limited, measures compensation cost relating to employee stock options using the fair value method in accordance with SEBI (Employee Stock Option Scheme and Employee Stock Purchase Scheme) Guidelines, 1999 and the Guidance Note on Accounting for Employee Share-based payments issued by the Institute of Chartered Accountants of India (ICAI). Compensation expense is amortised over the vesting period of the option on a straight line basis.

(l) Investments

- (i) Long-term investments are carried individually at cost less provision for diminution, other than temporary, in the value of investments.
- (ii) Current investments are carried individually, at lower of cost and fair value.

Cost of investments include acquisition

Consolidated Statement of Profit and Loss. The hedged item is recorded at fair value. Gain or loss if any, is recorded in the Consolidated Statement of Profit and Loss and is offset by the gain or loss from the change in the fair value of the derivative.

Changes in the fair value of derivatives that are designated and qualify as cash flow hedges and are determined to be an effective hedge are recorded in hedging reserve account. Any cumulative gain or loss on the hedging instrument recognised in hedging reserve is retained in hedging reserve until the forecast transaction occurs. Amounts deferred to hedging reserve are recycled in the Consolidated Statement of Profit and Loss in the periods when the hedged item is recognised in the Consolidated Statement of Profit and Loss or when the portion of the gain or loss is determined to be an ineffective hedge.

If a hedge of a forecast transaction subsequently results in the recognition of a non-financial asset or a non-financial liability, or a forecast transaction for a non-financial asset or a nonfinancial liability becomes a firm commitment for which cash flow hedge accounting is applied, the associated gains and losses that were recognized in hedging reserve are included in the initial cost or other carrying amount of the asset and liability.

Derivative financial instruments that do not qualify for hedge accounting and are outstanding at the Balance Sheet date are marked to market and gains or losses are recognised in the Consolidated Statement of Profit and Loss. Hedge accounting is discontinued when the hedging instrument expires or is sold, terminated or exercised, or no longer qualifies for hedge accounting. If a hedged transaction is no longer expected to occur, the net cumulative gain or loss recognised in hedging reserve is transferred to Consolidated Statement of Profit and Loss for the year.

For derivative instruments that are designated and qualify as a hedge of a net investment in a foreign currency, the gain or loss is reported in the Foreign Currency Translation Reserve as part of the exchange difference on translation of foreign operations to the extent it is effective. Any ineffective portions of net investment hedges are recognised in other income/expense in current earnings during the period of change. Under a hedge of a net investment, the cumulative gain or loss remains in the Foreign Currency Translation Reserve when the hedging instrument expires or is sold, terminated or exercised, or when the hedge



942837 EX99 1 213 **VEDANTA LIMITED** RR Donnelley ProFile 24-Jun-2015 09:09 EST hkrdoc1 11.6.19 HKR aquim0ma

SNG HTM ESS

charges such as brokerage, fees and duties.

(m) Issue expenses

FORM 6-K

Expenses of debenture / bond / floating rate note issued are charged to Statement of Profit and Loss over the tenure of the instrument. Expenses related to equity and equity related instruments are adjusted against the securities premium account.

Derivative instruments (n)

The Group enters into forwards, options, swaps contract and other derivative financial instruments. in order to hedge its exposure to foreign exchange, interest rate and commodity price risks. The Group neither holds nor issues any derivative financial instruments for speculative purposes.

The premium and discount arising at inception of forward contracts is amortised as expense or income over the life of the contract.

Changes in the fair value of derivatives that are designated and qualify as fair value hedges are recorded in the

no longer qualifies for hedge accounting or the Company revokes designation of the hedge relationship. The cumulative gain or loss is recognised in the Consolidated Statement of Profit and Loss as part of the profit / loss on disposal when the net investment in the foreign operation is disposed.

(0) Taxation

Tax expense comprises current and deferred tax. Current tax is determined on the basis of taxable income and tax credits computed for each of the entities in the Group in accordance with the provisions of applicable tax laws of the respective jurisdiction where the entities are located. Current tax is net of credit for entitlement for Minimum Alternate Tax.



 VEDANTA LIMITED
 RR Donnelley ProFile
 hkrdoc1 11.6.19
 HKR pf_rend
 24-Jun-2015 02:33 EST
 942837 EX99_1 214
 33

 FORM 6-K
 SNG
 HTM ESS
 00

Page 1 of 2

Vedanta Limited (formerly known as Sesa Sterlite Ltd. / Sesa Goa Ltd.)

Annual Report 2014-15

Notes

forming part of the consolidated financial statements as at and for the year ended March 31, 2015

Minimum Alternate Tax (MAT) paid in accordance with the tax laws, which gives future economic benefits in the form of adjustment to future income tax liability, is considered as an asset, if there is convincing evidence that individual entities in the Group will pay normal income tax. Accordingly, MAT is recognised as an asset in the Balance Sheet when it is probable that future economic benefit associated with it will flow to the entities in the Group.

Deferred tax is recognised on timing differences, being the differences between the taxable income and the accounting income that originate in one period and are capable of reversal in one or more subsequent periods. Deferred tax is measured using the tax rates and the tax laws enacted or substantively enacted as at the reporting date. Deferred tax liabilities are recognised for all timing differences. Deferred tax assets are recognised for timing differences of items other than unabsorbed depreciation and carry forward losses only to the extent that reasonable certainty exists that sufficient future taxable income will be available against which these can be realised. However, if there are unabsorbed depreciation, carry forward of losses and items relating to capital losses, deferred tax assets are recognised only if there is virtual certainty supported by convicing evidence that there will be sufficient future taxable income available to realise the assets. Deferred tax assets and liabilities are offset if such items relate to taxes on income levied by the same governing tax laws and the Company has a legally enforceable right for such set off. Deferred tax assets are reviewed at each Balance Sheet date for their realisability.

Current and deferred tax relating to items directly recognised in reserves, are recognised in reserves and not in the Consolidated Statement of Profit and Loss.

(p) Impairment of assets

The carrying values of assets / cash generating units, at each balance sheet date are reviewed for impairment, if any indication of impairment exists.

If the carrying amount of the assets exceed the estimated recoverable amount, impairment is recognised for such excess amount. The impairment loss is recognised as an expense in the Consolidated Statement of Profit and Loss, unless the asset is carried at revalued amount, in which case any impairment loss of the revalued asset is treated as a revaluation decrease to the extent a revaluation reserve is available for that asset.

When there is indication that an impairment loss recognised for an asset (other than a revalued asset) in earlier accounting periods no longer exists or may have decreased, such reversal of impairment loss is recognised in the Statement of Profit and Loss, to the extent the amount was previously charged to the Statement of Profit and Loss. In case of revalued assets such reversal is not recognised.

(q) Provisions, contingent liabilities and contingent

A provision is recognised when the Group has a present obligation as a result of past events and it is probable that an outflow of resources will be required to settle the obligation in respect of which a reliable estimate can be made. Provisions (excluding retirement benefits) are not discounted to their present value and are determined based on the best estimate required to settle the obligation at the Balance Sheet date. These are reviewed at each Balance Sheet date and adjusted to reflect the current best estimates. Contingent liabilities are not recognised but are disclosed in the financial statements. Contingent assets are neither recognised nor disclosed in the financial statements.

(r) Segment reporting

The Group identifies primary segments based on the nature of risks and returns, the organization structure and the internal reporting system. The operating segments are the segments for which separate financial information is available and for which operating profit / loss amounts are evaluated regularly by the Board of Directors in deciding how to allocate resources and in assessing performance.

The accounting policies adopted for consolidated segment reporting are in line with the accounting policies of the Group. Segment revenue, segment results, segment assets and segment liabilities have been identified to segments on the basis of their relationship to the operating activities of the segment.

Inter-segment revenue is accounted on the basis of transactions which are primarily determined based on market / fair value factors.

Revenue, expenses, assets and liabilities which relates to the Group as a whole and are not allocable to segments on reasonable basis have been included under "unallocated revenue / results / assets /liabilities".



 VEDANTA LIMITED
 RR Donnelley ProFile
 hkrdoc1 11.6.19
 HKR pf_rend
 24-Jun-2015 02:33 EST
 942837 EX99_1 214
 3'

FORM 6-K

SNG

HTMESS OC

Page 2 of 2

The recoverable amount is the greater of the net selling price and their value in use. Net selling price is the amount obtainable from the sale of an asset in an arm's length transaction between knowledgeable, willing parties, less the costs of disposal. Net selling price is determined as the present value of the estimated future cash flows expected to arise from the continued use of the asset, including any expansion prospects, and its eventual disposal, using assumptions that an independent market participant may take into account. Value in use is determined as the present value of the estimated future cash flows expected to arise from the continued use of the asset in its present form and its eventual disposal, discounted using an appropriate discount rate.

(s) Cash flow statement

Cash flows are reported using indirect method as set out in Accounting Standard (AS)-3 "Cash Flow Statement", whereby profit / (loss) before extraordinary items and tax is adjusted for the effects of transactions of non-cash nature and any deferrals or accruals of past or future cash receipts or payments. The cash flows from operating, investing and financing activities of the Group are segregated based on the available information.

Cash and cash equivalents

Cash comprises cash at bank and in hand and demand deposits with banks. Cash equivalents are short-term balances (with an original maturity of three months or less from the date of acquisition), highly liquid investments that are readily convertible into known amounts of cash and which are subject to insignificant risk of changes in value.



VEDANTA LIMITEDRR Donnelley ProFilehkrdoc1 11.6.19HKR aquim0ma24-Jun-2015 09:09 EST942837 EX99_1 2156FORM 6-KSNGrupee10 rupee8HTM ESS0

Page 1 of 2

We are VedantaCompany OverviewManagement OverviewStatutory ReportsFinancial StatementsConsolidated

Notes

forming part of the consolidated financial statements as at and for the year ended March 31, 2015

(t) Earnings per share

Basic earnings per share are calculated by dividing the net profit or loss after tax (including the post tax effect of extraordinary items, if any) for the year attributable to equity shareholders by the weighted average number of equity shares outstanding during the year. The weighted average number of equity shares outstanding during the year is adjusted for events of bonus issue, bonus element in a rights issue to existing shareholders, share split and reverse share split (consolidation of shares).

For the purpose of calculating diluted earnings per share, the net profit or loss after tax (including the post tax effect of extraordinary items, if any) for the year attributable to equity shareholders and the weighted average number of shares outstanding during the year are adjusted for the effects of all dilutive potential equity shares, if any.

(u) Leases

(i) Finance lease

Finance leases, which effectively transfer substantially all the risks and benefits incidental to ownership of the leased item, are capitalised at the lower of the fair value and present value of the minimum lease payments at the inception of the lease term and disclosed as leased assets. Lease payments are apportioned between the finance charges and reduction of the lease liability based on the implicit rate of return. Finance charges are recognised as an expense in the Consolidated Statement of Profit and Loss. Lease management fees, legal charges and other initial direct costs are capitalised.

If there is no reasonable certainty that the Group will obtain the ownership by the end of the lease term, capitalised leased assets are depreciated over the shorter of the estimated useful life of the asset or the lease term.

(ii) Operating lease

Leases where the lessor effectively retains substantially all the risks and benefits of ownership of the leased item, are classified as operating leases. Operating lease payments are recognised as an expense in the Consolidated Statement of Profit and Loss on a straight-line basis over the lease term.

(v) Restoration, rehabilitation and environmental

An obligation to incur restoration, rehabilitation and environmental costs arises when environmental disturbance is caused by the development or ongoing production of a mine/oil fields. Such costs are provided for and a corresponding amount is capitalised at the start of each project, as soon as the obligation to incur such costs arises. These costs are charged to the Consolidated Statement of Profit and Loss over the life of the operation through the depreciation of the asset. The cost estimates are reviewed periodically and are adjusted to reflect known developments which may have an impact on the cost estimates or life of operations. The cost of the related asset is adjusted for changes in the provision due to factors such as updated cost estimates, changes to lives of operations and new disturbance. The adjusted cost of the asset is depreciated prospectively over the lives of the assets/amortised over the proved and developed reserves to which they relate.

Costs for the restoration of subsequent site damage, which is caused on an ongoing basis during production, are charged to the Consolidated Statement of Profit and Loss as extraction progresses. Where the costs of site restoration are not anticipated to be material, they are expensed as incurred.

(w) Joint ventures

The Group participates in several Joint Ventures involving joint control of assets for carrying out oil and gas exploration, development and producing activities. The Group accounts for its share of the assets and liabilities of Joint Ventures along with attributable income and expenses in such Joint Ventures, in which it holds a participating interest.

(x) Operating cycle

Based on the nature of products / activities of the Group and the normal time between acquisition of assets and their realisation in cash or cash equivalents, the Group has determined its operating cycle as 12 months for the purpose of classification of its assets and liabilities as current and non-current.



VEDANTA LIMITED RR Donnelley ProFile 24-Jun-2015 09:09 EST hkrdoc1 11.6.19 HKR aquim0ma 942837 EX99 FORM 6-K HTM ESS OC Page 2 of 2 SNG

4 In respect of following items accounting policies followed by the subsidiary companies are different than that of the Company

<u>Item</u>		Particulars	As at March 31, 2015 (₹ in Crore)	Proportion to the Item
(a)	Fixed Assets	For the purpose of depreciation, in case of Hindustan Zinc Limited ("HZL"), additions and disposals are reckoned on the first day and last day of quarter respectively.		
		- Additions	989.92	7.65%
		- Disposals	23.52	1.25%
(b)	Inventory	Cairn (Consolidated) has determined cost of stores and spares as per FIFO method as against Weighted average method being followed by the Company.	906.53	49.03%
(c)	Depreciation	(i) Cairn (Consolidated) has provided depreciation on assets other than oil and gas assets based on useful lives assessed by the management as against that arrived at based on management assessment of independent technical evaluation of such lives in terms of Schedule II to the Companies Act, 2013 being followed by the Company.	772.56	10.79%
		(ii) HZL has charged depreciation on individual items of Plant & Machinery and vehicles costing upto ₹25,000/- as against the accounting policy followed by the company.	0.36	0.01%



VEDANTA LIMITEDRR Donnelley ProFilehkrdoc1
11.6.19HKR tarrm0ma24-Jun-2015 03:47 EST942837 EX99_1 21611.6.19FORM 6-KSNGrupee10
rupee80HTM ESS0.00

Page 1 of 2

Vedanta Limited (formerly known as Sesa Sterlite Ltd. / Sesa Goa Ltd.)

Annual Report 2014-15

Notes

forming part of the consolidated financial statements as at and for the year ended March 31, 2015

5 Share capital

		As at March 31	1, 2015	As at March 3	(t in Crore) 1, 2014
Part	ticulars	Number	Amount	Number	Amount
A.	Authorised equity share capital				
	Opening balance (equity shares of ₹ 1 each with voting rights)	51,260,000,000	5,126.00	1,000,000,000	100.00
	Add: Pursuant to the Scheme of Amalgamation (Refer note no. 40 for amalgamation during the year)*	10,100,000	1.01	50,260,000,000	5,026.00
	Closing balance	51,270,100,000	5,127.01	51,260,000,000	5,126.00

^{*} includes 10,000,000 shares of ₹ 1/- each increased pursuant to Scheme of Amalgamation with Sterlite Infra Limited subsequent to filing of the order with the Registrar of Companies on April 8, 2015.

	Authorised preference share capital				
	Opening balance	_		_	
	Add: Pursuant to the Scheme of Amalgamation				
	[preference shares of ₹ 10 each] (Refer note no. 40)	35,000,000	35.00	<u> </u>	
	Closing balance	35,000,000	35.00		
В.	Issued, subscribed and paid up				
	Opening balance [equity shares of Re. 1 each with				
	voting rights]	2,965,004,871	296.50	869,101,423	86.91
	Add: Issued pursuant to the Scheme of Amalgamation			2,095,903,448	209.59
	Closing balance *	2,965,004,871	296.50	2,965,004,871	296.50

^{*} includes 310,632 (Previous year 330,384) equity shares kept in abeyance. These shares are not part of listed equity capital.

C. Shares held by ultimate holding Company and its subsidiaries/associates

	As at March 31, 2015		As at March 31,2014	
Particulars	No. of Shares held	% of	No. of Shares held	% of
		holding		holding
Twin Star Holdings Limited	1,280,084,749	43.18	1,144,661,034	38.61
Twin Star Holdings Limited (2)	99,292,708	3.35	99,292,708	3.35
Finsider International Company Limited	401,496,480	13.54	401,496,480	13.54
Westglobe Limited	44,343,139	1.50	44,343,139	1.50
Welter Trading Limited	38,241,056	1.29	38,241,056	1.29
Total	1,863,458,132	62.86	1,728,034,417	58.29

- (1) All the above entities are subsidiaries of Volcan Investments Limited, the ultimate holding company.
- (2) Represented by 24,823,177 American Depository Shares ("ADS").



VEDANTA LIMITED RR Donnelley ProFile 24-Jun-2015 03:47 EST hkrdoc1 11.6.19 HKR tarrm0ma FORM 6-K SNG HTM ESS

Aggregate number of bonus shares issued, shares issued for consideration other than cash and shares bought D. back during the period of five years immediately preceding the reporting date

<u>Particulars</u>	As at March 31, 2015	As at March 31, 2014
Equity shares issued pursuant to Schemes of Amalgamation (in		
FY 2013-14)	2,095,903,448	2,095,903,448
Equity shares allotted as fully paid-up shares for consideration		
other than cash pursuant to the Scheme of Amalgamation (in		
FY 2010-11)	9,398,864	9,398,864

E. Details of shareholders holding more than 5% shares in the Company

	As at March 31, 2015		As at March 31	,2014
	No. of	% of	No. of	% of
<u>Particulars</u>	Shares	holding	Shares	holding
Twin Star Holdings Limited	1,280,084,749	43.18	1,144,661,034	38.61
Twin Star Holdings Limited #	99,292,708	3.35	99,292,708	3.35
Finsider International Company Limited	401,496,480	13.54	401,496,480	13.54
CITI Bank N. A. New York @	122,039,080	4.12	149,817,772	5.05

(Represented by ADS held as depository)

^{24,823,177} ADS, held by CITI Bank N.A. New York as a depository. Excludes ADS held on behalf of Twin Star Holdings Limited



VEDANTA LIMITEDRR Donnelley ProFilehkrdoc1 11.6.19HKR aquim0ma24-Jun-2015 09:09 EST942837 EX99_1 2177FORM 6-KSNGrupee10 rupee8HTM ESS0

Page 1 of 2

We are VedantaCompany OverviewManagement OverviewStatutory ReviewFinancial StatementsConsolidated

Notes

forming part of the consolidated financial statements as at and for the year ended March 31, 2015

F. Other disclosures

- (1) The Company has one class of equity shares having a par value of Re 1 per share. Each shareholder is eligible for one vote per share held and dividend as and when declared by the Company. The dividend proposed by the Board of Directors is subject to the approval of the shareholders in the ensuing Annual General Meeting, except in case of interim dividend which is paid as and when declared by the Board of Directors. In the event of liquidation of the Company, the holders of equity shares will be entitled to receive any of the remaining assets of the Company, after distribution of all preferential amounts, in proportion to their shareholding.
- (2) ADS shareholders do not have right to attend General meetings in person and also do not have right to vote. They

- are represented by depository, CITI Bank N.A. New York. As on March 31, 2015, 221,331,788 equity shares were held in the form of 55,332,947 ADS.
- by the Hon'ble High Court of Judicature at Mumbai, vide its order dated April 19, 2002 the erstwhile Sterlite Industries (India) Limited during 2002-2003 reduced its paid up share capital by 10.03 Crore. There are 219,214 equity shares of Re 1 each pending clearance from NSDL/CDSL. The Company has filed application in Hon'ble High Court of Mumbai to cancel these shares, the final decision on which is pending. Hon'ble High Court of Judicature at Mumbai, vide its interim order dated September 06, 2002 restrained any transaction with respect to subject shares.

6 Reserve & surplus

Particulars	As at March 31, 2015	(T in Crore) As at March 31, 2014
Capital reserve	March 31, 2013	March 31, 2014
Balance at the beginning of the year	1.96	0.25
Add: Pursuant to the Scheme of Amalgamation (Refer note		
no. 40 for current year and note no. 36 for previous year)	129.80	1.71
Balance as at the end of the year	131.76	1.96
Capital reserve on consolidation		
Balance as at the beginning and at the end of the year	9.87	9.87
Preference share redemption reserve		
Balance at the beginning of the year	76.88	
Add: Pursuant to the Scheme of Amalgamation (Refer note		
no. 36)		76.88
Balance as at the end of the year	76.88	76.88
Capital redemption reserve		
Balance at the beginning of the year	4.79	
Add: Pursuant to the Scheme of Amalgamation (Refer note		
no. 36)	_	1.52
Add: Transferred from General reserve	<u> 18.71</u>	3.27
Balance as at the end of the year	23.50	4.79
Securities premium account		
Balance as at the beginning of the year	19,964.95	1,869.42
Add: Pursuant to the Scheme of Amalgamation (Refer note		
no. 36)		18,095.53
Balance as at the end of the year	19,964.95	19,964.95
Debenture redemption reserve		-
Balance as at the beginning of the year	423.97	_
Add: Pursuant to the Scheme of Amalgamation (Refer note no. 36)	_	258.58



2.77

942837 EX99_1 217 **VEDANTA LIMITED** 24-Jun-2015 09:09 EST RR Donnelley ProFile HKR aquim0ma hkrdoc1 11.6.19 FORM 6-K HTM ESS SNG

statement of profit and loss Balance as at the end of the year

			Page :
Add: Transferred from Surplus in consolidated statement of profit and loss	340.01	318.37	
Less: Transferred to Surplus in consolidated statement of profit and loss	(60.00)	(152.98)	
Balance as at the end of the year	703.98	423.97	
Legal reserve*			
Balance as at the beginning of the year	2.77		
Add: Pursuant to the Scheme of Amalgamation (Refer note no. 36)	_	0.12	
Add: Amount transferred from surplus in consolidated			

2.77



VEDANTA LIMITEDRR Donnelley ProFilehkrdoc1 11.6.19HKR robie0ma24-Jun-2015 03:26 EST942837 EX99_1 2188FORM 6-KSNGrupee8 rupee8HTM ESS0

Page 1 of 2

Vedanta Limited (formerly known as Sesa Sterlite Ltd. / Sesa Goa Ltd.)

Annual Report 2014-15

Notes

forming part of the consolidated financial statements as at and for the year ended March 31, 2015

6 Reserve & surplus

	As at	(₹ in Crore) As at
<u>Particulars</u>	March 31, 2015	March 31, 2014
General reserve		
Balance as at the beginning of the year	19,144.12	9,072.32
(Less) / Add: Pursuant to the Scheme of Amalgamation		
(Refer note no. 40 for current year and note no. 36 for	(20.25)	0.066.00
previous year)	(20.25)	9,066.90
Add: Amount transferred from surplus in consolidated		1 000 17
statement of profit and loss	(10.71)	1,008.17
Less: Transferred to Capital redemption reserve	(18.71)	(3.27)
Balance as at the end of the year	19,105.16	19,144.12
Hedging reserve	55.0 2	
Balance as at the beginning of the year	57.23	_
Add: Pursuant to the Scheme of Amalgamation (Refer note no. 36)	_	41.07
(Less) / Add: Effect of foreign exchange rate variations on hedging instrument outstanding at the end of the year [net of deferred tax ₹ 1.62 Crore (Previous year ₹ 33.82		
Crore)]	(25.37)	65.69
Less: Amount transferred to Consolidated statement of profit	(23.57)	05.07
and loss [net of deferred tax ₹ 33.82 Crore (Previous year		
₹ Nil)]	(57.23)	(49.53)
Balance as at the end of the year	(25.37)	57.23
Deferred government grant		
Balance as at the beginning of the year	_	_
Add: Pursuant to the Scheme of Amalgamation (Refer note		0.10
no. 36)	_	0.10
Less: Amount transferred to Consolidated statement of profit		(0.10)
and loss		(0.10)
Balance as at the end of the year		
Surplus in consolidated statement of profit and loss	40 40 T 0 C	(220 00
Balance as at the beginning of the year	29,297.86	6,330.98
(Less) / Add: Pursuant to the Scheme of Amalgamation	(129.80)	18,960.71
(Refer note no. 40 for current year and note no. 36 for previous year)		
(Less) / Add: (Loss) / Profit for the year	(15,645.77)	6,298.51
Add: Transferred from Debenture redemption reserve	60.00	152.98
Less: Transferred to Debenture redemption reserve	(340.01)	(318.37)
Add: Impact on account of change in minority interest during		
the year	_	36.54
Less: Interim dividend [dividend per share ₹ 1.75 (Previous		
year ₹ 1.50)]	(518.82)	(444.70)
Less: Tax on Interim dividend [net of dividend from a		
subsidiary u/s 115 (O) of Income Tax Act, 1961]	(183.98)	(189.09)
Less: Proposed dividend [dividend per share ₹ 2.35		/=
(Previous year ₹ 1.75)]	(696.78)	(518.88)
Less: Tax on proposed dividend [net of dividend from a	(21 (50)	
subsidiary u/s 115 (O) of Income Tax Act, 1961]	(214.79)	_
Less: Depreciation adjustment consequent to revision in	(40 04)	
useful life (Refer note no. 33) Less: Transferred to General reserve	(48.84)	(1,008.17)
Less: Transferred to General reserve Less: Transferred to Legal reserve		(2.65)
	11 570 07	
Balance as at the end of the year	11,579.07	29,297.86



VEDANTA LIMITED RR Donnelley ProFile hkrdoc1 11.6.19 HKR robie0ma 24-Jun-2015 03:26 EST 942837 EX99_1 218 8*
FORM 6-K SNG rupee8 HTM ESS 0C
Page 2 of 2

Foreign currency translation reserve		
Balance as at the beginning of the year	3,727.76	105.65
Add: Pursuant to the Scheme of Amalgamation (Refer note		
no. 36)	_	648.18
(Less)/ Add: Effect of foreign exchange rate variations		
during the year	(1,721.56)	2,973.93
Balance as at the end of the year	2,006.20	3,727.76
Total	53,578.77	72,712.16

^{*} Legal reserve is created at Fujairah Gold FZC in accordance with free zone regulations



VEDANTA LIMITEDRR Donnelley ProFilehkrdoc1
11.6.19HKR aquim0ma24-Jun-2015 09:09 EST942837 EX99_1 2199FORM 6-KSNGrupee10
rupee8HTM ESS0

Page 1 of 2

We are VedantaCompany OverviewManagement OverviewStatutory ReportsFinancial StatementsConsolidated

Notes

forming part of the consolidated financial statements as at and for the year ended March 31, 2015

7 Long-term borrowings*

Particulars	As at March 31, 2015	(₹ in Crore) As at March 31, 2014
Secured	17th CH 01, 2015	March 51, 2011
Redeemable Non Convertible Debentures ^a	10,350.00	8,300.00
Term loans from banks ^b	21,621.99	18,501.54
Foreign currency loans from banks ^c	3,129.54	4,524.84
Buyers' credit from banks ^d	311.31	99.21
Unsecured		
Deferred sales tax liability ^e	133.16	138.57
Buyers' credit from banks ^f	269.21	_
Loans and advances from related partiesg (Refer note no. 44)	16,209.99	23,401.61
Total	52,025.20	54,965.77

^{*} Includes share of Joint ventures ₹ 0.01 Crore (Previous year: ₹ 0.01 Crore)

Terms & conditions of Long-term borrowings

- Secured Redeemable Non Convertible Debentures (NCDs) includes:
 - (i) 9.10% NCDs issued by the Company of

 ₹ 2,500.00 Crore. These NCDs are secured by way
 of mortgage on the immovable property of the
 Company situated at Tuticorin in the State of
 Tamilnadu and also by way of first ranking pari
 passu charge over the tangible and intangible
 movable fixed assets, both present and future of
 Jharsuguda 2,400 MW power plant with a security
 cover of 1.25 times on the face value of
 outstanding NCDs at all times during the tenure of
 the NCDs. These NCDs are redeemable on
 April 5, 2023. The debenture holders of these
 NCDs and the Company have put and call option
 at the end of the 5 years from the respective date
 of the allotment of the NCDs.
 - NCDs issued by the Company for an aggregate (ii) amount of ₹2,000.00 Crore. Out of these, ₹ 1,000.00 Crore NCDs are issued at a coupon rate of 9.40% per annum, while another ₹ 1,000.00 Crore NCDs have been issued at a coupon rate of 9.24% per annum. These NCDs are secured by way of mortgage on the immovable property of the Company situated at Sanaswadi in the State of Maharashtra and also by way of hypothecation on the movable fixed assets of Jharsuguda 2,400 MW Power plant with a security cover of 1.25 times on the face value of outstanding NCDs at all times during the currency of NCDs. These NCDs are redeemable in tranches of ₹ 500.00 Crore each on December 20, 2022, December 6, 2022,
- NCDs issued by the Company of ₹ 1,200.00 Crore (iv) in two tranches of ₹750.00 Crore and ₹450.00 Crore, with an interest rate of 9.17% per annum. These NCDs are secured by way of mortgage on the immovable property of the Company situated at Tuticorin in the State of Tamilnadu and also by way of first pari passu charge over the movable fixed assets of Lanjigarh refinery expansion project including 210 MW power plant project, with a security cover of 1.25 times on the face value of outstanding NCDs at all times during the tenure of the NCD. These NCDs are redeemable on July 4, 2023 for ₹ 750.00 Crore and on July 5, 2023 for ₹ 450.00 Crore. The debenture holders of these NCDs and the Company have put and call option at the end of the 5 years from the respective date of the allotment of the NCDs.
- 9.36% NCDs of ₹ 1,500.00 Crore issued by Iron (v) ore division in two tranches of ₹ 975.00 Crore and ₹ 525.00 Crore during the current year. These NCDs are redeemable in two instalments of ₹ 975.00 Crore and ₹ 525.00 Crore payable on October 30, 2017 and December 30, 2017 respectively. These NCDs are secured by way of mortgage on the immovable property of the Company situated at Tuticorin in the State of Tamilnadu and also by way of first ranking pari passu charge over "movable fixed assets" in relation to the Company's Iron Ore business (Pig Iron & Met Coke assets) and Power Plant assets located in Goa and the Copper plant assets located at Tuticorin with a security cover of 1.25 times on the face value of outstanding NCDs at all times during the tenure of the NCDs.



VEDANTA LIMITED RR Donnelley ProFile 24-Jun-2015 09:09 EST hkrdoc1 11.6.19 HKR aquim0ma 942837 EX99

SNG

Page 2 of 2

HTM ESS

November 27, 2022 and October 25, 2022. In respect of all the four tranches of NCDs, the debenture holders and the Company have put and call option respectively at the end of the 5 years from the respective date of the allotment of the NCDs.

FORM 6-K

- 11.50% Non Convertible Debentures (NCDs) issued by Aluminium division of ₹ 133.33 Crore [including current maturity of long-term borrowings (Refer note no. 12)] are secured by first pari passu charge in favour of Debenture Trustees on the immovable properties situated at Mauje Ishwarpura, Taluka Kadi, District Mehsana, Gujarat and in the District of Kalahandi, Orissa. These NCDs are further secured by first pari passu charge over the fixed assets of 1MTPA Lanjigarh Alumina Refinery. These NCDs are redeemable on October 22, 2015.
- (vi) 12.25% NCDs issued by BALCO aggregating to ₹ 166.67 Crore (Previous year ₹ 333.34 Crore) [included in current maturity of long-term borrowings (Refer note no. 12)] are redeemable at par on November 17, 2015 secured by first pari passu charge on the movable and immovable properties of BALCO.
- (vii) NCD's issued by BALCO of ₹ 500.00 Crore in two tranches and are carrying an interest of 8.58% per annum and 8.60% per annum respectively [including current maturity of longterm borrowings of ₹250.00 Crore (Refer note no. 12)]. These are redeemable at par in two equal instalments on November 30, 2015 and May 31, 2016 and are secured by first pari passu charge over Fixed Assets of BALCO.



VEDANTA LIMITED RR Donnelley ProFile hkrdoc1 HKR tarrm0ma 24-Jun-2015 04:00 EST 942837 EX99_1 220

SNG rupee10 HTM ESS 0

Page 1 of 2

Vedanta Limited (formerly known as Sesa Sterlite Ltd. / Sesa Goa Ltd.)

Annual Report 2014-15

Notes

FORM 6-K

forming part of the consolidated financial statements as at and for the year ended March 31, 2015

- (viii) 10.25% NCDs issued by BALCO during the year aggregating ₹ 500.00 Crore redeemable at par on August 7, 2017. These are secured by first pari passu charge on the fixed assets of BALCO.
- (ix) 9.8% NCDs issued by TSPL on a private placement basis aggregrating to ₹ 1,500.00 Crore. These NCDs have a tenure of 13 years from the respective date of allotment, repayable in twelve equal quarterly instalments after 10 years of allotment and secured by first pari passu charge on the assets of TSPL both present and future, with a minimum asset cover of 1.25 times during the lifetime of the NCDs (including the Debt Service Reserve Account). The redemption of these NCDs will start from March 9, 2021.
- (x) NCDs issued by TSPL during the year aggregating ₹ 120.00 Crore, ₹ 180.00 Crore and ₹ 200.00 Crore on a private placement basis and carrying an interest of 9.6% per annum, 9.7% per annum and 9.27% per annum respectively and repayable on September 16, 2016, September 18, 2017 and November 10, 2017. These are secured by first pari passu charge on the movable assets of TSPL both present and future, with a minimum asset cover of 1.1 times during the lifetime of the NCDs.
- (xi) NCDs issued by TSPL during the year aggregating to ₹325.00 Crore on a private placement basis and carrying an interest of 8.91% per annum and repayable on April 27, 2018. These are secured by first pari passu charge on the movable assets of TSPL both present and future, with a minimum asset cover of 1.1 times during the lifetime of the NCDs.
- (xii) 9% NCDs issued by VGCB of ₹300.00 Crore [including current maturity of long term borrowings of ₹225.00 Crore (Refer note no. 12)]. These NCDs are redeemable on May 6, 2016, and also carry a put and call option excercisable at the end of 2nd year, May 6, 2015. The NCDs are secured 1.1 times of the face value of outstanding debentures, by way of charge on the fixed assets of the VGCB.
- b) Term loans from banks under secured borrowings includes:
 - (i) Loan from State Bank of India taken by Aluminium division amounting to ₹ 4,332.50 Crore [including current maturity of long-term borrowings ₹ 187.50 Crore (Refer note no. 12)] at an interest rate of 10.60% per annum. The loan is secured by (i) first pari passu charge by way of hypothecation of all present and future movable

- (iii) Loan of ₹250.00 Crore taken by Aluminium division from Vijaya Bank at an interest rate of 10.50% per annum. The loan is secured by (i) first pari passu charge by way of hypothecation of all present and future movable fixed asset of Aluminium division, and (ii) first pari passu charge by way of mortgage on all present and future immovable fixed asset (including leasehold land, if any) acquired or to be acquired for the Aluminium division. The loan is repayable as ₹75.00 Crore in February 2017, ₹87.50 Crore in February 2018 and ₹87.50 Crore in February 2019.
- (iv) Loan of ₹500.00 Crore taken by Aluminium division from Corporation Bank at an interest rate of 10.50% per annum. The loan is secured by (i) first pari passu charge by way of hypothecation of all present and future movable fixed asset of Aluminium division (ii) first pari passu charge by way of mortgage on all present and future immovable fixed asset (including leasehold land, if any) acquired or to be acquired for the Aluminium division. The loan is repayable as ₹150.00 Crore in February 2017, ₹175.00 Crore in February 2018 and ₹175.00 Crore in February 2019.
- (v) Loan of ₹500.00 Crore taken by Aluminium division from Bank of India at an interest rate of 10.50% per annum. The loan is secured by (i) first pari passu charge by way of hypothecation of all present and future movable fixed asset of Aluminium division (ii) first pari passu charge by way of mortgage on all present and future immovable fixed asset (including leasehold land, if any) acquired or to be acquired for the Aluminium division. The loan is repayable as ₹150.00 Crore in February 2017, ₹175.00 Crore in February 2019.
- (vi) Loan of ₹500.00 Crore taken by Aluminium division from Syndicate Bank at an interest rate of 10.50% per annum. The loan is secured by (i) first pari passu charge by way of hypothecation of all present and future movable fixed asset of Aluminium division (ii) first pari passu charge by way of mortgage on all present and future immovable fixed asset (including leasehold land, if any) acquired or to be acquired for the Aluminium division. The loan is repayable as ₹150.00 Crore in February 2017, ₹175.00 Crore in February 2019.
- (vii) Loan from Union Bank of India taken by



24-Jun-2015 04:00 EST **VEDANTA LIMITED** RR Donnelley ProFile hkrdoc1 11.6.19 HKR tarrm0ma 942837 EX99 1 220 FORM 6-K SNG

fixed asset of Aluminium division, and (ii) first pari passu charge by way of mortgage on all present and future immovable fixed asset (including leasehold land, if any) acquired or to be acquired for the Aluminium division. The loan is repayable as ₹ 187.50 Crore within one year, ₹250.00 Crore within second year, ₹2,000.00 Crore within third to fifth year and ₹ 1,895.00 Crore after fifth year.

Loan of ₹250.00 Crore taken by Aluminium (ii) division from Axis Bank at an interest rate of 10.40% per annum. The loan is secured by (i) first pari passu charge by way of hypothecation of all present and future movable fixed asset of Aluminium division, and (ii) first pari passu charge by way of mortgage on all present and future immovable fixed asset (including leasehold land, if any) acquired or to be acquired for the Aluminium division. The loan is repayable as ₹ 75.00 Crore in February 2017, ₹ 87.50 Crore in February 2018 and ₹87.50 Crore in February 2019.

Aluminium division amounting to ₹ 985.00 Crore [including current maturity of long-term borrowings ₹ 100.00 Crore (Refer note no. 12)] at an interest rate of 10.40% per annum. The loan is secured by (i) first pari passu charge by way of hypothecation of all present and future movable fixed asset of Aluminium division (ii) first pari passu charge by way of mortgage on all present and future immovable fixed asset (including leasehold land, if any) acquired or to be acquired for the Aluminium division. The loan is repayable as ₹ 100.00 Crore within one year, ₹ 140.00 Crore within second year, ₹ 660.00 Crore within third to fifth year and ₹85.00 Crore after fifth year.

(viii) Loan from Bank of India taken by Aluminium division amounting to ₹ 1,905.00 Crore [including current maturity of long-term borrowings ₹ 200.00 Crore (Refer note no. 12)] at an interest rate of 10.50% per annum. The loan is secured by (i) first pari passu charge by way of hypothecation of all present and future movable fixed asset of Aluminium division (ii) first pari passu charge by way of mortgage on all present and future immovable fixed asset (including leasehold land, if any) acquired or to be acquired for the Aluminium division. The loan is repayable as ₹ 200.00 Crore within one year, ₹ 280.00 Crore within second year, ₹ 1,320.00 Crore within third to fifth year and ₹ 105.00 Crore after fifth year.



VEDANTA LIMITEDRR Donnelley ProFilehkrdoc1 11.6.19HKR aquim0ma24-Jun-2015 09:09 EST942837 EX99_1 2217FORM 6-KSNGrupee10HTM ESS0

Page 1 of 2

We are VedantaCompany OverviewManagement OverviewStatutory ReportsFinancial StatementsConsolidated

Notes

forming part of the consolidated financial statements as at and for the year ended March 31, 2015

- (ix) Loan from Syndicate Bank taken by Aluminium division amounting to ₹ 1,014.75 Crore [including current maturity of long-term borrowings ₹ 102.50 Crore (Refer note no. 12)] at an interest rate of 10.50% per annum. The loan is secured by (i) first pari passu charge by way of hypothecation of all present and future movable fixed asset of Aluminium division (ii) first pari passu charge by way of mortgage on all present and future immovable fixed asset (including leasehold land, if any) acquired or to be acquired for the Aluminium division. The loan is repayable as ₹ 102.50 Crore within one year, ₹ 143.50 Crore within second year, ₹ 676.50 Crore within third to fifth year and ₹ 92.25 Crore after fifth year.
- (x) Loan from Bank of Baroda taken by Aluminium division amounting to ₹ 1,980.00 Crore [including current maturity of long-term borrowings ₹ 200.00 Crore (Refer note no. 12)] at an interest rate of 10.50% per annum. The loan is secured by (i) first pari passu charge by way of hypothecation of all present and future movable fixed asset of Aluminium division (ii) first pari passu charge by way of mortgage on all present and future immovable fixed asset (including leasehold land, if any) acquired or to be acquired for the Aluminium division. The loan is repayable as ₹ 200.00 Crore within one year, ₹ 280.00 Crore within second year, ₹ 1,320.00 Crore within third to fifth year and ₹ 180.00 Crore after fifth year.
- (xi) Loan from State Bank of Bikaner and Jaipur taken by Aluminium division amounting to ₹495.00 Crore [including current maturity of long-term borrowings ₹ 50.00 Crore (Refer note no. 12)] at an interest rate of 10.50% per annum. The loan is secured by (i) first pari passu charge by way of hypothecation of all present and future movable fixed asset of Aluminium division (ii) first pari passu charge by way of mortgage on all present and future immovable fixed asset (including leasehold land, if any) acquired or to be acquired for the Aluminium division. The loan is repayable as ₹ 50.00 Crore within one year, ₹ 70.00 Crore within second year, ₹ 330.00 Crore within third to fifth year and ₹ 45.00 Crore after fifth year.
- (xii) Loan of ₹ 937.50 Crore [including ₹ 250.00 Crore of current maturity of long-term borrowings (Refer note no. 12)] taken during the year by Jharsuguda 2,400 MW power plant from Canara Bank at an interest rate of 10.50% per annum. The loan is secured by way of second pari passu charge on specific fixed assets of Jharsuguda 2,400 MW

- agent) taken by TMHL. The loan carries an interest rate of LIBOR plus 275 basis points and is due for repayment in four equal annual installments starting from June 2015. The facility is guaranteed by Vedanta Resources Plc. Further TEHL has pledged all the shares it holds in TMHL as security for this loan.
- Term loan of ₹ 3,129.54 Crore (US\$ 500 million) from Standard Chartered Bank and First Gulf Bank PJSC taken by TMHL of which US\$ 250 million is under a commodity murabaha structure (Islamic financing) and balance US\$250 million is under a conventional loan structure. The loan of ₹ 1,799.49 Crore (US\$ 287.50 million) carries an interest rate of LIBOR plus 275 basis points with an average maturity of 5 years from initial drawdown and the loan of ₹ 1,330.05 Crore (US\$ 212.50 million) carries an interest rate of LIBOR plus 340 basis points with an average maturity of 6 years from initial drawdown. The facility is guaranteed by Vedanta Resources Plc. 100% shares of TMHL (held by TEHL) have been pledged as security for this facility.
- c) Foreign Currency Loans from banks under secured borrowings includes:
 - External Commercial Borrowings ("ECB") of Aluminium division aggregating ₹ 3,408.41 Crore (US\$ 544.55 million) [including current maturity of long-term borrowings of ₹ 1,530.69 Crore (Refer note no. 12)] in two tranches at an interest rate of LIBOR plus 170 basis points for ₹ 3,129.54 Crore (US\$ 500.00 million) and LIBOR plus 129 basis points for ₹278.87 Crore (US\$ 44.55 million). The ECB on US\$ 500 million is payable in three annual instalments on April 21, 2015 and April 21, 2016 for US\$ 200 million each and on April 21, 2017 for US\$ 100 million. The loan of US\$ 44.50 million is due on July 24, 2015. The ECB is secured by all present and future movable asset of Aluminium division including its movable plant and machinery, equipment, spare tools and accessories and other movable whether installed or not and all replacements thereof and additions thereof whether by way of substitution, addition, replacement, conversion or otherwise howsoever together with all benefits, rights and incidental attached thereto which are now owned or to be owned in the future by the borrower.
 - (ii) ECB of BALCO aggregating ₹ 1,251.82 Crore at a coupon rate linked to 6 month LIBOR plus 290 basis points. The ECB is repayable in three annual installments due in August 2016, August 2017 and



VEDANTA LIMITED RR Donnelley ProFile hkrdoc1 HKR aquim0ma 24-Jun-2015 09:09 EST 942837 EX99_1 221 7*

SNG rupee10 HTM ESS 00

Page 2 of 2

power plant except agricultural land. The loan is repayable in fifteen equal quarterly instalments of ₹ 62.50 Crore each.

FORM 6-K

- (xiii) Loan of ₹ 500.00 Crore taken during the year by TSPL at an interest rate of 10.1% per annum [including current maturity of long-term borrowings ₹ 44.00 Crore (Refer note no. 12)] with a tenure of 86 months and repayment on quarterly basis starting from December 31, 2015. The loan is secured by way of first charge on pari passu basis on all the movable and immovable assets of TSPL.
- (xiv) Term loan of ₹7,510.90 Crore (US\$ 1,200 million) [including current maturity of long-term borrowings ₹2,034.20 Crore (Refer note no. 12)] from Standard Chartered Bank (as facility

August 2018. The facility is secured by first pari passu charges on all the fixed assets (excluding land) of the BALCO, both present and future along with secured lenders.

- Buyers Credit from Banks under secured borrowings includes:
 - (i) ₹343.87 Crore availed by BALCO at an interest rate of LIBOR plus 120 basis points [including current maturity of long-term borrowings ₹32.56 Crore (Refer note no. 12)] and secured by exclusive charge on assets to be imported under the facilities.
 - (ii) ₹ 5.33 Crore taken from ICICI Bank by TSPL at an interest rate of 12 month LIBOR plus 87 basis points [included in current maturity of long-term borrowings (Refer note no. 12)] and secured by first charge on pari passu basis on all the movable assets of TSPL. These buyers credit are repayable on June 23, 2015.
 - (iii) ₹89.85 Crore taken by VGCB from Axis Bank Limited at an interest rate ranging from 0.85% per annum to 2.24% per annum [included in current maturity of long-term borrowings (Refer note no. 12)] and secured by exclusive charge on the assets of VGCB imported under this facility.



VEDANTA LIMITEDRR Donnelley ProFilehkrdoc1 11.6.19HKR nidem0ma24-Jun-2015 04:30 EST942837 EX99_1 2225FORM 6-KSNGrupee10 rupee8HTM ESS0

Page 1 of 2

Vedanta Limited (formerly known as Sesa Sterlite Ltd. / Sesa Goa Ltd.)

Annual Report 2014-15

Notes

forming part of the consolidated financial statements as at and for the year ended March 31, 2015

- e) Unsecured deferred sales tax liability of ₹ 138.58 Crore [including current maturity of long-term borrowings ₹ 5.42 Crore (Refer note no. 12)] outstanding as at March 31, 2015 is currently repayable in monthly instalments till March 2027.
- f) Unsecured Buyers Credit from banks includes:
 - (i) ₹ 179.34 Crore taken from Yes Bank by TSPL at an interest rate of 6 month LIBOR plus 53 basis points [included in current maturity of long-term borrowings (Refer note no. 12)]. These buyers credit are repayable from July 2015 to October 2015.
 - (ii) ₹25.43 Crore taken from ICICI Bank by TSPL at an interest rate of 3 month LIBOR plus 140 basis points. The facility has

- been utilised for rollover of Buyers Credit completing 3 years in March 15 for further period of 2 years. These buyers credit are repayable in March 2017.
- (iii) ₹ 243.78 Crore taken from Axis Bank by TSPL at an interest rate of 3 month LIBOR plus 150 basis points. The facility has been utilised for rollover of Buyer's Credit completing 3 years in January 15 for further period of 2 years. These buyers credit are repayable in December 2016 and January 2017.
- g) Loan from Vedanta Resources Jersey II Limited amounting to ₹ 16,209.99 Crore (US\$ 2,589.84 million) at an average interest rate of 7.34% per annum. The said loan is repayable from May 2016 to May 2023.
- h) The Group has not defaulted in the repayment of loans and interest as at Balance Sheet date.

8 Deferred tax liabilities (Net)

Partic	ulars	As at March 31, 2015	(₹ in Crore) As at March 31, 2014
(a)	Majorcomponents of deferred tax arising on account of		
	timing differences are:		
	Deferred tax liability		
	On difference between book depreciation and tax depreciation	6,119.77	5,934.80
	On hedging reserve	1.37	37.25
	Others	4.34	21.69
	Total	6,125.48	5,993.74
	Deferred tax asset		
	On employee benefits	115.84	124.58
	Provision for doubtful advances	193.44	85.73
	Unabsorbed business depreciation*	2,379.18	2,768.30
	Carry forward business losses*	2.75	95.69
	Hedging reserve	3.57	_
	Others	101.03	184.26
	Total	2,795.81	3,258.56
	Deferred tax liabilities (net)	3,329.67	2,735.18
(b)	Classifiedon a Company wise basis		
	(i) Deferred tax liability	3,330.91	2,760.39
	(ii) Deferred tax asset	1.24	25.21
	Total	3,329.67	2,735.18

^{*} The recognition of deferred tax assets on unabsorbed depreciation and carry forward business losses has been restricted to the extent of deferred tax liability on account of timing difference in respect of depreciation, the reversal of which is virtually certain.



9_1 222 5* HTM ESS 0C Page 2 of 2 **VEDANTA LIMITED** RR Donnelley ProFile 24-Jun-2015 04:30 EST hkrdoc1 11.6.19 HKR nidem0ma 942837 EX99_1 222 FORM 6-K SNG

9 Other long-term liabilities*

Particulars Others	As at <u>March 31, 2015</u>	(T in Crore) As at March 31, 2014
Payables for purchase of fixed assets	1,046.52	1,141.80
Security deposits from vendors and others	84.56	44.03
Fair value derivative hedging payable	4.49	174.46
Other liabilities	88.57	39.19
Total	1,224.14	1,399.48

^{*} Includes share of Joint ventures ₹ 0.01 Crore (Previous year: ₹ 0.01 Crore)



VEDANTA LIMITED RR Donnelley ProFile HKR aquim0ma 24-Jun-2015 09:09 EST hkrdoc1 11.6.19 942837 EX99_1 223 FORM 6-K SNG HTM ESS

Page 1 of 1

Company Management Financial Statutory We are Vedanta Review Overview Reports Statements

Consolidated

forming part of the consolidated financial statements as at and for the year ended March 31, 2015

10 Long-term provisions*

Particulars	As at March 31, 2015	(T in Crore) As at March 31, 2014
Provision for employee benefits ^a	199.73	187.68
Provision for restoration, rehabilitation and environmental		
costs ^b	2,141.91	4,015.16
Total	2,341.64	4,202.84

- Includes share of Joint ventures ₹ 0.08 Crore (Previous year: ₹ 0.08 Crore)
- a) Includes gratuity, compensated absences, etc.
- Provision for restoration, rehabilitation and environmental costs b)

		(₹ in Crore)
	As at	As at
	March 31, 2015	March 31, 2014
Opening Balance	4,015.16	3.57
Pursuant to the Scheme of Amalgamation		775.76
On acquisition	_	3,194.53
Additions during the year	59.68	41.30
Reversed during the year	(1,529.51)	
Paid during the year	(0.25)	
Exchange differences on restatement	(133.16)	
Current portion of Long-term provision	(270.01)	
Closing balance	2,141.91	4,015.16

11 **Short-term borrowings**

		(₹ in Crore)
D	As at	As at
Particulars	March 31, 2015	March 31, 2014
Secured		
Buyers' credit from banks ^a	5,678.83	5,606.06
Loans repayable on demand from banks ^b	48.98	70.46
Working capital loan ^c	2.99	36.56
Term loan from banks	_	1,000.00
Export packing credit	_	49.00
Unsecured		
Buyers' credit from banks	4,475.38	2,947.72
Suppliers' credit	39.95	1,354.60
Commercial paper	8,105.00	5,040.00
Loans repayable on demand from banks	192.92	16.49
Working capital loan	45.06	186.22
Packing credit from banks	720.84	491.48
Loans from banks	630.76	595.94
Total	19,940.71	17,394.53



VEDANTA LIMITEDRR Donnelley ProFilehkrdoc1
11.6.19HKR nidem0ma24-Jun-2015 04:30 EST942837 EX99_1 2247FORM 6-KSNGrupee10
rupee8HTM ESS0

Page 1 of 2

Vedanta Limited (formerly known as Sesa Sterlite Ltd. / Sesa Goa Ltd.)

Annual Report 2014-15

Notes

forming part of the consolidated financial statements as at and for the year ended March 31, 2015

Terms & conditions of Short-term borrowings

- a) Buyers' credit from banks under secured borrowings includes:
 - (i) ₹ 1,845.54 Crore of Aluminium division at an interest rate of LIBOR plus 22- 55 basis points secured by exclusive charge on the assets of Jharsuguda Aluminium imported under facility and first charge on current assets of Aluminium division on pari passu basis.
 - (ii) ₹2,800.00 Crore of Copper India at an interest rate of 0.68% per annum secured by way of first charge by hypothecation on the entire stock of raw materials, work-in-progress and all semi-finished, finished, manufactured articles together with all stores, components and spares, both present and future book debts, outstanding monies, receivables, claims and bills arising out of sale etc. and such charge in favour of the banks ranking pari passu inter se, without any preferences or priority to one over other(s) in any manner.
 - (iii) ₹ 168.84 Crore at the Jharsuguda 2,400 MW power plant at an interest rate ranging from 0.52% to 0.86% per annum secured against first pari passu charge on entire current assets of Jharsuguda 2,400 MW power plant.
 - (iv) ₹251.87 Crore of BALCO secured by way of hypothecation on the stock of raw materials, workin-progress, semi-finished, finished products, consumables, stores and spares, bills receivables, book debts and all other movables, both present and future and assets to be imported under the facilities. The charges rank pari passu among banks under the multiple banking arrangements, both for fund based and non fund based facilities.
 - (v) ₹ 588.08 Crore of TSPL at an interest rate ranging from 0.47% to 0.93% per annum with a tenure from one year to

- three years and subservient charge on the current assets and movable fixed assets of TSPL.
- (vi) ₹ 24.50 Crore of VGCB at an interest rate ranging from 0.85% to 2.24% per annum and exclusive charge on the assets of VGCB imported under this facility. These buyers credit are repayable ranging from 15 months to 36 months with respective banks
- b) Loans repayable on demand from Banks under secured borrowings includes:
 - Cash Credit of ₹ 48.98 Crore of BALCO secured by way of hypothecation of stock of raw materials, work-in-progress, semi-finished, finished products, consumable stores and spares, bills receivables, book debts and all other movables, both present and future. The charges rank pari passu among banks under the multiple banking arrangements, both for fund based and non fund based facilities. Weighted average interest on cash credit utilization is 10.54% per annum (Previous year-10.98% per annum).
- c) Working capital loan under secured borrowings includes ₹ 2.99 Crore of BALCO secured by way of hypothecation of stock of raw materials, work-in-progress, semi-finished, finished products, consumable stores and spares, bills receivables, book debts and all other movables, both present and future. The charges rank pari passu among banks under the multiple banking arrangements, both for fund based and non fund based facilities. Weighted average interest rate is 10.00% per annum (Previous year- 10.20% per annum).
- d) The Group has not defaulted in the repayment of loans and interest as at Balance Sheet date.

12 Other Current Liabilities*

Particulars	As at March 31, 2015	(₹ in Crore) As at March 31, 2014
Current maturities of long-term borrowings ^a	5,786.39	8,205.74
Interest accrued but not due on borrowings	652.19	643.74
Fair value derivative hedging payable	268.51	726.47
Advance from customers	317.00	378.78
Unpaid/unclaimed dividends ^b	233.00	19.09
Unpaid/unclaimed matured deposits and interest accrued		
thereon ^c	0.13	0.13
Payables for purchase of fixed assets	2,682.27	4,155.86
Profit petroleum payable	87.43	63.36
Liabilities for exploration and development activities	2,576.75	1,816.81



VEDANTA LIMITED RR Donnelley ProFile 24-Jun-2015 04:30 EST 942837 EX99_1 224 hkrdoc1 11.6.19 HKR nidem0ma FORM 6-K HTM ESS 00 SNG Page 2 of 2 Statutory liabilities^d 570.89 442.47 Compensation/claims related to Asarco disputed mattere 497.33 Due to Related parties (Refer note no. 44) 2,669.78 292.56 Security deposits from vendors & others 289.99 227.06 Book overdraft with banks 15.00 1.87 Other liabilities^f 1,573.99 1,312.72 Total 15,283.17 21,224.14

^{*} Includes share of Joint ventures ₹ 0.83 Crore (Previous year: ₹ 1.10 Crore)



VEDANTA LIMITEDRR Donnelley ProFilehkrdoc1
11.6.19HKR aquim0ma24-Jun-2015 09:10 EST942837 EX99_1 225101FORM 6-KSNGrupee10
rupee8HTM ESS00

Page 1 of 1

We are VedantaCompany OverviewManagement OverviewStatutory ReviewFinancial StatementsConsolidated

Notes

forming part of the consolidated financial statements as at and for the year ended March 31, 2015

a) Current maturities of long-term borrowings consists of:

		(₹ in Crore)
	As at	As at
	March 31, 2015	March 31, 2014
Deferred sales tax liability	5.42	4.05
Buyers' credit from banks	307.08	2,869.67
Term loans from banks	3,168.20	523.75
Redeemable Non Convertible Debentures	775.00	299.99
Foreign currency convertible bonds/notes	_	4,307.95
Foreign currency loans from banks	1,530.69	200.33
Total	5,786.39	8,205.74

- b) Does not include any amounts, due and outstanding, to be credited to Investor Education and Protection Fund except ₹ 0.38 Crore (Previous year ₹ 0.38 Crore) which is held in abeyance due to a pending legal case.
- c) Matured fixed deposit of ₹0.08 Crore (Previous year ₹0.08 Crore) due for transfer to Investor Education and Protection Fund have not been transferred in view of pending legal litigation between the beneficiaries.
- d) Statutory liabilities include contribution to PF, ESIC, withholding taxes, excise duty, VAT, service tax etc.
- e) Amounts paid during the year pursuant to a settlement agreement dated October 17, 2014 between the Company and the parties.
- f) Includes reimbursement of expenses, interest accrued on other than borrowings, liabilities related to compensation/claim etc.

13 Short-term provisions

	As at	(₹ in Crore) As at
<u>Particulars</u>	March 31, 2015	March 31, 2014
Provision for employee benefits (gratuity, compensated absences, etc.)	140.90	140.47
Proposed dividend	696.78	518.88
Tax on proposed dividend [net of dividend from a subsidiary u/s 115		
(O) of Income Tax Act, 1961]	2.19	_
Provision for tax (Net of advance taxes and tax deducted at source)	383.28	563.36
Provision for rehabilitation costs ^a	230.33	1.76
Total	1,453.48	1,224.47
a) Opening balance	1.76	
Pursuant to the Scheme of Amalgamation	_	1.76
Current portion of Long-term provision	270.01	
Exchange differences	5.04	_
Paid during the year	(46.48)	_
Closing balance	230.33	1.76



942837 EX99_1 226 VEDANTA LIMITED FORM 6-K RR Donnelley ProFile 24-Jun-2015 04:31 EST hkrdoc1 11.6.19 HKR nidem0ma

Annual Report 2014-15

14

Fixed Assets

EL	_								Kr	ľD	or	ıne	9116	еу	rr	01	116		11.	.6.1	9				SN	K r G	110	em	ıur	na			<u>Z4</u>	-JI	un-	-20	113	U4	:3	11	:9	_		ru	ee8	94
(Previous vear)	Total	(Previous year)	Mining rights	(Previous year)	Right to use	(Previous year)	Computer software	ii) Intangible assets	(Previous year)	Total	(Flevious year)	Rehabilitation & Decommissioning asset	(Previous year)	Cost of producing facilities	(Previous year)	Mine reserve and development	(Previous year)	(Fievious year)	(Prayious year)	(Previous year)	Office equipment	(Previous year)	Vehicles	(Previous year)	(Previous year)	Furniture and fixtures	(Previous year)	Plant and equipment	(Previous year)	(Previous year)	River Fleet	(Previous year)	Aircraft	(Previous year)	(Flevious year)	Buildings	(Previous year)	Land- leasehold	(Previous year)	Land- freehold	(Previous year)	Mining leases and concessions	Particulars i) Tangible assets			
177.22	597.11	155.04	265.35	ı	50.38	22.18	281.38		2,721.42	76,490.02		231.08		9,133.38		2,533.70	15.51	15 55	901.43	14.31	635.52	24.94	293.02	100.04	138.04	193.75	1,754.84	52.801.79	162.81	203 15	180.73	2.12	2.12	15:00	15.08	7,466.57	0.39	565.24	254.01	1,072.59	17.28	17 78	2014	As at April 1,		
61.78	ı		1		ı	61.78			52,231.18		100.00	106.0	ı		2,061.75	ı		/30.93	736 0	399.43		240.35	1 5	134 94	106.68		42,423.57			ı		1	ı	6.34	3,212.20	- CEC 3	322.53	ı	339.58	I			Amalgamatio	On		
78 151.92	· 	 -	1	ľ	i	8 151.92			8 16,539.83	i		5	- 8,100.16		75 —	· I			, ,	160.48		15 7.77	1		8 56.35		6,843.35	·	 	1	ı	· -		4	1,218.07		3 148.67		8 4.38	i			Amalgamation acquisition	Acquired on	Gross	
206.19	129.51	110.31	105.51	50.38	1		24.00		5,279.63	L	19.32	(18.95)	_	_	471.96	45.21	0.04	103.20	235.98		L	40.09	49.65	3 10			2	9.401.51	130 34	15.51	:	1	I	8.74				24.62	477.36	69.03			100	Additions/	Gross Block	
ı	14.23		12.10		1	I	2.13		282.04	Ļ	Ì		1	1,5	0.01	I		0.72				20.13			2.13			200.39	05.97	63 97	3.36	1	I	1 1	15.02					0.59			adjustments adjustments	Additions/ Deductions/		
597 11	712.39	265.35	358.76	50.38	50.38	281.38	303.25		76,490.02		231.00		9,133.38	8,825.20	2,533.70	2,578.91	15.55	15.55	1,137.34	635.52	779.46	293.02	317.93	138.04	138.75				293.15	779 18	177.37	2.12	2.12	15.08	15 16	8,886.84	565.24	579.48	1,072.59	1,141.03	17.28	17 78	2015			
88 14	286.00	74.39	89.52	3	0.34	13.75	196.14		841.62	28,769.95	I	120.49		5,269.02	-	1,717.01	2.59	2 83	163.91	3.90	389.53	13.74	222.34	5.2.5	4.93	113.78	636.48	18.648.00	106.50	120.65	37.85	0.64	0.76	1	23.99	1,821.13	0.16	96.21	0.18	24.37	14.38	14 38	2014 A	As at April 1,		
24 90	ı		1	ı	1	24.90			16,460.38	ļ	90.27	06 27	1	ı	1,460.72	I		122.09	122 80	228.54		160.97	i	0 23	59.29	ı	13,111.26	ı		1	ı	ı	I	2.38	1,1/0.54	1 176 34	41.49	Ι		I			Amalgamation	On	Acc	
117 44	I		1	ı	I	117.44			6,963.53	l	I	ı	4,407.95		1	I	1 1		I	87.89		2.46	I	l	36.88		2,068.17	I		1	ı	I	I	1 1	319.07	210.07	41.11	Ι	1	I			acquisition	Acquired on	ccumulated Depreciation	
55.53	91.42	15.13	34.64	0.34	2.02	40.05	54.76		4,690.14	6,888.08	24.22	9.51	861.07	1,022.58	256.30	143.10	0.24	287	39.45	74.39	106.66	59.31	37.73	502	14.07	43.81	2,988.65	4.475.41	14 16	7.72	5.91	0.12	0.09	0.06	0.67	905.92	13.47	60.22	24.19	1.06	0.52	0 50	no. 41) a	year (Refer note D	preciation	
	14.19	I	12.10		1	I	2.09		185.72			ı	I	ı	0.01	I	1 1	0.15	0.07	5.19	37.93	14.14	17.11	1 1	1.39		156.56				3.19	1	I	1 1	8.23	4.63	0.02	ı		0.01	1 1		adjustments	eductions/		
286 00	363.23	89.52	112.06	0.34	2.36	196.14	248.81		28,769.95	35,396.03	120.49	130.00	5,269.02	6,291.6	1,717.01	1,860.11	2.83	5 70	163.01	389.53	458.26	222.34	242.96	7.5.5	113.78	152.90	18,648.00	22.972.21	120.65	8/03	40.57	0.76	0.85	2.44	3 11	2,722.42	96.21	156.43	24.37	25.42	14.38	14 90	2015			
311 11	349.16	175.83	246.70	50.04	48.02	85.24	54.44		47,720.07	52,033.05	110.39	82.13	3,864.36	2,533.60	816.69	718.80	12.72	137.32	914.05 737 53	245.99	321.20	70.68	74.97	132 79	79.97	220.25	34,153.79	39.030.70	172.50	142.88	136.80	1.36	1.27	12.64	3,043.44	6,164.42	469.03	423.05	1,048.22	1,115.61	2.90	2 38		As at March 31,	Impairment impairment	Net Block before
1	1		1	ı	1	ı	1		64.07	64.07		1	1	ı	1	ı	1 1		ı	1	I	1	ı		I	ı	60.57	60.57	1 1	1	ı	I	ı	1	3.30	3.50	1	1	1	ı			2015	As at March 31,	impairment	
311 11	349.16	175.83	246./0	50.04	48.02	85.24	54.44		47,656.00	51,968.98	110.39	82.13	3,864.36	2,533.60	816.69	718.80	12.72	28.0	914.05	245.99	321.20	70.68	74.97	132 79	127.67		34,093.22		172.50	142.88	136.80	1.36	1.27	12.64	3,041.94	6,160.92	469.03	423.05	1,048.22	1,115.61	2.58	2 38	2015	As at March 31	Net	
	311.11	80.65					85.24		1,879.80	L	i	110.59		3,864.36			12.92					11.20			5.62		=			133.09			1.36			5,641.94					2.90	20	2014	As at March 31,	Net Block	



VEDANTA LIMITED RR Donnelley ProFile 24-Jun-2015 09:10 EST HKR aquim0ma 942837 EX99 1 22 FORM 6-K SNG

Page 1 of 1

Management Company Statutory Financial We are Vedanta Overview Review Reports Statements Consolidated

Notes

forming part of the consolidated financial statements as at and for the year ended March 31, 2015

- a) Land-Leasehold include land under Perpetual Lease ₹ 1.99 Crore (Previous year ₹ 1.99 Crore).
- b) In case of HZL, title deeds are still to be executed in respect of 10.63 acres of freehold land at Vishakapatnam. During the year, the Company has commenced dismantling its assets at Vishakhapatnam Smelter plant post closure of its operations at that location for use, at other units/locations of the Company or for disposal.
- c) Certain land & quarters of BALCO including 40 nos. quarters at Bidhan Bagh Unit and 300.88 acres of land at Korba and Bidhan Bagh have been unauthorisedly occupied for which BALCO is evaluating the option for evacuation of the same.
- The land transferred to BALCO by National Thermal Power d) Corporation Ltd. (NTPC) vide agreement dated June 20, 2002 comprising of 171.44 acres land for BALCO's 270 MW captive power plant and its allied facilities and 34.74 acres land for staff quarters of the said captive power plant is yet to be registered in favour of BALCO due to non availability of title deeds from NTPC.
- The Division Bench of the Hon'ble High Court of Chhattisgarh e) has vide its order dated February 25, 2010, upheld that BALCO is in legal possession of 1,804.67 acres of Government land. Subsequent to the said order, the State Government has decided to issue the lease deed in favour of BALCO after the issue of forest land is decided by the Hon'ble Supreme Court. In the proceedings before the Hon'ble Supreme Court pursuant to public interest litigations filed, it has been alleged that land in possession of BALCO is being used in contravention of the Forest Conservation Act, 1980 even though the said land has been in its possession prior to the promulgation of the Forest Conservation Act, 1980 on which its aluminium complex, allied facilities and township were constructed between 1971-76. The Central Empowered Committee of the Supreme Court has already recommended ex-post facto diversion of the forest land in possession of BALCO. The matter is presently subjudice before the Hon'ble Supreme Court.
- Buildings (freehold) include (i) Cost of shares of ₹750 in Cof) operative housing society, (ii) Cost of shares of ₹ 750 in Cooperative societies representing possession of office premises, (iii) a residential flat in the joint names of the Company and Mr. Dwarka Prasad Agarwal, relative of a director of the Company.
- Plant and equipment (Gross Block) include ₹ 3.73 Crore g) (Previous year ₹ 3.73 Crore) and ₹ 1.68 Crore (Previous year ₹ 1.68 Crore) being the amount spent for laying water pipe line and power line respectively, the ownership of which vests with the State Government Authorities.

- Plant and equipment of BALCO includes ₹ 106.25 Crore (Previous year ₹ 113.30 Crore) pertaining to 270 MW captive power plant which has been installed at the premises of National Thermal Power Corporation Ltd. in view of convenience of operations.
- Additions to Gross block include loss of ₹ 518.31 Crore i) (Previous year gain of ₹29.94 Crore) and depreciation for the year includes gain (net) of ₹ 402.50 Crore (Previous year loss of ₹ 4.67 Crore) on account of translation of fixed assets and depreciation to date respectively of foreign subsidiaries, the effect of which is considered in Foreign Currency Translation Reserve.
- Capital work-in-progress is net of impairment of ₹213.84 j) Crore (Previous year ₹ 213.84 Crore).
- k) Capital work-in-progress includes finance costs amounting ₹ 684.52 Crore (Previous year ₹ 857.94 Crore) and exchange loss of ₹230.20 Crore (Previous year ₹591.96 Crore) capitalised during the year on account of borrowing cost AS 16 ('Borrowing Cost') and as per AS 11 ('The Effects of Changes in Foreign Exchange Rates') respectively.
 - Additions/adjustments to Plant and equipment includes exchange loss capitalised as per AS 11 ('The Effects of Changes in Foreign Exchange Rates') amounting to ₹ 46.76 Crore [Previous year ₹ 154.80 Crore].
 - Additions/adjustments to Buildings includes capitalisation of finance costs amounting to ₹ Nil (Previous year ₹ 1.87 Crore).
 - Addition to Plant and equipment includes finance costs amounting ₹ Nil (Previous year ₹ 34.03 Crore) capitalised.
 - (v) Capital work-in-progress includes an amount of ₹ 0.31 Crore being capital expenditure incurred on CSR activities (Refer note no. 41).
- 1) The Company's aluminium unit at Mettur holds mining rights for 2,027.79 acres of land on which the lease agreements in respect of entire land has expired. The Company has applied for renewal of these leases.
- The gross block includes ₹21,321.08 Crore (Previous year ₹ 18,110.88 Crore) jointly owned with the joint venture partners. Accumulated depreciation on these assets is ₹ 12,959.67 Crore (Previous Year ₹ 8,263.50 Crore) and net book value is ₹8,361.41 Crore (Previous Year ₹9,847.38 Crore).
- Capital work-in-progress includes Exploration intangible assets n) under development of ₹3,554.28 Crore (Previous year ₹ 2,075.83 Crore).



VEDANTA LIMITEDRR Donnelley ProFilehkrdoc1 11.6.19HKR nidem0ma24-Jun-2015 04:31 EST942837 EX99_1 2287FORM 6-KSNGrupee8HTM ESS0

Page 1 of 1

Vedanta Limited (formerly known as Sesa Sterlite Ltd. / Sesa Goa Ltd.)

Annual Report 2014-15

Notes

forming part of the consolidated financial statements as at and for the year ended March 31, 2015

o) Reconciliation of Depreciation and amortisation expense

	Year ended March 31, 2015	(₹ in Crore) Year ended March 31, 2014
Depreciation as above on:		
- Tangible assets	6,888.08	4,690.14
- Intangible assets	91.42	55.52
Total depreciation	6,979.50	4,745.66
Add: Goodwill Amortisation (Refer note no. 15)	2,049.56	2,180.01
Less: Depreciation on change of method of depreciation for oil & gas assets grouped under exceptional items (Refer note no. 31)	(2,127.80)	_
Less: Reserve adjustment on account of change in useful life of asset [Refer note (p) below]	(81.15)	_
Add: Depreciation included in Research and development expenditure	(0.31)	0.22
Add/(Less): Exchange Gain/(Loss) on Assets adjusted in Foreign		
Currency Translation Reserve [Refer note (i) above]	402.50	(4.67)
Less: Depreciation capitalised	(5.89)	(3.22)
Less: Cost allocated to joint venture	(57.25)	(35.68)
As per Statement of Profit and Loss	7,159.16	6,882.32

p) Depreciation for the year adjusted against Surplus in the Consolidated Statement of Profit and Loss (Refer note no. 33) on account of change in useful life of asset.

	(₹ in Crore)
Asset Land-Leasehold	
Land-Leasehold	0.61
Buildings	23.60
Plant and equipment	19.00
Furniture and fixtures	0.41
Vehicles	0.15
Office equipment	37.23
Computer software	0.15
Total	81.15

q) Expenses capitalised as part of Capital work-in-progress

		(₹ in Crore)
	As at	As at
	March 31, 2015	March 31, 2014
Balance at beginning of the year	7,270.32	35.21
Add: Pursuant to Scheme of Amalgamation	_	5,484.62
Add: Pre-operative expenditure:		
(i) Cost of materials consumed	304.84	30.58
(ii) Power and fuel charges	449.37	28.38
(iii) Repairs	12.02	7.01
(iv) Consumption of stores and spare parts	12.58	3.58
(v) Rent, rates & taxes	2.48	7.60
(vi) Employee benefits expense	84.43	131.17
(vii) General expenses	392.32	223.32
(viii) Finance costs	914.72	1,449.90
(ix) Depreciation and amortization expense	5.89	_
(x) Changes in inventories	(73.23)	_
(xi) Insurance	10.02	10.31
(xii) Impact of foreign currency translation	3.15	3.22
Total expenditure	2,118.59	1,895.06



VEDANTA LIMITEDRR Donnelley ProFilehkrdoc1 11.6.19HKR aquim0ma24-Jun-2015 09:10 EST942837 EX99_1 2299*FORM 6-KSNGrupee10 rupee80HTM ESSOC

Page 1 of 2

We are VedantaCompany OverviewManagement OverviewStatutory ReviewFinancial StatementsConsolidated

Notes

forming part of the consolidated financial statements as at and for the year ended March 31, 2015

	As at March 31, 2015	(t in Crore) As at March 31, 2014
(xiii) Dividend on current investments	1.20	1.03
(xiv) Interest and other income	5.02	13.89
(xv) Revenue during trial-run	722.80	42.92
Total income	729.02	57.84
Less: Impairment	_	4.95
Less: Capitalised during the year		81.79
Balance at end of the year	8,659.89	7,270.32

15 Goodwill on consolidation

<u>Particulars</u>	As at March 31, 2015	(₹ in Crore) As at March 31, 2014
Opening balance	39,238.32	2,167.60
Add: On acquisitions	_	35,274.38
Add: Pursuant to Scheme of Amalgamation (Refer note		
no. 40)	(20.25)	3,857.74
Add: Impact of foreign currency translation	(144.91)	118.61
Less: Amortisation during the year	(2,049.56)	(2,180.01)
Add: On account of buyback of shares by Cairn India Ltd		
[Refer note no. 22(e)]	227.37	
Less: Provision for impairment during the year (Refer note		
no. 31)	(19,461.28)	_
Closing balance	17,789.69	39,238.32

Non-current investments trade investments, fully paid up

Particulars Investment in equity shares - quoted (at cost)	As at March 31, 2015	(₹ in Crore) As at March 31, 2014
- Others (Sterlite Technologies Limited - 4,764,295 equity shares of ₹ 2 each (including 60 shares held jointly with nominees)	10.85	10.85
Investment in equity shares - unquoted		
- Associate companies		
(i) Raykal Aluminium Company Private Limited - 12,250 equ shares of ₹ 10 each ^{ab}	ity 200.94	200.95
(ii) RoshSkor Township (Proprietary) Limited- 50 equity share of NAD 1 each ^a	es 6.00	1.28
(iii) Gaurav Overseas Private Limited - 105,000 (Previous year: 5,000) equity shares of ₹ 10 each ^a	: 0.11	0.01
Other investments (at cost)	0.04	0.04
Less: Provision for diminution in value of investments	(4.50)	(4.50)
Total	213.44	208.63



^{Gm@apycNHkSNgg} 942837 EX99_1 229 9_1 229 9* HTM ESS 0C Page 2 of 2 VEDANTA LIMITED FORM 6-K 24-Jun-2015 09:10 EST RR Donnelley ProFile hkrdoc1 11.6.19 HKR aquim0ma SNG

		(₹ in Crore)
	As at	As at
Particulars	March 31, 2015	March 31, 2014
Aggregate amount of quoted investments	6.35	6.35
Market value of quoted investments	44,397.95	11.03
Aggregate amount of unquoted investments	207.09	202.28



VEDANTA LIMITEDRR Donnelley ProFilehkrdoc1
11.6.19HKR nidem0ma24-Jun-2015 04:53 EST942837 EX99_1 23014FORM 6-KSNGrupee10
rupee8HTM ESS00

Page 1 of 2

Vedanta Limited (formerly known as Sesa Sterlite Ltd. / Sesa Goa Ltd.)

Annual Report 2014-15

Notes

forming part of the consolidated financial statements as at and for the year ended March 31, 2015

a) Particulars of investment in associates

	RoshSkor Township (Proprietary) Limited	Raykal Aluminium Company Private Limited	Gaurav Overseas Private Limited
Ownership interest- %	50	24.5	50
Original cost of investment- ₹ in			
Crore	0.00	200.70	0.11
Amount of Goodwill in original cost-			
₹ in Crore	_	200.85	_
Share of post acquisition Reserves			
and Surplus- ₹ in Crore	6.00	0.24	
Carrying amount of investment-₹ in			
Crore	6.00	200.94	0.11

b) On February 23, 2012, the Company entered into a tripartite agreement with Larsen & Toubro Limited (L&T) and Raykal Aluminium Company Private Ltd (Raykal). L&T holds certain prospecting licenses for bauxite mines located at Sijmali and Kurumali of Rayagada and Kalahandi districts of Orissa. By this agreement the entire bauxite excavated from above mines will be available for the use of Raykal and / or to the Company. It is also further agreed that the Company will acquire 100% of equity share capital of Raykal in a phased manner at a pre-agreed consideration in a milestone based acquisition. As on the Balance Sheet date, the Company has acquired 24.5% of the share capital of Raykal for a consideration of ₹200.70 Crore. The recommendation for grant of Mining License by State Government is under active consideration.

17 Long-term loans and advances*

		(₹ in Crore)
Particulars	As at March 31, 2015	As at March 31, 2014
Unsecured, considered good		
Capital advances	1,411.12	1,459.62
Security deposits	215.92	181.81
Prepaid expenses	15.06	10.49
Balance with central excise and other government authorities	415.07	365.82
Advance income tax (net of provisions)	2,844.99	2,636.27
MAT credit entitlement	11,460.00	9,256.56
Claims and other receivables ^a	84.57	65.63
Advance/loans to employees	5.16	9.15
Fair value Derivative Hedging Receivable	1.19	
Considered doubtful - Capital advances	1.50	0.78
Less: Provision for doubtful loans and advances	$\underline{\hspace{1cm}}(1.50)$	(0.78)
Total	16,453.08	13,985.35

^{*} Includes share of Joint ventures ₹ 0.09 Crore (Previous year: ₹ 0.34 Crore)

a) includes recoverable from Madhya Pradesh Electricity Board (MPEB) / Chhattisgarh State Electricity Board (CSEB) amounting to ₹ 10.08 Crore (Previous year: ₹ 10.08 Crore), which are disputed by them. The Company is also disputing the claim for Electricity duty/ surcharge made by MPEB / CSEB amounting to ₹ 10.68 Crore (Previous year: ₹ 10.43 Crore). The net amount recoverable / payable can be ascertained on settlement of the disputes.



VEDANTA LIMITEDRR Donnelley ProFilehkrdoc1 11.8.19HKR nidem0ma24-Jun-2015 04:53 EST942837 EX99_1 23014*FORM 6-KSNGrupee10 rupee80 ru

Page 2 of 2

18 Other non-current assets

		(T in Crore)
Particulars	As at March 31, 2015	As at March 31, 2014
Bank deposits @	1,123.70	5,411.98
Interest receivable	5.01	56.40
Inventory of stores and spares	703.26	435.44
Unamortised expenses	179.75	167.17
Balance with Environmental Rehabilitation Trust	55.20	55.27
Trade receivables (Unsecured, considered good)	34.10	34.10
Total	2,101.02	6,160.36

- @ Bank deposits includes
- a) Fixed deposit with maturity more than twelve months of ₹0.02 Crore (Previous year ₹0.01 Crore) under lien with bank.
- b) Restricted funds of ₹ 141.65 Crore (Previous year ₹ 237.86 Crore) held as collateral in respect of closure costs and ₹ 27.13 Crore (Previous year ₹ 283.25 Crore) in respect of an escrow account for future redundancy payments payable to employees in Lisheen.
- c) Margin money deposit (under lien for securing credit facilities) amounting to ₹ Nil (Previous year: ₹ 599.20 Crore)
- d) Site restoration fund amounting to ₹ 172.68 Crore (Previous year ₹ 135.40 Crore)



VEDANTA LIMITEDRR Donnelley ProFilehkrdoc1 11.6.19HKR aquim0ma24-Jun-2015 09:10 EST942837 EX99_1 2315*FORM 6-KSNGrupee10 rupee10 rupee80HTM ESSOC

Page 1 of 1

We are VedantaCompany OverviewManagement ReviewStatutory ReportsFinancial StatementsOverviewReviewReportsStatementsConsolidated

Notes

forming part of the consolidated financial statements as at and for the year ended March 31, 2015

19 Current investments

		(₹ in Crore)
Particulars	As at March 31, 2015	As at March 31, 2014
At lower of cost and fair value- fully paid up	March 31, 2015	March 31, 2014
	0.020.42	(220 72
Investment in bonds - quoted	9,829.43	6,339.72
Investment in mutual funds- quoted	4,705.65	8,364.10
Investment in mutual funds- unquoted	24,760.33	22,997.13
Certificate of deposit - unquoted	97.19	
Total	39,392.60	37,700.95

Aggregate amount of quoted investments ₹ 14,535.08 Crore (Previous year: ₹ 14,703.82 Crore) [Market value-₹ 15,409.54 Crore (Previous year: ₹ 15,243.97 Crore)].

20 Inventories

	A	(₹ in Crore)
Particulars	As at March 31, 2015	As at March 31, 2014
Raw materials	1,717.97	1,410.63
Goods-in transit	1,694.07	1,830.75
	3,412.04	3,241.38
Work-in-progress	2,790.10	2,915.41
Finished goods*	639.88	971.94
Fuel stock	407.60	432.98
Goods-in transit	329.55	235.46
	737.15	668.44
Stores and spares	1,129.82	1,118.70
Goods-in transit	16.03	117.92
	1,145.85	1,236.62
Total	8,725.02	9,033.79

For mode of valuation for each class of inventories, refer note number 3(c)

21 Trade receivables*

	As at	(₹ in Crore) As at
Particulars	March 31, 2015	March 31, 2014
Trade receivables outstanding for a period exceeding six months		
from the date they were due for payment		
Unsecured, considered good	550.79	151.13
Doubtful	538.12	260.05
Less: Provision for doubtful trade receivables	(538.12)	(260.05)
Total	550.79	151.13
Other trade receivables		
Unsecured, considered good	3,054.34	4,468.51
Doubtful	36.88	9.67
Less: Provision for doubtful trade receivables	(36.88)	(9.67)
Total	3,054.34	4,468.51
Total	3,605.13	4,619.64

^{*} Includes share of Joint ventures ₹ Nil (Previous year: ₹ 0.04 Crore)

^{*} Includes stock in pipeline ₹ 112.13 Crore (Previous year: ₹ 97.41 Crore)



VEDANTA LIMITEDRR Donnelley ProFilehkrdoc1
11.6.19HKR nidem0ma24-Jun-2015 04:31 EST942837 EX99_1 2326FORM 6-KSNGrupee10
rupee8HTM ESS0

Page 1 of 2

Vedanta Limited (formerly known as Sesa Sterlite Ltd. / Sesa Goa Ltd.)

Annual Report 2014-15

Notes

forming part of the consolidated financial statements as at and for the year ended March 31, 2015

22 Cash and cash equivalents*

Particulars	As at March 31, 2015	(T in Crore) As at March 31, 2014
Cash and cash equivalents (as per Accounting		
Standard 3: Cash flow statements)		
- Balances with banks in current accounts ^a	493.99	707.54
- Bank deposits with original maturity of less than 3		
months b	604.13	674.19
- Cash on hand	0.15	0.27
	1,098.27	1,382.00
Other Bank Balances		
- Bank deposits with original maturity of more than 3 months but less than 12 months ^c	4,040.92	4,225.99
 Bank deposits with original maturity of more than 12 months^d 	181.41	1,915.68
- Earmarked unpaid dividend accounts	232.55	18.70
- Escrow accounte	143.13	143.13
Total	5,696.28	7,685.50

- a) Includes amount of ₹ 4.88 Crore (Previous year ₹ 5.27 Crore) pledged against the loan facility taken from the banks and ₹ 0.78 Crore (Previous year ₹ 0.78 Crore) on lien with banks.
- b) Includes ₹ Nil (Previous year ₹ 5.00 Crore) on lien with banks and ₹ Nil (Previous year ₹ 43.87 Crore) six month interest reserve created against interest payment on certain loans from banks.
- c) Includes ₹ 187.10 Crore (Previous year ₹ 187.00 Crore) on lien with banks, margin money of ₹ 38.13 Crore (Previous year ₹ Nil) and ₹ 28.47 Crore (Previous year ₹ Nil) of interest reserve created against interest payment on loans from banks.
- d) Includes ₹ 7.46 Crore (Previous year ₹ 0.07 Crore) on lien with banks and margin money of ₹ Nil (Previous year ₹ 37.57 Crore).
- During the previous year ended March 31, 2014, the Board of Directors and shareholders of Cairn, the Company's subsidiary, had approved a proposal for buyback of its equity shares for an aggregate amount not exceeding ₹ 5,725.00 Crore. Pursuant to Securities & Exchange Board of India (Buyback of securities) Regulations, 1998 ('the Regulations'), Cairn had deposited sum of ₹ 143.13 Crore, being 2.5% of the maximum buy back size, in an escrow account, which was to be released subject to the Company either completing a buyback for 50% of the maximum buyback size or complying with the conditions specified in regulation 15B(8) of the Regulations.

Although the buyback was for less than ₹ 2,862.50 Crore, being 50% of the maximum buy back size, Cairn believes that it has complied with the conditions specified in regulation 15B(8) of the Regulations and has accordingly applied to SEBI for a release of the amount deposited in the escrow account. SEBI has informed Cairn, that its application is under consideration and Cairn believes that it has a good case on merits to obtain this refund.

* Includes share of Joint ventures ₹ 0.83 Crore (Previous year: ₹ 1.14 Crore)

23 Short-term loans and advances*

<u>Particulars</u>	As at March 31, 2015	(t in Crore) As at March 31, 2014
Unsecured considered good (unless otherwise stated)		
Loans and advance to related parties (Refer note no. 44)	39.08	53.27
Prepaid expenses	153.70	159.70
Advance/loans to employees	12.69	8.18
Sundry deposits	69.70	84.77
Balance with central excise authorities and other		
government authorities	614.35	647.67
Advance income tax (net of provisions)	251.50	257.54
Fair value derivative hedging receivable	99.35	276.82



VEDANTA LIMITED 24-Jun-2015 04:31 EST RR Donnelley ProFile hkrdoc1 11.6.19 HKR nidem0ma 942837 EX99 1 232 FORM 6-K SNG HTM ESS Page 2 of 2 Claims and other receivablesa 992.17 318.01 Advance to suppliers 851.33 713.76 709.54 Advance recoverable from JV partner oil fields 1,299.20 Advance recoverable from JV partner oil fields and others-293.06 564.73 (564.73)Less: Provision for doubtful loans and advances (293.06)Total 4,383.07 3,229.26

^{*} Includes share of Joint ventures ₹ 0.56 Crore (Previous year: ₹ 0.61 Crore)

a) Includes education and secondary and higher education cess paid for the financial year 2013-14, for which Cairn has filed the refund applications pursuant to circular no 978/2/2014-CX issued by Central Board of Excise & Customs. The said refund applications have been rejected by the tax authorities, which have been appropriately challenged by Cairn before Commissioner (Appeal), and also a writ petition has been filed before Honorable Rajasthan High Court.



VEDANTA LIMITED RR Donnelley ProFile 24-Jun-2015 09:10 EST hkrdoc1 11.6.19 HKR aquim0ma 942837 EX99_1 233 FORM 6-K SNG HTM ESS 00

Page 1 of 2

Company Management Financial Statutory Review We are Vedanta Overview Reports Statements Consolidated

forming part of the consolidated financial statements as at and for the year ended March 31, 2015

24 Other current assets*

	As at	(₹ in Crore) As at
Particulars	March 31, 2015	March 31, 2014
Interest accrued on investments and fixed deposits	318.16	798.92
Assets held for sale	30.76	0.17
Revenue received short of entitlement interest	8.74	_
Unbilled revenue	141.21	_
Unamortised expenses on borrowings	149.19	190.59
Export incentives receivable	207.70	173.52
Total	855.76	1,163.20

^{*} Includes share of Joint ventures ₹ 0.06 Crore (Previous year: ₹ 0.09 Crore)

25 Revenue from operations*

	Year ended	(₹ in Crore) Year ended
Particulars	March 31, 2015	March 31, 2014
Sale of products (gross) ^a	80,840.13	71,693.46
Less: Government share of profit petroleum	(4,734.36)	(3,403.60)
	76,105.77	68,289.86
Sale of services	501.15	381.25
Export incentives	347.63	329.35
Other operating revenues		
Unclaimed liabilities written back	20.12	48.32
Scrap sales	188.45	190.82
Sale of slag	11.25	7.11
Miscellaneous income	125.58	172.88
Gross revenue from operations	77,299.95	69,419.59
Less: Excise duty	(3,590.45)	(3,267.18)
Net revenue from operations	73,709.50	66,152.41

Includes share of Joint ventures ₹ 2.35 Crore (Previous year: ₹ 2.34 Crore)

Sale of products comprises of manufactured goods ₹ 79,397.25 Crore (Previous year: ₹ 70,999.15 Crore) and traded goods ₹ 1,442.88 Crore (Previous year: ₹ 694.31 Crore).



VEDANTA LIMITED 24-Jun-2015 09:10 EST RR Donnelley ProFile hkrdoc1 11.6.19 HKR aquim0ma 942837 EX99_1 233 HTM ESS OC Page 2 of 2 FORM 6-K SNG

26 Other Income*

Particulars Particulars Particulars Particulars	Year ended March 31, 2015	(₹ in Crore) Year ended March 31, 2014
Interest income on:		
Bank deposits	306.31	805.44
Current investments	529.62	272.73
Loans	0.74	37.35
Others	189.84	199.09
Dividend income:		
Current investments	_	0.58
Long term investments- Others	0.14	0.14
Net gain on sale of current investments	1,225.25	722.07
Profit on sale of fixed assets (net)	2.01	_
Net gain on foreign currency transactions and translations	610.67	
Transfer from deferred government grant	_	0.19
Other non-operating income	112.62	35.88
Total	2,977.20	2,073.47

^{*} Includes share of Joint ventures ₹ 0.02 Crore (Previous year: ₹ 0.05 Crore)



VEDANTA LIMITEDRR Donnelley ProFilehkrdoc1
11.6.19HKR nidem0ma24-Jun-2015 04:32 EST942837 EX99_1 2344FORM 6-KSNGrupee10
rupee8HTM ESS00

Page 1 of 2

Vedanta Limited (formerly known as Sesa Sterlite Ltd. / Sesa Goa Ltd.)

Annual Report 2014-15

Notes

forming part of the consolidated financial statements as at and for the year ended March 31, 2015

27 Changes in inventories of finished goods, work-in-progress and stock-in-trade

Particulars	Year ended March 31, 2015	(₹ in Crore) Year ended March 31, 2014
Opening stock	,	,
Finished goods	971.94	618.29
Work-in-progress ^b	2,844.23	_
Finished goods- Pursuant to Scheme of Amalgamation	_	340.44
Work-in-progress- Pursuant to Scheme of Amalgamation	_	2,049.70
	3,816.17	3,008.43
Add: Transfer from raw material stock	<u> </u>	35.72
Less: transferred to short term loans and advances pursuant to Supreme Court Order dated April 21, 2014 [Refer note		
no. 37(ii)]	(475.15)	
Closing stock		
Finished goods ^a	606.14	971.94
Work-in-progress ^b	2,679.43	2,844.23
	3,285.57	3,816.17
Net (increase)/decrease	55.45	(772.02)

- a) Excludes stock of ₹33.74 Crore (Previous year ₹Nil) relating to trial production of intermediate products for Aluminium Plant, which is being capitalised.
- b) Excludes inventories of ₹ 110.67 Crore (Previous year ₹ 71.18 Crore) of work-in-progress relating to trial production of intermediate products, which is being capitalised.

28 Employee benefits expense*

Particulars	Year ended March 31, 2015	(₹ in Crore) Year ended March 31, 2014
Salaries and wages (Refer note no. 41) ^{ab}	3,202.51	2,753.84
Contribution to provident and other funds	272.04	196.52
Staff welfare expenses	255.57	231.50
Less: Cost allocated to joint ventures	(815.00)	(417.87)
Total	2,915.12	2,763.99

- * Includes share of Joint ventures ₹ 2.03 Crore (Previous year: ₹ 2.39 Crore)
- a) In view of the inadequacy of profits for the FY 2013-14, the remuneration paid to the Executive Chairman of the Company was in excess of the limits specified in Section 198 read together with Schedule XIII to the erstwhile Companies Act, 1956. The Company had been legally advised that the said remuneration paid / payable by the Company to such executive / whole time directors was in continuity and in accordance with the Scheme of Arrangement sanctioned by the Honorable High Court of Madras and High Court of Judicature of Bombay at Goa, for amalgamation of Sterlite Industries (India) Limited with the Company, and hence shall not be deemed to be excess remuneration in terms of Schedule XIII to the erstwhile Companies Act, 1956. The Company had filed an application with the Ministry of Corporate Affairs (MCA) for approval of waiver of excess remuneration paid to the Executive Chairman. The Company is awaiting formal communication from the MCA.
- b) The Company offers equity-based award plans to its employees, officers and directors through its parent, Vedanta Resources Plc (the "Parent"), [The Vedanta Resources Long-Term Incentive Plan ("LTIP"), Employee Share Ownership Plan ("ESOP") and Performance Share Plan ("PSP")].

During the year, the PSP is the primary arrangement under which share-based incentives are provided to the defined management group, previously these awards were granted on a similar basis under the LTIP. The maximum value of shares that can be awarded to members of the defined management group is calculated by reference to the individual fixed salary and share-based remuneration consistent with local market practice. The performance condition attaching to outstanding awards under the PSP and LTIP is that of Parent's performance, measured in terms of Total Shareholder Return ("TSR") compared over a three



VEDANTA LIMITED 24-Jun-2015 04:32 EST RR Donnelley ProFile hkrdoc1 11.6.19 HKR nidem0ma FORM 6-K SNG

OC

year period with the performance of the competitor companies as defined in the scheme from the date of grant. Initial awards under the LTIP were granted in February 2004 and subsequently further awards were granted in the respective years until 2012-13. Additionally, PSP vesting conditions includes continued employment with the Group till the date of vesting. Initial awards under the PSP were granted in November 2014. The awards are indexed to and settled by Parent shares. The awards have a fixed exercise price denominated in Parent's functional currency of 10 US cents per share, the performance period of each award is three years and are exercisable within a period of six months from the date of vesting beyond which the option lapse.



VEDANTA LIMITEDRR Donnelley ProFilehkrdoc1 11.6.19HKR aquim0ma24-Jun-2015 09:10 EST942837 EX99_1 2356FORM 6-KSNGrupee10 rupee8HTM ESS0

Page 1 of 2

We are VedantaCompany OverviewManagement OverviewStatutory ReportsFinancial StatementsConsolidated

Notes

forming part of the consolidated financial statements as at and for the year ended March 31, 2015

The Parent has also granted awards under the ESOP scheme that shall vest based on the achievement of business performance in the performance period. The vesting schedule is staggered over a period of three years. Under these schemes the Parent is obligated to issue the shares.

Further, in accordance with the terms of the agreement between the Parent and the Company, the fair value of the awards as on the grant date is recovered by the Parent from the Company and its subsidiaries.

Amount recovered by the Parent and recognised by the Company in the Consolidated Statement of Profit and Loss (net of capitalisation) for the financial year ended March 31, 2015 was ₹ 141.74 Crore (Previous Year ₹ 186.14 Crore). The Company considers these amounts as not material and accordingly has not provided further disclosures.

29 Finance cost*

Particulars	Year ended March 31, 2015	(₹ in Crore) Year ended March 31, 2014
Interest expense ^a	4,830.95	4,204.58
Other borrowing costs	655.09	488.40
Net Loss on foreign currency transactions and translation	172.87	401.51
Less: Finance cost allocated to Joint venture	(0.13)	(0.08)
Total	5,658.78	5,094.41

^{*} Includes share of Joint ventures ₹ 0.01 Crore (Previous year: ₹ 0.02 Crore)

30 Other expenses*

<u>Particulars</u>	Year ended March 31, 2015	(₹ in Crore) Year ended March 31, 2014
Consumption of stores and spare parts	2,204.34	2,185.84
Cess on crude oil, etc.	2,824.16	1,773.18
Water charges	114.51	70.26
Repairs to machinery	1,668.74	1,539.01
Repairs to building	136.70	102.25
Repairs others	127.42	109.82
Mining expenses	692.66	895.66
Excise duty ^a	5.70	(0.38)
Royalty	1,519.38	1,187.74
Rent	98.75	54.35
Rates & taxes	64.55	53.25
Insurance	144.58	166.17
Conveyance and travelling expenses	152.79	124.28
Loss on sale of fixed assets (net)	_	32.16
Sitting fees and commission to directors	4.82	2.27
Trade receivables, advances and assets written off	0.85	_
Payment to auditors	21.56	20.48
Provision for doubtful trade receivables/advances	321.90	251.52
Net loss on foreign currency transaction and translations	_	735.09
Carriage outward	744.72	772.18
Wharfage, tonnage, handling and shipping expenses	11.10	29.13
Export duty	13.17	0.01
Exploration costs written off	1,098.04	279.67
Excess of carrying cost over fair value of current investments		

a) Includes interest on delayed payment of income tax of ₹ 13.19 Crore (Previous Year ₹ 0.13 Crore)



VEDANTA LIMITED RR Donnelley ProFile 24-Jun-2015 09:10 EST hkrdoc1 11.6.19 HKR aquim0ma 942837 EX99_1 235 FORM 6-K SNG HTM ESS 00 Page 2 of 2 (net) 18.98 77.46 Share of expenses from producing oil and gas blocks 1,767.24 765.03 General expenses (Refer note no. 41)b 2,568.56 2,415.96 Less: Costs allocated to joint ventures (403.78)(231.42)Total $13,410.\overline{97}$ 15,921.44

Includes share of Joint ventures ₹ 0.30 Crore (Previous year: ₹ 3.73 Crore)

a) Represents the aggregate of excise duty borne by the Group and difference between excise duty on opening and closing stock of finished goods.

b) General expenses include donations aggregating ₹ Nil to political parties (Previous year ₹ 22.50 Crore made to Bharatiya Janata Party).



VEDANTA LIMITEDRR Donnelley ProFilehkrdoc1
11.6.19HKR nidem0ma24-Jun-2015 04:32 EST942837 EX99_1 2365FORM 6-KSNGrupee10
rupee8HTM ESS00

Page 1 of 2

Vedanta Limited (formerly known as Sesa Sterlite Ltd. / Sesa Goa Ltd.)

Annual Report 2014-15

Notes

forming part of the consolidated financial statements as at and for the year ended March 31, 2015

31 Exceptional items

<u>Particulars</u>	Year ended March 31, 2015	(T in Crore) Year ended March 31, 2014
Land regularisation fees ^a		100.26
Provision for impairment of assets ^b	539.85	66.84
Depreciation on change of method for oil & gas assets ^c	2,127.80	
Provision for impairment of goodwill ^d	19,461.28	
Total	22,128.93	167.10

- a) Pertain to expenditure in connection with payment made pursuant to amendment during the previous year under Land Revenue Code for regulating mining dumps at Goa.
- b) Provision for impairment of assets includes:
 - i) ₹34.65 Crore in the current year in respect of expenditure incurred on three coal blocks allotted to the Company and its subsidiaries, due to cancellation of coal blocks by the Supreme Court of India.
 - ii) ₹ 505.20 Crore in the current year in respect of exploratory wells in Sri Lanka impaired as the development of hydrocarbons in the said block is not commercially viable at the current prices.
 - iii) Previous year amount represents impairment of mining assets of Aluminium division at Lanjigarh, as the Ministry of Environment and Forests had rejected the Stage II clearance for the Niyamgiri mining project.
- c) The Company's subsidiary, Cairn India Limited has changed the method of depreciation on some of its oil and gas assets from 'Straight Line' method to the 'Unit of Production' method so as to be in compliance with the requirements of 'Guidance Note on Accounting for Oil and Gas Producing Activities (Revised 2013)' issued by the Institute of Chartered Accountants of India. The additional charge due to the same for the period up to March 31, 2014, aggregates ₹ 2,127.80 Crore. Consequently, the depreciation charge for the year ended March 31, 2015 is higher by ₹ 400.58 Crore.
- d) Provision for impairment of goodwill includes:
 - (i) Non-cash impairment charge of acquisition goodwill, in respect of the group's 'oil and gas' business aggregating ₹ 19,180.00 Crore. The impairment of goodwill was triggered by significant fall in the crude oil prices.

For the purpose of impairment testing, goodwill has been allocated to the 'Oil and Gas' cash generating unit ("CGU").

The recoverable amount of the CGU was determined based on the net selling price approach, as it more accurately reflects the recoverable amount based on management view of the assumptions that would be used by a market participant. This is based on the cash flows expected to be generated by the projected oil or natural gas production profiles up to the expected dates of cessation of production sharing contract (PSC)/cessation of production from each producing field based on current estimates of reserves and resources. It has been assumed that the PSC for Rajasthan block would be extended till 2030 on the same commercial terms. Discounted cash flow analysis used to calculate net selling price uses assumption for short term (five years) oil price and the long term nominal price of US\$ 84 per barrel derived from a consensus of various analyst recommendations. Thereafter, these have been increased at a rate of 2.5% per annum. The cash flows are discounted using the post-tax nominal discount rate of 10.32% derived from the post-tax weighted average cost of capital.

The impairment loss relates to the 'Oil and Gas' business reportable segments, however this has been shown as exceptional items and does not form part of the segment result for the purpose of segment reporting.

(ii) The mining operations at Copper Mines of Tasmania Pty Limited ("CMT"), Australia were temporarily suspended in January 2014 following a mud rush incident at the mines. On June 27, 2014, a rock fall occurred in the Prince Lyell mine affecting an access drive which connects the lower levels of the mine to surface. As a consequence, mining operations were put into Care and Maintenance.

Non-cash impairment charge of acquisition goodwill, in respect of CMT aggregating to ₹281.28 Crore was recognised during the year ended March 31, 2015. The impairment of goodwill was as a result of continued care & maintenance of the operations with nil production and consequent delay in start up of operations which is dependent on fresh exploration efforts.

For the purpose of impairment testing, goodwill has been allocated to the 'CMT' cash generating unit ("CGU"). The recoverable amount of the CGU was determined based on the net selling price approach. This is based on the cash flows



VEDANTA LIMITED 24-Jun-2015 04:32 EST RR Donnelley ProFile hkrdoc1 11.6.19 HKR nidem0ma FORM 6-K SNG

HTM ESS 00

expected to be generated by projected exploration & production profile of copper reserves. Discounted cash flow analyses used to calculate net selling price uses assumption for prices derived from the market projections. The cash flows are discounted using the post-tax nominal discount rate of 9.14% derived from the post-tax weighted average cost of capital.

The impairment loss relates to the 'Copper' business reportable segment; however this has been shown as exceptional items and does not form part of the segment result for the purpose of segment reporting.



VEDANTA LIMITED RR Donnelley ProFile HKR aquim0ma 24-Jun-2015 09:10 EST 942837 EX99 hkrdoc1 11.6.19 FORM 6-K SNG HTM ESS

Page 1 of 1

Company Management Statutory Financial We are Vedanta Overview Review Statements Reports

Consolidated

forming part of the consolidated financial statements as at and for the year ended March 31, 2015

32 Earnings per equity share (EPS)

Particulars		Year ended March 31, 2015	(₹ in Crore) Year ended March 31, 2014
(Loss) / Profit after tax attributable to equity share holders for Basic EPS		(15,645.77)	6,298.51
(Loss) / Profit after tax attributable to equity share holders for Diluted EPS *		(15,645.77)	6,298.51
Weighted average number of equity shares outstanding during the year:			
For Basic EPS For Diluted EPS *	Nos Nos	296,50,04,871 296,50,04,871	293,52,40,355 293,52,40,355
Basic EPS Diluted EPS *	₹	(52.77) (52.77)	21.46 21.46
Nominal Value per Share	₹	1/-	1/-

potential equity shares on account of FCCBs is anti-dilutive and hence the same has not been considered in calculating the diluted EPS.

The Group has revised the estimated useful lives of certain assets with effect from April 1, 2014, based on an independent 33 technical study and evaluation of the useful life of the assets conducted in this regard and management's assessment thereof. The details of previously applied depreciation rates / useful life and the revised estimated useful life, wherever the impact is significant are as follows:

Asset	Previous useful life (~Years)	Revised useful life (~Years)
Buildings (Residential, factory etc.)	28-58	30-60
Plant and equipment		
- Other than Continuous process plant	20	15
 Continuous process plant (for which no special rates prescribed) 	18	25
 Plant and equipment used in manufacture of non-ferrous metals 	18	40
Railway sidings	7	15
Roads	28-58	3-10
Office equipment	20	5
Furniture and fixtures	15	10
Vehicles	10	8-10

For assets subject to the depreciation rates prescribed by a regulatory authority, the prescribed rates are followed.

As a result of the revision in the estimated useful lives of certain assets as referred above:

- (i) The Company has fully depreciated the carrying value of assets, net of residual value, where the remaining useful life of the asset was determined to be nil as on April 1, 2014, and has adjusted an amount of ₹48.84 Crore (net of deferred tax of ₹ 15.61 Crore and Minority Interest of ₹ 16.70 Crore) against the opening Surplus balance in the Statement of Profit and Loss under Reserves and Surplus.
- The depreciation expense in the Statement of Profit and Loss for the year is lower by ₹864.85 Crore. (ii)



VEDANTA LIMITEDRR Donnelley ProFilehkrdoc1 11.6.19HKR nidem0ma24-Jun-2015 04:32 EST942837 EX99_1 2384FORM 6-KSNGrupee8HTM ESS0

Page 1 of 1

Vedanta Limited (formerly known as Sesa Sterlite Ltd. / Sesa Goa Ltd.)

Annual Report 2014-15

Notes

forming part of the consolidated financial statements as at and for the year ended March 31, 2015

34 The financial statements of the Joint Ventures are consolidated using proportionate consolidation method.

The Company's share of each of the assets, liabilities, income, expenses and capital commitments related to its interest in these Joint Ventures are:

	Acat	(▼ In Crore) As at
Balance Sheet	As at March 31, 2015	As at March 31, 2014
Equity and liabilities	<u> </u>	<u></u>
Shareholders' funds		
Share capital	2.64	2.64
Reserves and surplus	2,47	2.44
Non-current liabilities		
Long-term borrowings	0.01	0.01
Deferred tax liabilities (Net)	_	0.01
Other long-term liabilities	0.01	0.01
Long-term provisions	0.08	0.08
Current liabilities		
Trade payables	0.18	0.49
Other current liabilities	0.83	1.10
Short-term provisions	_	0.02
Total	6.22	6.80
Assets		
Non-current assets		
Fixed assets	4.68	4.58
Long-term loans and advances	0.09	0.34
Current assets		
Trade receivables	_	0.04
Cash and cash equivalents	0.83	1.14
Short-term loans and advances	0.56	0.61
Other current assets	0.06	0.09
Total	6.22	6.80
		(₹ In Crore)
	Year ended	Year ended
Statement of Profit and Loss	March 31, 2015	March 31, 2014
Revenue from operations (net)	2.35	2.34
Other income	0.02	0.05
Total revenue	2.37	2.39
Expenses		
Employee benefits expense	2.03	2.39
Finance costs	0.01	0.02
Depreciation, depletion and amortisation expense	0.07	0.08
Other expenses	0.30	3.73
Total expenses	2.41	6.22
Loss before tax	(0.04)	(3.83)
Tax expense	(0.04) (0.01)	(0.01)
Net loss for the period		
	(0.03) 0.23	(3.82) 0.34
Capital commitments (net of advances)	0.23	0.34



VEDANTA LIMITEDRR Donnelley ProFilehkrdoc1 11.8.19HKR aquim0ma24-Jun-2015 09:10 EST942837 EX99_1 2399*FORM 6-KSNGrupee8HTM ESSOC

Page 1 of 1

We are VedantaCompany OverviewManagement OverviewStatutory ReportsFinancial StatementsOverviewReviewReportsStatementsConsolidated

Notes

forming part of the consolidated financial statements as at and for the year ended March 31, 2015

35 The disclosures as required by AS 15 on "Employee Benefits" are as follows:

Part	icular <u>s</u>	2014-15	(T In Crore) 2013-14
(a)	Defined contribution plan		
	Employer's contribution to provident fund & family pension fund	126.84	88.75
	Employer's contribution to superannuation	34.02	29.75

The provident funds of Iron ore division, BALCO, HZL, SRL and SMCL are exempted under section 17 of Employees Provident Fund Act, 1952. Conditions for grant of exemption stipulates that the employer shall make good deficiency, if any, between the return guaranteed by the statute and actual earning of the Fund. Based on Guidance Note from The Institute of Actuaries - Valuation of Interest Guarantees on Exempt Provident Funds under AS 15 (Revised 2005) - for actuarially ascertaining such interest liability, there is no interest shortfall that is required to be met by Iron ore division, BALCO, HZL, SRL and SMCL as of March 31, 2015. Having regard to the assets of the fund and the return in the investments, the Group does not expect any deficiency in the foreseeable future.

Defined contribution plans in case of Black Mountain Mining (Proprietary) Limited is governed by South African Fund Act. Defined contribution fund for THL Zinc Namibia Holdings (Proprietary) Limited has been registered in Namibia in terms of the Pension Fund Act.

(b) Defined benefit plan

The disclosure as required under AS 15 regarding the Group's gratuity plan (funded) is as follows:

The Iron ore division of the Company, HZL and Cairn have constituted a trust recognized by Income Tax authorities for gratuity to employees, contributions to the trust are funded with Life Insurance Corporation of India (LIC) and ICICI Prudential Life Insurance Company Limited.

In accordance with Accounting Standard-15 'Employee Benefits', the Company and some of its subsidiaries have provided the liability on actuarial basis. As per the actuarial certificate, the details of the employees benefits plan - gratuity are:

Particulars Particulars	2014-15	(T In Crore) 2013-14
Actuarial assumptions		
Salary growth	5.00%-15.00%	3.00%-15.00%
Discount rate	7.80%-7.82%	9.00%
Expected return on plan assets	7.80%-9.45%	8.00%-9.45%
Mortality table	IALM(2006-08)	IALM(2006-08)
Expenses recognised in the Statement of Profit and Loss		
Current service cost	28.06	23.20
Interest cost	36.78	32.74
Expected return on plan assets	(24.83)	(22.59)
Net actuarial (gains)/losses recognised in the year	65.64	8.23
Total	105.65	41.58
Present value of defined benefit obligation		
Balance at the beginning of the year	425.71	54.54
Add: Pursuant to amalgamation	_	335.29
Add: On acquisition	-	41.50
Acquistion adjustments	2.52	_
Current service cost	28.06	23.20
Interest cost	36.78	32.74
Actuarial (gains)/losses on obligation	64.66	10.38
Benefits paid	(81.54)	(71.94)
Balance at the end of the year	476.19	425.71
Fair value of plan assets		
Balance at the beginning of the year	275.35	43.35



VEDANTA LIMITEDRR Donnelley ProFilehkrdoc1
11.6.19HKR nidem0ma24-Jun-2015 05:05 EST942837 EX99_1 2406*FORM 6-KSNGrupee10
rupee8HTM ESS00

Page 1 of 1

Vedanta Limited (formerly known as Sesa Sterlite Ltd. / Sesa Goa Ltd.)

Annual Report 2014-15

Notes

forming part of the consolidated financial statements as at and for the year ended March 31, 2015

		(₹ In Crore)
Particulars	2014-15	2013-14
Add: Pursuant to amalgamation		190.08
Add: On acquisition		22.61
Acquistion adjustments	2.52	
Expected returns on plan assets	24.83	22.59
Contribution	28.76	48.86
Actuarial gains/(losses)	(0.98)	2.17
Benefits paid	(47.78)	(54.33)
Prior year adjustments		0.02
Balance at the end of the year	282.70	275.35

					(₹ In Crore)
Assets and liabilities recognised in the Balance Sheet	2014-15	2013-14	2012-13	2011-12	2010-11
Present value of obligations at the end of the year	476.19	425.71	54.54	53.40	43.53
Less: Fair value of plan assets at the end of the year	(282.70)	(275.35)	(43.35)	(43.92)	(40.04)
Net liability recognised in the Balance Sheet	193.49	150.36	11.19	9.48	3.49
Experience adjustment on actuarial gain/(loss)					
Plan liabilities	(9.86)	0.68	(1.75)	0.27	(2.60)
Plan assets	15.51	21.49	1.18	0.24	3.23

Note:

In the absence of detailed information regarding Plan assets which is funded with Life Insurance Corporation of India and ICICI Prudential Life Insurance Company Limited, the composition of each major category of plan assets, the percentage or amount for each category to the fair value of plan assets has not been disclosed.

The estimate of rate of escalation in salary considered in actuarial valuation, takes into account inflation, seniority, promotion and other relevant factors including supply and demand in the employment market. The above is certified by the actuary.

The contributions expected to be made by the Group during the financial year 2015-16 are ₹43.31 Crore.

(c) Post employment medical benefits

The scheme is framed with a view to provide medical benefits to the regular employees of BALCO and BMM and their spouses subsequent to their retirement on completion of tenure including retirement on medical grounds and voluntary retirement on contributory basis subject to provisions as detailed hereunder.

Movement in present value of defined benefit obligation	<u> 2014-15</u>	(▼ In Crore) 2013-14
Obligation at the beginning of the year	47.38	47.40
Current service cost	1.02	1.21
Interest cost	4.33	4.15
Contribution from members	0.62	0.63
Actuarial loss/(gain)	5.92	(2.76)
Benefits paid	(2.20)	(2.12)
Foreign currency translation	(3.22)	(1.14)
Obligation at the end of the year	53.85	47.38



VEDANTA LIMITEDRR Donnelley ProFilehkrdoc1 11.6.19HKR aquim0ma24-Jun-2015 09:10 EST942837 EX99_1 24110FORM 6-KSNGrupee10 rupee8HTM ESS0

Page 1 of 2

We are VedantaCompany OverviewManagement OverviewStatutory ReportsFinancial StatementsConsolidated

Notes

forming part of the consolidated financial statements as at and for the year ended March 31, 2015

		(T In Crore)
Amount recognised in the Statement of Profit and Loss	2014-15	2013-14
Current service cost	1.02	1.21
Interest cost	4.33	4.15
Net actuarial (gains)/losses recognised in the period	5.92	(2.76)
Total	11.27	2.60

Actuarial assumptions	2014-15	2013-14
Salary growth	5%-7%	3%-7.5%
Discount rate	7.8%-8.85%	9%-9.2%
In service mortality	IALM(2006-08)	IALM(2006-08)
Post retirement mortality	LIC (1996-98) Ultimate	LIC (1996-98) Ultimate

					(₹ In Crore)
Amount recognised in the Balance Sheet	2014-15	2013-14	2012-13	2011-12	2010-11
Present value of obligations at the end of the year	53.85	47.38			
Less: Fair value of plan assets at the end of the year				_	
Net liability recognised in the Balance Sheet	53.85	47.38	_		_
Experience adjustment on actuarial Gain/(Loss)					
Plan liabilities	(3.73)	1.12	_	_	
Plan assets	_				_

The estimate of rate of escalation in salary considered in actuarial valuation, takes into account inflation, seniority, promotion and other relevant factors including supply and demand in the employment market. The above is certified by the actuary.

36 The Scheme of Amalgamation and Arrangement amongst Sterlite Energy Limited ('SEL'), Sterlite Industries (India) Limited ('Sterlite'), Vedanta Aluminium Limited ('VAL'), Ekaterina Limited ('Ekaterina'), Madras Aluminium Company Limited ('Malco') and the Company (the "Scheme") had been sanctioned by the Honorable High Court of Madras and the Honorable High Court of Judicature of Bombay at Goa. The Scheme had been given effect to in the year ended March 31, 2014. Subsequent to, the effectiveness of the Scheme, the Commissioner of income tax, Goa and the Ministry of Corporate Affairs have challenged the orders of the High Court of Judicature of Bombay at Goa by way of a Special Leave Petition before the Supreme Court. Further, a creditor and a shareholder have challenged the order of the High Court of Madras. The said petitions have not yet been admitted pending hearing.

37 (i) Karnataka mining

Consequent to the clearance for resumption of iron ore mining operations at Karnataka by the Honourable Supreme Court of India (the "Supreme Court"), the Company had resumed mining operations with effect from December 28, 2013 but had to again suspend operations from July 31, 2014 due to the expiry of Temporary Working Permission. Subsequent thereto, on execution of Mining Lease Deed (ML) and Final Forest

conditions; but no mining operations can be carried out until renewal/execution of mining lease deeds by the State Government. It also directed that out of the sale proceeds of the e-auction of excavated ore, leaseholders to be paid average cost of excavation of iron ore, and the balance amounts are to be allocated amongst various affected stakeholders and unallocated amounts to be appropriated to the State Government. In pursuance of the said judgement, the State Government of Goa has on October 1, 2014 announced the Goa Grant of Mining Leases Policy, 2014. The State Government has renewed the mining leases and the Company is in the process of obtaining other approvals/clearances. The Government of Goa has vide its order dated January 15, 2015 revoked its earlier order on temporary suspension of mining operations in the State of Goa. In view of the above developments, the Company expects to restart mining activities in Goa shortly.

b) In view of the Supreme Court judgment designating the State Government as owners of the ore and mine lessees entitled to reimbursement of the average cost of excavation and based on rules framed for the auction of such ore, during the year



VEDANTA LIMITED 24-Jun-2015 09:10 EST RR Donnelley ProFile hkrdoc1 11.6.19 HKR aquim0ma 942837 EX99 1 241

SNG

HTM ESS 00 Page 2 of 2

Clearance (FC) during the year, the Company has resumed mining operations in Karnataka on February 28, 2015.

(ii) Goa mining

FORM 6-K

The Honourable Supreme Court of India a) (the "Supreme Court") vide its judgment dated April 21, 2014 had lifted the ban on mining in the State of Goa, subject to certain

inventories of carrying value of ₹ 475.15 Crore, which would have been disclosed as such and included in inventories as at March 31, 2014, have instead been disclosed as "Claims and other receivables" under the head "Short-term loans and advances" as at March 31, 2015.



VEDANTA LIMITEDRR Donnelley ProFilehkrdoc1
11.6.19HKR nidem0ma24-Jun-2015 04:33 EST942837 EX99_1 2425FORM 6-KSNGrupee10
rupee8HTM ESS0

Page 1 of 2

Vedanta Limited (formerly known as Sesa Sterlite Ltd. / Sesa Goa Ltd.)

Annual Report 2014-15

Notes

forming part of the consolidated financial statements as at and for the year ended March 31, 2015

- Pursuant to introduction of 'The Mines and Mineral (Development and Regulation) Amendment Act, 2015' during the year, which is effective from January 12, 2015, HZL has created liability in terms of Sections 9 B (6) and 9C of the Act towards proposed contribution to 'District Mineral Foundation' and 'National Mineral Exploration Trust' amounting to ₹ 119. 98 Crore on best management estimates. Above charge to Statement of Profit and Loss has been included under Royalty expenses, which has been calculated @33% and @2% on the royalty expenses respectively.
- 39 Certain foreign exchange hedging instruments which qualify for being designated as "hedges of net investment in foreign operation", have been so designated. Consequently, mark to market exchange losses (spot movement) on such forward exchange contracts amounting to ₹ 137.41 Crore have been recognised in the Foreign Currency Translation Reserve during the year ended March 31, 2015.
- 40 The Board of Directors in its meeting held on April 29, 2014, had approved the merger of Goa Energy Limited and Sterlite Infra Limited with the Company with effect from the appointed date of April 1, 2014. The Scheme of Amalgamation amongst Goa Energy Limited (GEL), Sterlite Infra Limited (SIL) (fully owned subsidiary companies) and Vedanta Limited was sanctioned by the High Court of Judicature of Bombay at Goa vide its order dated March 12, 2015 and High Court of Madras vide its order dated March 25, 2015 respectively. The scheme became effective from March 24, 2015 for Vedanta and GEL and from April 8, 2015 for Vedanta and SIL, being the date of filing the respective orders with the Registrar of Companies.
- The provisions of Section 135 of the Companies Act, 2013 are applicable to the entities incorporated in India. Accordingly, the Group has incurred ₹ 162.20 Crore during the year on account of expenditure towards Corporate Social Responsibility as indicated below:

Particulars	(₹ in Crore)
General expenses (Refer note no.30)	156.92
Salaries and wages (Refer note no.28)	2.30
Depreciation (Refer note no.14)	2.67
Capital work-in-progress [Refer note no.14(k)]	0.31
Total	162.20

42 A) Contingent liabilities

	D.		As at March 31, 2015	(T In Crore) As at March 31, 2014
(a)		ted liabilities in appeal		
	(1)	Income tax demands principally in respect of tax holiday claims and disallowances of expenditure	2.050.57	2 010 00
	(** <u>)</u>	relating to exempt income etc.	2,878.76	2,919.88
	(ii)	Sales tax and entry tax demands relating to tax on freight, tax rate differences, stock transfer matters etc.	834.03	622.76
	(iii)	Excise duty relating to disputes in respect of dutiability and availing of cenvat credit on certain capital goods		
		and other inputs.	626.24	297.38
	(iv)	Service tax demands for certain services rendered	291.94	238.51
	(v)	Custom duty for import/export of goods	43.88	25.74
	(vi)	Forest development tax	297.80	297.80
	(vii)	Cess on transportation of ore, coal and coke	151.47	150.50
	(viii)	Royalty demand in Karnataka	12.11	12.11
	(ix)	Other matters principally related to certain indirect		
		taxes/duties/marine claims	52.18	36.49
(b)	Claim	s against the Company not acknowledged as debts		
	relatin	g to:		
	-	Energy development cess claimed by the Government		
		of Chhattisgarh	485.45	437.94
	-	Mining cases	333.90	333.88



VEDANTA LIMITED 24-Jun-2015 04:33 EST 942837 EX99_1 242 RR Donnelley ProFile hkrdoc1 11.6.19 HKR nidem0ma HTM ESS OC Page 2 of 2 FORM 6-K SNG Suppliers and contractors Renewable Energy Purchase Obligation 322.30 141.87 440.22 237.04 VAT input on Coal 128.26 76.33 Others 452.28 356.17 (c) Letters of Credit issued to suppliers 19.61



VEDANTA LIMITED RR Donnelley ProFile hkrdoc1 HKR aquim0ma 24-Jun-2015 09:10 EST 942837 EX99_1 243 6

FORM 6-K

SNG

rupee10

HTM ESS

OC

OCCUPANT A CHINITED

OCCUPANT A CHINITED

TIMIT A QUILININIA

24-341-2013 03.10 EST

S42637 EX39_1 243 0

THM ESS

OCCUPANT A CHINITED

OCCU

Page 1 of 2

We are VedantaCompany OverviewManagement OverviewStatutory ReportsFinancial StatementsConsolidated

Notes

forming part of the consolidated financial statements as at and for the year ended March 31, 2015

- (d) Certain cases have been filed by the erstwhile land owners against the State of Punjab, which are pending in the Honourable District Court at Mansa. TSPL has filed application for acceding as party to the dispute in the matter to safeguard its interest. Other than the above, except for one case all other land cases filed against the TSPL for enhancement of compensation were dismissed by the Hon'ble District Court at Mansa during the previous year.
- TSPL had entered into a long term Power (e) Purchase Agreement ("PPA") with Punjab State Power Corporation Limited ("PSPCL") for supply of power. Due to delay in fulfilment of certain obligations by PSPCL as per the PPA, other related reasons and force majeure events, there was a delay in implementation / completion of the project as compared to the PPA timelines. TSPL has received notices of claims from PSPCL seeking payment of Liquidated damages (LD) of ₹317.64 Crore (maximum) each for delay in commissioning of Unit I, II and III totalling to ₹952.92 Crore (Previous year ₹635.28 Crore for Unit I and II).

During the current year, PSPCL invoked the Performance Bank Guarantee of ₹ 150.00 Crore to recover the LD on account of delay in Commercial Operation Date (COD) of Unit I. TSPL had filed a petition at Punjab State Electricity Regulatory Commission ("PSERC") for adjudication of the above dispute. PSERC had ordered that the matter be adjudicated by Arbitrator and has ordered stay on invocation of Bank Guarantee to continue till matter is adjudicated by the Sole Arbitrator. PSPCL filed an appeal before Appellate Tribunal for Electricity (APTEL) against PSERC order, pleadings are complete and matter is scheduled for hearing. On the basis of facts supported by legal opinion, no provision is considered necessary at this stage.

(f) In March 2014, Cairn received a notice from the Indian Tax Authorities ("Tax Authorities") alleging failure by Cairn to withhold tax on the consideration paid to Cairn UK Holdings Limited ("CUHL") in the year 2006-07, the then holding company. The said transaction relates to the

that Vedanta Resources Plc has a good case to defend as per provisions of BIT, the benefit of which would ultimately accrue to Cairn.

Further, Cairn has been advised that there could be no liability on Cairn on account of not withholding the taxes in the year 2006-07 based on provisions of law prevailing at the time of transaction as the aforesaid retrospective amendment has cast an impossible obligation on Cairn to deduct tax by having to predict and anticipate that the retrospective amendment will be made by legislature on a future date. Cairn has approached the Hon'ble Delhi High Court against the said order and also filed an appeal before the Commissioner of Income Tax (Appeals) to defend its said position.

In case of Cairn, Section 80-IB (9) of the Income Tax Act, 1961 allows the deduction of 100% of profits from the commercial production or refining of mineral oil. The term 'mineral oil' is not defined but has always been understood to refer to both oil and gas, either separately or collectively. The 2008 Indian Finance Bill appeared to remove this deduction by stating [without amending section 80-IB (9)] that "for the purpose of section 80-IB (9), the term 'mineral oil' does not include petroleum and natural gas, unlike in other sections of the Act". Subsequent announcements by the Finance Minister and the Ministry of Petroleum and Natural Gas have confirmed that tax holiday would be available on production of crude oil but have continued to exclude gas.

Cairn filed a writ petition to the Gujarat High Court in December 2008 challenging the restriction of section 80-IB to the production of oil. Gujarat High Court did not admit the writ petition on the ground that the matter needs to be first decided by lower tax authorities. A Special Leave Petition has been filed before Supreme Court against the decision of Gujarat High Court. However in an another similar case, the Gujarat High Court has held that tax holiday benefit would extend to production of gas. In the event this challenge is unsuccessful, the potential liability for tax and related interest on tax holiday claimed



RR Donnelley ProFile 24-Jun-2015 09:10 EST hkrdoc1 11.6.19 HKR aquim0ma

VEDANTA LIMITED FORM 6-K SNG

acquisition of the shares of Cairn India Holdings Limited ("CIHL"), a 100% subsidiary of Cairn, from CUHL during the financial year 2006-07 as a part of group reorganization by the then ultimate parent company Cairn Energy Plc. Based upon the retrospective amendment(s) made in the year 2012 by inserting explanation 5 of section 9(1)(i) of the Income Tax Act, 1961, the tax authorities vide its order dated March 11, 2015, have raised a demand of approx. ₹ 20,494.73 Crore (comprising tax of appox. ₹ 10,247.36 Crore and interest of an equivalent amount) for not withholding tax on the consideration paid to CUHL, for acquiring shares of CIHL. Tax authorities have stated in the said order that a short term capital gain of ₹24,503.50 Crore accrued to CUHL on transfer of the shares of CIHL to the Company in financial year 2006-07, on which tax should have been withheld by Cairn. Cairn understands that a tax demand has also been raised by the Tax Authorities on CUHL with respect to taxability of alleged capital gain earned by CUHL.

In this regard, Vedanta Resources Plc (holding company) filed a Notice of Claim against the Government of India under the UK-India bilateral investment treaty (the "BIT") in order to protect its legal position and shareholder interests. Management has been advised

- on gas is approximately ₹282.01 Crore (Previous year ₹254.97 Crore).
- (h) Ravva Joint Venture Arbitration proceedings: Base Development Cost

In case of Cairn, Ravva Joint venture had received the notice from Ministry of Petroleum & Natural Gas, Government of India (GOI) for the period from 2000-05 for USD 129 million for an alleged underpayment of profit petroleum to the Indian Government, out of which, Group's share will be USD 29 million (approximately ₹ 181.65 Crore) [Previous year: USD 29 million (approximately ₹ 173.76 Crore)] plus potential interest at applicable rate (LIBOR plus 2% as per PSC).



VEDANTA LIMITEDRR Donnelley ProFilehkrdoc1 11.8.19HKR pf_rend24-Jun-2015 01:14 EST942837 EX99_1 2443*FORM 6-KSNGrupee10HTM ESS00

Page 1 of 2

Vedanta Limited (formerly known as Sesa Sterlite Ltd. / Sesa Goa Ltd.)

Annual Report 2014-15

Notes

forming part of the consolidated financial statements as at and for the year ended March 31, 2015

This claim relates to the Indian Government's allegation that the Ravva JV had recovered costs in excess of the Base Development Costs ("BDC") cap imposed in the PSC and that the Ravva JV had also allowed these excess costs in the calculation of the Post Tax Rate of Return (PTRR). Joint venture partners initiated the arbitration proceedings and Arbitration Tribunal published the Award on January 18, 2011 at Kuala Lumpur, allowing Claimants (including Cairn) to recover the Development costs spent to the tune of USD 278 million and disallowed over run of USD 22.30 million spent in respect of BDC along with 50% legal costs reimbursable to the Joint venture partners. High Court of Kuala Lumpur dismissed Government of India's (GOI) application of setting aside the part of the Award on August 30, 2012 with costs. However, GOI appealed before the Court of Appeal against the High Court's order and the same dismissed the GOI's appeal on June 27, 2014. However, GOI still preferred to challenge the same before the Federal Court, Kuala Lumpur and their Leave to Appeal is pending. GOI has also issued Show Cause Notice on this matter which Cairn has replied to and also filed an application for enforcement of Award before Delhi High Court as an abundant caution. Next hearing is due on June 29, 2015.

(i) Ravva Joint Venture Arbitration proceedings: ONGC Carry

Cairn is involved in a dispute with GOI relating to the calculation of payments that it was required to make in connection with the Ravva field. The Ravva PSC obliges Cairn to pay proportional share of ONGC's exploration, development, production and contract costs in consideration for ONGC's payment of costs related to construction and other activities it conducted in Ravva prior to the effective date of the Ravva PSC (the "ONGC Carry"). The question as to how the ONGC Carry is to be calculated, along with other issues, was submitted to an international arbitration panel in August 2002 which rendered a decision on the ONGC Carry in Cairn's favour and four other issues in favour of GOI in October 2004 ("Partial Award"). The GOI filed a

- During the financial year 2009-10, BALCO (i) has received a demand from Chief Electrical Inspector, Government of Chhattisgarh to pay ₹ 240.43 Crore on account of electricity duty on generation of power of its 540 MW power plant due to non submission of Eligibility certificate. BALCO has already applied for the eligibility certificate. On the basis of legal opinion obtained, BALCO is of the view that it is legally entitled to receive the exemption from payment of electricity duty under the Industrial Policy 2001-06 and the demand raised by Chief Electrical Inspector is misconceived in law. The amount for the period subsequent to March 31, 2009 till March 31, 2015 amounts to ₹413.77 Crore. Therefore, based on the grounds stated above, Group has neither recognised a provision nor disclosed as a contingent liability considering the possibility of an outflow of resources embodying economic benefits as remote.
- (k) Shenzhen Shandong Nuclear Power Construction Co. Limited ('SSNP') subsequent to terminating the EPC contract invoked arbitration as per the contract alleging non-payment of their dues towards construction of a 210 MW co-generation power plant for refinery expansion project, and filed a claim of ₹ 1,553.00 Crore. Based on the assessment, the Company had booked the liability for ₹ 174.00 Crore in earlier years and continues to defend the balance claim. The Company is defending the claim and has filed a counter claim of ₹ 2,458.00 Crore for delays caused for which SSNP is responsible. SSNP has also filed a petition under Section 9 of the Arbitration and Conciliation Act, 1996 before the Bombay High Court praying for interim relief seeking restrain order on encashment of Advance Bank Guarantee (ABG), injunction from disposing or creating third party right over Plant & Machinery (P&M) at the project site and security for the amount due under the contract. The Bombay High Court initially dismissed their petition, but on a further appeal by SSNP, the Division Bench of the Bombay High Court directed the Company to deposit a bank guarantee for an amount of ₹ 187.00 Crore as a security, being a prima facie representation of the claim, until arbitration proceedings are completed. The



VEDANTA LIMITED RR Donnelley ProFile 11.6.19 HKR pf_rend 24-Jun-2015 01:14 EST 942837 EX99_1 244 3

SNG rupee10

Page 2 of 2

Company has deposited a bank guarantee of

challenge to the ONGC Carry decision in the Malaysian courts, as Kuala Lumpur was the seat of the arbitration. The Federal Court of Malaysia which adjudicated the matter on October 11, 2011, upheld the Partial Award. Company persuaded with Ministry of Petroleum and Natural Gas (MoPNG) to implement the Partial Award while reconciling the statement of accounts as outlined in Partial Award ever since the Federal Court adjudication in place. However, MoPNG has issued a Show Cause Notice on July 10, 2014 alleging that profit petroleum has been short-paid. Cairn had requested for Tribunal's reconstitution to publish the Final Award since it has retained the jurisdiction if parties are unable to agree on quantification sums due and payable to each other pursuant to the Partial Award. Accordingly, Tribunal was reconstituted and the next hearing is due on September 24, 2015. While Cairn does not believe the GOI will be successful in its challenge, if the arbitral award is reversed and such reversal is binding, Cairn could be liable for up to approximately USD 63.90 million (approximately ₹ 400.26 Crore) [Previous year: USD 63.90 million (approximately ₹ 382.89 Crore)] plus interest. GOI has issued a Show Cause Notice to make the payment and Cairn filed its submissions on March 25, 2015.

FORM 6-K

Company has deposited a bank guarantee of equivalent amount to the satisfaction of the Prothonotary, Bombay High Court.

Moreover, the SSNP's Application under Section 31(6) of Arbitration Act for Interim Award of ₹ 202.00 Crore was also disallowed by the majority bench of the tribunal as pre-mature and unjustified.

Management is of the opinion that this claim is not valid under the terms of the contract with SSNP and it is unlikely that SSNP can legally sustain the claim and accordingly, no provision is considered necessary.



24-Jun-2015 09:10 EST **VEDANTA LIMITED** RR Donnelley ProFile HKR aquim0ma FORM 6-K SNG HTM ESS 00

Page 1 of 2

Management Company Statutory Financial We are Vedanta Overview Review Reports Statements Consolidated

forming part of the consolidated financial statements as at and for the year ended March 31, 2015

(1) The Company had entered into an EPC contract with SEPCO Electric Power Construction Corporation (SEPCO) for setting up 1,980 MW Independent Power Plant at Talwandi, Punjab. The said contract has been novated in the name of Talwandi Sabo Power Limited (TSPL) by virtue of a novation agreement dated November 17. 2009 between the company, TSPL and SEPCO and all rights and obligations of the Company have been assigned to TSPL by virtue of the novation agreement. The Company has guaranteed to SEPCO to discharge TSPL's obligation, including right of recourse to the Company under the guarantee, in case of failure of TSPL to perform its obligations under the EPC contract.

Future cash flows in respect of the above, if any, is determinable only on receipt of judgement/decisions pending with relevant authorities. The Group does not expect the outcome of matters stated above to have a material adverse effect on the Group's financial position, results of operations or cash flows.

B) Capital and other commitments

			As at March 31, 2015	(T In Crore) As at March 31, 2014
(a)	Capi	tal commitments		
	i)	Estimated amount of contracts remaining to be executed on Capital account and not provided for (net of advances).	6,193.48	7,844.29
	ii)	Share of Joint ventures exploration activities and development activities	2,264.68	6,305.47
(b)	Othe	r commitments	2,204.00	0,303.47
(0)	i)	The Company has given corporate guarantees to regulatory authorities on behalf of Volcan Investments Limited	115.00	115.00
	ii)	Export obligations against the import licenses taken for import of capital goods under the Export Promotion Capital Goods Scheme and advance license.	16,710.08	22,598.45
	iii)	Customs duty bond taken for Project Import/Export	979.41	4,301.94
	iv)	Estimated cost of variation in copper and precious metals quantity due to adjustments done based on metal contents as per laboratory assessments pending receipt of final invoice	46.13	37.28
	v)	Share of Joint ventures minimum exploration	40.13	31.20
	v)	commitments as per the production sharing contracts	2,123.49	1,095.34

Power Division of the Company has signed vi) a long term power purchase agreement (PPA) with Gridco Limited for supply of 25% of power generated from the power station with additional right to purchase power at 5%/7% at variable cost as per the conditions referred to in PPA. The PPA has a tenure of twenty five years.

of the plant stating that the plant's emission were within prescribed standards and based on this report, NGT ruled on July 15, 2013 that the copper smelter could continue its operations. NGT vide its final judgment dated August 08, 2013 made its interim order dated May 31, 2013 absolute and allowed the copper smelter to continue its operation subject to it implementing all recommendations and suggestions given by Expert



VEDANTA LIMITED RR Donnelley ProFile hkrdoc1 11.6.19 HKR aquim0ma 24-Jun-2015 09:10 EST 942837 EX99_1 245 9*
FORM 6-K SNG rupee8 HTM ESS OC

Page 2 of 2

- vii) TSPL has signed a long term Power Purchase Agreement (PPA) with Punjab State Power Corporation Limited (PSPCL) [formerly known as Punjab State Electricity Board (PSEB)] for supply of power generated from the power plant. The PPA has tenure of twenty five years.
- C) In an appeal filed by the Company against the closure order of the Tuticorin Copper smelter by Tamilnadu Pollution Control Board ("TNPCB"), the appellate authority National Green Tribunal ("NGT") passed an interim order on May 31, 2013 allowing the copper smelter to recommence operations and appointed an Expert Committee to submit a report on the plant operations. Post the interim order, the plant recommenced operations on June 23, 2013. The Expert Committee submitted a report on the operations

Committee for better functioning of the copper smelter in a time bound manner. The Company has implemented all of the recommendations and the copper smelter has been operating normally. TNPCB has filed appeals against the interim and final orders of the NGT before the Supreme Court of India, which are pending as on date.



VEDANTA LIMITED RR Donnelley ProFile 11.6.19 HKR nidem0ma 24-Jun-2015 05:04 EST 942837 EX99_1 246 10

SNG

HTM ESS (

Vedanta Limited (formerly known as Sesa Sterlite Ltd. / Sesa Goa Ltd.)

Annual Report 2014-15

Notes

FORM 6-K

forming part of the consolidated financial statements as at and for the year ended March 31, 2015

D) i) Lanjigarh project - Niyamgiri mining lease:

In respect of the Niyamgiri mining lease of the Company, the Honourable Supreme Court in its order dated April 18, 2013 directed the Government of Odisha ("GOO") to place any unresolved issues and claims of the local communities under the Forest Right Act and rules before the Gram Sabha. The GOO completed the process of conducting Gram Sabha meetings in 12 villages and submitted its report on the proceedings to the Ministry of Environment and Forests ("MOEF"). Further the MOEF based on the report submitted by the GOO rejected the grant of stage II forest clearance for the Nivamgiri project of Orissa Mining Corporation Limited, which is one of the sources of supply of bauxite to the alumina refinery at Lanjigarh. In terms of the Memorandum of Understanding with the GOO (through OMC), 150 million tonnes of bauxite is required to be made available to the Company. The Company is also considering sourcing of bauxite from alternate sources to support the existing and the expanded refinery operations. The Company is also pursuing with Government of Odisha and Ministry of Mines, Government of India for securing bauxite to refinery in terms of MOU with GOO.

ii) Expansion of alumina refinery:

Environment Clearance (EC) process has gone ahead with a favorable Public Hearing, and Expert Appraisal Committee, in its meeting held on January 9, 2015, has recommended the project for EC subject to Stage-I forestry clearance for the Gramya Jungle Jogya land which is under pursuance. Pending the same, the expansion project continues to be on hold.

Both the above matters are critical to the planned operations of the aluminium division of the Company and, if government approvals are not obtained timely, could adversely impact its performance, although significant steps have been taken during the year by management for procuring bauxite from alternate mines/ sources.

- E) The Central Excise Department had, in June 2010, alleged violation of Advance license conditions for the period 2005- 2009 on the Company. Show cause notice in this regard has been served on the Company. The Company has filed a writ petition to quash the Show Cause Notice on recoveries / further proceedings from the Honourable Madras High Court, Madurai Bench in this matter. The Company has also been legally advised that the alleged charges are not legally sustainable and there is no financial liability on the Company.
- F) Except as described above, there are no pending litigations which the Group believes could reasonably be expected to have a material adverse effect on the results of operations, cash flow or the financial position of the Group.



942837 EX99 8* 0C 1 247

24-Jun-2015 09:10 EST HKR aquim0ma

Overview Company

Management

Statutory Reports

Consolidated Statements Financial

(₹ in Crore)

HTM ESS
Page 1 of
We are Vedanta Notes 3 forming part of the consolidated financial statements as at and for the year ended March 31, 2015

Segment Information as per Accounting Standard 17 on Segment Reporting **Information about Primary Business Segments**

Non-cash expenditure other man — 0.10 15.79 81.09	219.27 411.31 693.00 1,102.18		Total liabilities 2,378.43 2,296.91 3,352.21 3,398.31 5	Unallocated corporate liabilities	Segment liabilities 2,378.43 2,296.91 3,352.21 3,398.31 5	Total assets 7,921.67 8,681.00 43,663.37 42,950.65 5,1	Unallocated corporate assets	Segment assets 7,921.67 8,681.00 43,663.37 42,950.65 5,1	1,134.85 764.95 1,795.12 539.24	Less: Exceptional items 281.28 — 29.41 66.84	Less: Income tax (including Deferred tax) — — — — —	Add: Other income — — — — —	1 1	1,416.13 764.95 1,824.53 606.08	rporate expenses — — — — —	tresult 1,416.13 764.95 1,824.53 606.08	Results	20,593.70 12,726.30 10,778.79	uty recovered on sales 1,086.83 876.96 1,059.61 1,001.10	Gloss (IIII) 21,470.00 13,763.71 11,773.89 2		sales 110.03 30.22 22.96 19.86	23,609.16 21,440.44 13,762.95 11,760.03 sales 110.03 30.22 22.96 11.760.86 21.76 11.
1.50 28.48 305.46	129.20 111.21 359.28	285.12	551.42 330.47 2,567.15		551.42 330.47 2,567.15	5,159.72 5,192.40 20,660.98		5,159.72 5,192.40 20,660.98	(349.73) (556.30) 511.21	- 100.26 2.43			I	(349.73) (456.04) 513.64	 	(349.73) (456.04) 513.64		275.53 30.89 4,140.03		30.89 4		22.44	257.92 8.45 3,410.16 17.61 22.44 729.94
16 221.19 —	594.59 1,424.62	2,018.93 1,602.70	3,103.61 2,880.63	' 	3,103.61 2,880.63	19,581.85 16,991.63	 	19,581.85 16,991.63	430.52 6,913.04	13 — 2.81				430.52 6,915.85	· -	430.52 6,915.85		3,795.09 18,018.44	- 1,311.69	3,795.09 19,330.13	230.18 —		3,538.91 19,330.13
 	1,615.38 4,245.78 2,454.		2,840.98 5,299.46 5,864.		5,299.46	16,661.53 31,851.82 54,133.54		16,661.53 31,851.82 54,133.54	6,409.57 (17,399.49) 6,164.77	— 21,813.00 —			I	6,409.57 4,413.51 6,164.77		6,409.57 4,413.51 6,164.77		17,295.90 14,645.37 11,903.73		18,592.91 14,645.37 11,903.73			18,509.83 14,645.37 11,903.73
	90 79.50 87.20	40.53	211.27 275.79		211.27 275.79	1,949.05 2,088.08		54 1,949.05 2,088.08	339.64		1	1		77 339.64 48.83	1	77 339.64 48.83		2	132.25	2,607.83 2	668.97	2900000	73 1.938.86 1.839.07
I I	8.51 505.55	5.47 6.98	83,636.84 89,228.75	83,636.84 89,228.75		62,084.18 64,855.96	62,084.18 64,855.96	1	48.83 (4,318.12) (3,462.20)		1,448.36 (846.85)	2,977.20 2,073.47		_	188.18 1,288.11	1							
 	I	I I			1	1		I I	 	1	 	1	1	1	 	 		(1,549.51) (970.83)			(1,549.51) (970.83)		
322.75 332.61	7,159.16 6,882.32		100,877.41 107,338.90	83,636.84 89,228.75	17,240.57 18,110.15	190,282.42 214,145.01	62,084.18 64,855.96	128,198.24 149,289.05	(11,373.48) 10,339.38			2,977.20 2,073.47		Ĺ	188.18 1,288.11	15,073.57 13,968.68		٦	3,590.45	76,954.55 69,000.46		/ 6,954.55 69,000.46	

Segment Revenue, Results, Assets and Liabilities include the respective amounts identifiable to each of the segments and amount allocated on a reasonable basis. Unallocated expenditure consist of common expenditure incurred for all the segments and expenses incurred at corporate level. The assets and liabilities that cannot be allocated between the segments are shown as unallocated corporate production of oil and gas (c) Iron ore (d) Copper which consist of mining of copper concentrate, manufacturing of Copper Cathode, Continuous Cast Copper Rod, Anode Slime including from purchased concentrate and manufacturing of precious metal from anode slime, Sulphuric acid, Phosphoric acid (e) Aluminium which consist of mining of bauxite and manufacture of alumina and various aluminium comprise of pig iron, metallurgical coke, port/berth etc. products (f) Power which consists of Power excluding captive power but including power facilities predominantly engaged in generation and sale of commercial power and (g) Others business segment

RR Donnelley ProFile

 Ξ

hkrdoc1 11.6.19

SNG

VEDANTA LIMITED

FORM 6-K

assets and unallocated corporate liabilities respectively



 VEDANTA LIMITED
 RR Donnelley ProFile
 hkrdoc1 11.6.19
 HKR cotem0ma
 24-Jun-2015 04:23 EST
 942837 EX99_1 248
 5

 FORM 6-K
 SNG
 rupee8
 HTM ESS
 00

Page 1 of 1

Vedanta Limited (formerly known as Sesa Sterlite Ltd. / Sesa Goa Ltd.)

Annual Report 2014-15

Notes

forming part of the consolidated financial statements as at and for the year ended March 31, 2015

II) Information about secondary segment

•	1: 16	G 437	(₹ In Crore)
	raphical Segments enue by geographical segment	Current Year	Previous Year
India	• • • • •	44,798.11	41,108.18
	ide India	28,565.99	24,625.10
Tota		73,364.10	65,733.28
Carı	rying amount of segment assets		
India		121,986.90	141,259.31
	side India	6,207.64	8,029.74
Tota	ત્રી	128,194.54	149,289.05
Segn	nent capital expenditure		
India		8,569.30	8,242.08
Outs	side India	455.27	565.74
Tota	ıl	9,024.57	8,807.82
Recor	nailiation between gogment versance and entermise versance		
	ncination between segment revenue and enterprise revenue		(₹ In Crore)
	nciliation between segment revenue and enterprise revenue culars	Current Year	(T In Crore) Previous Year
Partic	· · · · · · · · · · · · · · · · · · ·	Current Year	\
Partic	nent revenue (net of excise duty) Copper	22,632.36	Previous Year 20,593.70
Partic	culars nent revenue (net of excise duty) Copper Aluminium	22,632.36 12,726.30	20,593.70 10,778.79
Partic	culars nent revenue (net of excise duty) Copper Aluminium Iron Ore	22,632.36 12,726.30 275.53	20,593.70 10,778.79 30.89
Partic	culars ment revenue (net of excise duty) Copper Aluminium Iron Ore Power	22,632.36 12,726.30 275.53 4,140.03	20,593.70 10,778.79 30.89 3,795.09
Partic	culars ment revenue (net of excise duty) Copper Aluminium Iron Ore Power Zinc, Lead and Silver	22,632.36 12,726.30 275.53 4,140.03 18,018.44	20,593.70 10,778.79 30.89 3,795.09 17,295.90
Partic	Culars nent revenue (net of excise duty) Copper Aluminium Iron Ore Power Zinc, Lead and Silver Oil and Gas	22,632.36 12,726.30 275.53 4,140.03 18,018.44 14,645.37	20,593.70 10,778.79 30.89 3,795.09 17,295.90 11,903.73
Partic	Collars nent revenue (net of excise duty) Copper Aluminium Iron Ore Power Zinc, Lead and Silver Oil and Gas Others	22,632.36 12,726.30 275.53 4,140.03 18,018.44 14,645.37 2,475.58	20,593.70 10,778.79 30.89 3,795.09 17,295.90 11,903.73 2,306.01
Partic Segn	culars nent revenue (net of excise duty) Copper Aluminium Iron Ore Power Zinc, Lead and Silver Oil and Gas Others Eliminations	22,632.36 12,726.30 275.53 4,140.03 18,018.44 14,645.37 2,475.58 (1,549.51)	20,593.70 10,778.79 30.89 3,795.09 17,295.90 11,903.73 2,306.01 (970.83)
Partic Segn	culars nent revenue (net of excise duty) Copper Aluminium Iron Ore Power Zinc, Lead and Silver Oil and Gas Others Eliminations al Segment Revenue	22,632.36 12,726.30 275.53 4,140.03 18,018.44 14,645.37 2,475.58	20,593.70 10,778.79 30.89 3,795.09 17,295.90 11,903.73 2,306.01
Partio	nent revenue (net of excise duty) Copper Aluminium Iron Ore Power Zinc, Lead and Silver Oil and Gas Others Eliminations al Segment Revenue	22,632.36 12,726.30 275.53 4,140.03 18,018.44 14,645.37 2,475.58 (1,549.51) 73,364.10	20,593.70 10,778.79 30.89 3,795.09 17,295.90 11,903.73 2,306.01 (970.83) 65,733.28
Partic Segn	culars ment revenue (net of excise duty) Copper Aluminium Iron Ore Power Zinc, Lead and Silver Oil and Gas Others Eliminations al Segment Revenue erprise revenue enue from operations (net)	22,632.36 12,726.30 275.53 4,140.03 18,018.44 14,645.37 2,475.58 (1,549.51) 73,364.10	20,593.70 10,778.79 30.89 3,795.09 17,295.90 11,903.73 2,306.01 (970.83) 65,733.28
Partio	culars ment revenue (net of excise duty) Copper Aluminium Iron Ore Power Zinc, Lead and Silver Oil and Gas Others Eliminations al Segment Revenue erprise revenue enue from operations (net) c: Other operating revenues	22,632.36 12,726.30 275.53 4,140.03 18,018.44 14,645.37 2,475.58 (1,549.51) 73,364.10 73,709.50 (345.40)	20,593.70 10,778.79 30.89 3,795.09 17,295.90 11,903.73 2,306.01 (970.83) 65,733.28
Partic Segn - - - - - - - Tota Ente Less	culars ment revenue (net of excise duty) Copper Aluminium Iron Ore Power Zinc, Lead and Silver Oil and Gas Others Eliminations al Segment Revenue erprise revenue enue from operations (net)	22,632.36 12,726.30 275.53 4,140.03 18,018.44 14,645.37 2,475.58 (1,549.51) 73,364.10	20,593.70 10,778.79 30.89 3,795.09 17,295.90 11,903.73 2,306.01 (970.83) 65,733.28



VEDANTA LIMITED RR Donnelley ProFile HKR aquim0ma 24-Jun-2015 09:10 EST 942837 EX99 1 249 FORM 6-K SNG

HTM ESS

Page 1 of 1

Company Management Statutory Financial Overview Review We are Vedanta Reports Statements Consolidated

forming part of the consolidated financial statements as at and for the year ended March 31, 2015

Related party disclosures

List of related parties and relationships

Entities controlling the Company (Holding Companies)

> Volcan Investments Limited (Ultimate Holding Company)

Intermediate Holding Companies

Vedanta Resources Plc

Vedanta Resources Holdings Limited

Vedanta Resources Finance Limited

Vedanta Resources Cyprus Limited

Richter Holdings Limited

Twin Star Holdings Limited

Finsider International Company Limited

Westglobe Limited

Welter Trading Limited

Chairman Emeritus

Mr. Anil Agarwal

Fellow Subsidiaries (with whom transactions have B) taken place)

Konkola Copper Mines Plc

Vedanta Resources Jersey II Limited

Vedanta Jersey Investments Limited

Sterlite Technologies Limited

Sterlite Grid Limited

Sterlite Iron and Steel Company Limited

The Madras Aluminium Company Limited* Sesa Sterlite Mauritius Holdings Limited

C) Associates

RoshSkor Township (Proprietary) Limited Gaurav Overseas Private Limited Raykal Aluminium Company Private Limited

D) Key Management Personnel

Mr. Navin Agarwal

Mr. Tarun Jain

Mr. Thomas Albanese (w.e.f. April 1, 2014)

Mr. D.D. Jalan (w.e.f. April 1, 2014)

Mr. M.S. Mehta (upto March 31, 2014)

Mr. P.K. Mukheriee (upto March 31, 2014)

Mr. Amit Pradhan (resigned w.e.f. August 18, 2013)

E) Relatives of Key Management Personnel/Chairman Emeritus

> Mr. Dwarka Prasad Agarwal (Father of Mr. Navin Agarwal)

Mr. Naivadya Agarwal (Son of Mr. Navin

Agarwal)

Mr. Agnivesh Agarwal (Son of Mr. Anil Agarwal)

Ms. Priya Agarwal (Daughter of Mr. Anil

Agarwal)

F) Others

Public and Political Awareness Trust

Vedanta Foundation

Vedanta Medical Research Foundation

Sesa Community Development Foundation

Anil Agarwal Foundation Trust

Goa Maritime Private Limited (Jointly controlled

Rampia Coal Mines & Energy Private Limited

(Jointly controlled entity)

Madanpur South Coal Company Limited (Jointly

controlled entity)

^{*} Ceases to be related party for the Group pursuant to Scheme of Amlagamation with the Company from appointed date August 17, 2013.



Gm@apycKLb\$n6E 942837 EX99_1 250 VEDANTA LIMITED FORM 6-K 24-Jun-2015 04:02 EST RR Donnelley ProFile hkrdoc1 11.6.19 HKR cotem0ma SNG

<u>G</u>

Transactions / Balances with related parties

Annual Report 2014-15

(₹ In Crore)

		(IX												(viii)	(111)	VII)	<u>v</u> .(₹)										(iv)	(III)				(III)	Ξ			
b) Long-term borrowings		a) Loans and advances	J) Guarantees taken	i) Guarantees taken		h) Non-current investments	_	f) Other current assets	e) Other current liabilities		c) Long-term borrowings		a) Trade receivables	Balances as at year end	assets	Purchase / (Sales) of fixed	Dividend paid	22	g) Other expenses	commission		outer expense	d) (Recovery of) / Reimbursement to / for	 c) Management Consultancy Services including representative office fees 		b) Remuneration / Sitting	a) Long-term Incentive Plan expenses	a) Purchase of goods Expenditure	Purchases		 b) Outsourcing service fees 	commission	a) Interest and guarantee	Revenue from operations			
	1.87		10,337.47	18 530 70	115 00		513.54	12.42	190.83	1.21	1	9.23	0.27		l		639.51	I	l	I	I	(2.50)	0 58)	30.61	I		157.09	I		1	2.35	31.18		I	Year	Current	Holding Companies
	7.36		40,400.07	78 785 87	115 00	1	321.74	5.37	236.58	0.19	<u>;</u>	7.36	I		l		484.39	l		4.48	1	1.50	1 50	30.47	Ι		165.64	I		1	2.08	42.48		1	Year	Previous	ling anies
	(14.78)		ı		6	6.35	l	1	101.73	I	16,209.99	20.53	22.41		I		l	I	0.05	1,384.18	I	(0.50)	(3 93)	I	I		I	1,187.81		0.14	I	4.15		781.75	Year	Current	Fellow Subsidiaries
	(4.66)		1			6 35		1	2,433.20	17.66	23,401.61	35.31	30.59		(0.28)		14.37	0.06	1	1,108.46	I	(3.71)	(5 71)	l	I			2,207.36		0.14	1	8.10		650.67	Year	Previous	ow liaries
	(2.09)		ı			207.05	1	1	I	I	I	8.51	ı		I			l	l	I	I	1.22	1 33	I	I		l	I		1	ı	I		I		Current	Associates
	10.60		ı			202 24			l	1	I	10.60	ı					l			I			1	Ι			I		I	1	1		1			ates
	l		ı			l		1	I	I	I	I	ı		l			I		I	I	ı		l	40.67		l	I		I	I	I		I	Year		Key Management Personnel
	l		ı					1	1	I	I	I	ı		l		;	0.04			I				43.44			I		I	1			1	Year	Previous	y ement nnel
	9.11*		ı		l		1		l	I	I	9.11*	ı		l			l		1	1	ı		l	6.46			I		I	I	I		I	Year	Current	Relatives of Key Management Personnel / Chairman Emeritus
			ı						1	I	I	I	ı		1			I	1		I				2.47			1		I	1	1		1	Year	Previous	s of Key ement nnel / man ritus
	0.84		ı	22.17	22 17	l			I	I	I	0.84	ı		l			I	l	I	7.79	10.01	3 85 85	l	I		l	I		I	ı	0.01		I	Year	Current	Others
	(0.27)		ı	22.17	22 17				l	I	I	0.00	ı					l	1		14.94				Ι			I		I	1			1	Year	Previous	ers
	(5.05)		10,007.47	19 530 70	137 17	213.40	513.54	12.42	292.56	1.21	16,209.99	48.22	22.68		I		639.51	I	0.05	1,384.18	7.79	(T-T)	(1 47)	30.61	47.13		157.09	1,187.81		0.14	2.35	35.34		781.75	Year	Current	Total
	13.03		10,200,01	28 285 87	137 17	208 59	321.74	5.37	2,669.78	17.85	23,401.61	53.27	30.59		(0.28)		498.76	0.10		1,112.94	14.94	(1.2.1)	(4.21)	30.47	45.91		165.64	2,207.36		0.14	2.08	50.58		650.67	Year	Previous	<u>a</u>



VEDANTA LIMITEDRR Donnelley ProFilehkrdoc1 111.6.19HKR cotem0ma24-Jun-2015 04:02 EST942837 EX99_1 2506FORM 6-KSNGrupee8HTM ESS0

942837 EX99_1 250 6*

B HTM ESS OC
Page 2 of 2

* Short-term interest bearing salary advance.

- 544.80 - 115.00 **10,700.74** 28,333.43

7,973.31

I I I

111

111

111

111

111

1 1 1

111

22.17

7,973.31 544.80 — 137.17 **10,700.74** 28,333.43

248



VEDANTA LIMITEDRR Donnelley ProFilehkrdoc1 11.6.19HKR aquim0ma24-Jun-2015 09:10 EST942837 EX99_1 25116*FORM 6-KSNGrupee8HTM ESSOC

Page 1 of 1

We are VedantaCompany OverviewManagement OverviewStatutory ReviewFinancial Statements OverviewConsolidated

Notes

		C 437	(₹ In Crore
	n respect of transactions/ balances with related parties	Current Year	Previous Yea
(i)	Revenue from operations	701 75	(50.6)
	Sterlite Technologies Limited	781.75	650.6
		781.75	650.6
(ii)	Other income		
	a) Interest and guarantee commission		
	Richter Holding Limited	_	8.0
	Welter Trading Limited	_	15.2
	Vedanta Resources Plc	31.18	12.4
	Vedanta Jersey Investment Limited	_	4.4
	Vedanta Resources Holdings Limited		2.0
	Twin Star Holdings Limited	_	4.6
	Sterlite Iron and Steel Company Limited	0.74	2.4
	Sterlite Technologies Limited	3.41	1.1
	Goa Maritime Private Limited	0.01	
		35.34	50.5
	b) Outsourcing service fees		
	Vedanta Resources Plc	2.35	2.0
	v cdanta resources i ie	2.35	2.0
) D: :1 1:	2.33	
	c) Dividend income	0.14	0.1
	Sterlite Technologies Limited	0.14	0.1
		0.14	0.1
(iii)	Purchases		
	a) Purchase of goods		
	Konkola Copper Mines Plc	1,180.91	2,206.1
	Sterlite Technologies Limited	6.90	1.2
		1,187.81	2,207.3
(iv)	Expenditure		
,	a) Long Term Incentive Plan expenses		
	Vedanta Resources Plc	157.09	165.6
		157.09	165.0
	b) Remuneration/Sitting Fees	107105	100.0
	Mr. Navin Agarwal	17.65	17.3
	Mr. P. K. Mukherjee	17.03	4.5
	Mr. M. S. Mehta	_	5.9
	Mr. Thomas Albanese	6.41	5.5
	Mr. Amit Pradhan	0.41	1.0
	Mr. D. D. Jalan	5.20	4.5
	Mr. Tarun Jain	11.41	10.1
		6.37	2.4
	Mr. Agnivesh Agarwal		0.0
	Mr. Naivadya Agarwal	0.07	
	Ms. Priya Agarwal	0.02	0.0
		47.13	45.9
	c) Management consultancy services including		
	representative office fees:		
	Vedanta Resources Plc	30.61	30.4
		30.61	30.4
	d) (Recovery of)/Reimbursement to / for other expenses		
	Vedanta Resources Plc	(2.58)	1.5



VEDANTA LIMITEDRR Donnelley ProFilehkrdoc1 11.6.19HKR cotem0ma24-Jun-2015 03:32 EST942837 EX99_1 2527*FORM 6-KSNGrupee10 rupee80 rupee80 HTM ESS0.00

Page 1 of 1

Vedanta Limited (formerly known as Sesa Sterlite Ltd. / Sesa Goa Ltd.)

Annual Report 2014-15

Notes

	,	<i>'</i>	
		C 177	(₹ In Crore
osure in re	espect of transactions/ balances with related parties	Current Year	Previous Yea
	RoshSkor Township (Proprietary) Limited	1.22	(5.1
	Konkola Copper Mines Plc	(3.69)	(5.1
	Sesa Sterlite Mauritius Holdings Limited	(0.05)	_
	Sterlite Technologies Limited	_	(0.20
	Sterlite Iron & Steel Company Limited	-	(0.0)
	Sterlite Grid Limited	(0.19)	(0.3)
	Goa Maritime Private Limited	3.82	
		(1.47)	(4.2
e)) Donation		
	Vedanta Foundation	4.08	4.5
	Vedanta Medical Research Foundation	4.19	5.6
	Sesa Community Development Foundation	2.22	4.7
		7.79	14.9
f)	Interest and guarantee commission		
1)	Vedanta Resources Jersey II Limited	1,384.18	1,108.4
	Vedanta Resources Holdings Limited Vedanta Resources Holdings Limited	1,504.10	4.4
	vedanta Resources Holdings Limited	1 204 10	
		1,384.18	1,112.9
g)			
	Sterlite Technologies Limited	0.05	
		0.05	
(v) T	ransfer of Assets		
S	terlite Technologies Limited	_	0.0
	Ir. P.K. Mukherjee	_	0.0
	, , , , , , , , , , , , , , , , , , ,		0.1
(vi) D	vividend Paid		
	win Star Holdings Limited	470.09	407.3
	the Madras Aluminium Company Limited	4/0.03	14.3
		140.52	
	insider International Company Limited		64.2
	Vestglobe Limited	15.52	7.0
W	Velter Trading Limited	13.38	5.7
		639.51	498.7
	urchase/ (Sales) of Fixed Assets		
S^{1}	terlite Technologies Limited		(0.2
		_	(0.2
(viii) B	alances as at year end		
a)			
	Sterlite Technologies Limited	21.91	30.5
	Konkola Copper Mines Plc	0.50	0.0
	Vedanta Resources Plc	0.27	
	V duitu 100001005 1 10	22.68	20.5
1 '	\ T	22.00	30.5
b)		c = 1	
	Vedanta Resources Plc	6.54	6.2
	RoshSkor Township (Proprietary) Limited	8.51	10.6
	Konkola Copper Mines Plc	1.87	14.9
	Volcan Investments Limited	2.69	1.0
	Sterlite Iron and Steel Company Limited	18.22	18.5
	Vedanta Foundation (₹ 8,000) (Previous year: ₹ 8,000)	0.00	0.0



VEDANTA LIMITEDRR Donnelley ProFilehkrdoc1 11.6.19HKR aquim0ma24-Jun-2015 09:10 EST942837 EX99_1 2539*FORM 6-KSNGrupee10 rupee10 rupee80HTM ESSOC

Page 1 of 1

We are VedantaCompany OverviewManagement OverviewStatutory ReviewFinancial Statements OverviewConsolidated

Notes

				(₹ In Crore
sclosure i	n res	pect of transactions/ balances with related parties	Current Year	Previous Yea
		Sterlite Grid Limited	0.18	0.0
		Sterlite Technologies Limited	0.26	1.7
		Goa Maritime Private Limited	0.84	_
		Mr. Agnivesh Agarwal	9.11*	
			48.22	53.2
Short-te	rm i	nterest bearing salary advance		
	c)	Long-term borrowings		
		Vedanta Resources Jersey II Limited	16,209.99	23,401.6
			16,209.99	23,401.6
	d)	Trade payables		
	u)	Vedanta Resources Plc	1.21	0.1
		Konkola Copper Mines Plc	1.41	17.6
		Konkola Copper Willes I IC	1.21	
			1.21	17.8
	e)	Other current liabilities		
		Vedanta Resources Jersey II Limited	100.40	2,432.8
		Vedanta Resources Plc	190.83	236.5
		Sterlite Technologies Limited	1.33	0.3
			292.56	2,669.7
	f)	Other current assets		
	-)	Vedanta Resources Plc	12.42	5.3
		, value 11000 0100 0 110	12.42	5.3
		C	12,72	3.3
	g)	Current investments- Investment in bonds*	512.54	221.5
		Vedanta Resources Plc	513.54	321.7
			513.54	321.7
		ue of bonds is after adjusting marked to market losses of ₹ (Previous year - ₹ Nil)		
	h)	Non-current investments		
		Raykal Aluminium Company Private Limited	200.94	200.9
		Sterlite Technologies Limited (Net of Provision for		
		diminution in value of investments of ₹ 4.50 Crore)	6.35	6.3
		Roshkar Township (Proprietary) Limited	6.00	1.2
		Gauray Overseas Private Limited	0.11	0.0
			213.40	208.5
	i)	Guaranteas givan	210.10	20010
	1)	Guarantees given	115.00	115.0
		Volcan Investments Limited		115.0
		Rampia Coal Mines & Energy Private Limited	22.17	22.1
			137.17	137.1
	<u>j</u>)	Guarantees taken		
		Vedanta Resources Plc	18,539.29	28,285.8
			18,539.29	28,285.8
(ix)		nsactions during the year		
	a)	Loans and advances given / (received) during the year	0.00	
		Vedanta Resources Plc	0.26	6.2
		RoshSkor Township (Proprietary) Limited	(2.09)	10.6
		Konkola Copper Mines Plc	(13.08)	14.9
		Volcan Investments Limited	1.61	1.0



VEDANTA LIMITEDRR Donnelley ProFilehkrdoc1
11.6.19HKR valdj0ma24-Jun-2015 03:33 EST942837 EX99_1 2549FORM 6-KSNGrupee10
rupee8HTM ESS0

Page 1 of 1

Vedanta Limited (formerly known as Sesa Sterlite Ltd. / Sesa Goa Ltd.)

Annual Report 2014-15

Notes

forming part of the consolidated financial statements as at and for the year ended March 31, 2015

		(₹ In Crore)
Disclosure in respect of transactions/ balances with related parties	Current Year	Previous Year
Sterlite Iron and Steel Company Limited	(0.30)	(21.45)
Vedanta Foundation [Current year ₹ 8000 (Previous		
year ₹ 8,000)]	0.00	0.00
Sterlite Grid Limited	0.10	0.08
Sterlite Technologies Limited	(1.50)	1.76
Goa Maritime Private Limited	0.84	(0.27)
Mr. Agnivesh Agarwal	9.11*	
	(5.05)	13.03
* Short-term interest bearing salary advance		
b) Long-term borrowings (taken)/ repaid during the year		
Vedanta Resources Holding Limited	_	544.80
Vedanta Resources Jersey II Limited	7,973.31	
	7,973.31	544.80
c) Guarantees given		
Volcan Investments Limited	_	115.00
Rampia Coal Mines & Energy Private Limited		22.17
	_	137.17
d) Guarantees taken		
Vedanta Resources Plc	10,700.74	28,333.43
	10,700.74	28,333.43

45 Operating Lease: As Lessee

Operating leases are in relation to the office premises, office equipment and other assets, some of which are cancellable and some are non-cancellable. There is an escalation clause in the lease agreements during the primary lease period. There are no restrictions imposed by lease arrangements and there are no sub-leases. There are no contingent rents. The information with respect to non cancellable leases are as under:

		(₹ In Crore)
	As at	As at
<u>Particulars</u>	March 31, 2015	March 31, 2014
Within one year of the Balance Sheet date	30.85	30.56
Due in a period between one year and five years	35.19	101.28

Lease payments during the period (on non-cancellable leases as defined under AS 19) is ₹24.34 Crore (Previous year ₹3.91 Crore)

46 Derivative instruments and unhedged foreign currency exposure

Derivative contracts outstanding as at the reporting date

(a) To hedge currency risks and interest related risks, the Group enters into various derivatives contracts. The category wise break up of amount outstanding as on Balance Sheet date are given below:

		(₹ In Crore)
	As at	As at
<u>Particulars</u>	March 31, 2015	March 31, 2014
Forex forward cover (buy)	13,846.39	18,136.39
Forex forward cover (sell)	3,522.27	3,403.06
Interest rate swap	180.74	703.88



VEDANTA LIMITEDRR Donnelley ProFilehkrdoc1 11.6.19HKR aquim0ma24-Jun-2015 09:10 EST942837 EX99_1 2558FORM 6-KSNGrupee8HTM ESS0

Page 1 of 1

	Company	Management	Statutory	Financial
We are Vedanta	Overview	Review	Reports	Statements
				Consolidated

Notes

forming part of the consolidated financial statements as at and for the year ended March 31, 2015

(b) For hedging commodity related risks:- Category wise break up is given below.

Particulars	As at March 31, 2015 Purchases	Sales	As at March 31, 2014 Purchases	Sales
Forwards / Futures				
Copper (MT)	66,675	52,775	90,725	90,425
Gold (Oz)	11,722	58,004	62,478	143,779
Silver (Oz)	23,290	1,173,269	603,152	2,295,815
Zinc (MT)	-	3,000	_	1,400
Lead (MT)	_	1,500		3,525
Aluminium (MT)	75	49,450	_	34,700

- (c) All derivative and financial instruments are entered for hedging purposes only.
- (d) Unhedged foreign currency exposure is as under:

		(₹ In Crore)
	As at	As at
	March 31, 2015	March 31, 2014
Trade payables and other current liabilities	5,587.86	7,501.39
Foreign currency Convertible bonds/notes and interest		
thereon	_	2,068.40
Foreign currency loan and interest thereon	3,530.89	5,029.55
Trade receivable and other assets	9,661.08	3,775.05
Investments	2,930.48	2,827.67
Bank balances	1,884.69	6,508.21

47 Oil & Gas reserves and resources

Cairn's gross reserve estimates are updated atleast annually based on the forecast of production profiles, determined on an asset-by-asset basis, using appropriate petroleum engineering techniques. The estimates of reserves and resources have been derived in accordance with the Society for Petroleum Engineers "Petroleum Resources Management System (2007)". The changes to the reserves are generally on account of future development projects, application of technologies such as enhanced oil recovery techniques and true up of the estimates. The management's internal estimates of hydrocarbon reserves and resources at the period end, based on the current terms of the PSCs, are as follows:

	Gross pr probable hy initially (mm	drocarbons	Gross pro probable re resou (mm	eserves and arces	Net working interest proved and probable reserves and resources (mmboe)		
Particulars	March 31, 2015	March 31, 2014	March 31, 2015	March 31, 2014	March 31, 2015	March 31, 2014	
Rajasthan MBA Fields	2,208	2,208	545	594	382	416	
Rajasthan MBA EOR	,	<u> </u>	226	271	158	190	
Rajasthan Block Other Fields	3,833	2,412	505	345	353	241	
Ravva Fields	684	667	47	49	11	11	
CBOS/2 Fields	220	217	24	22	9	9	
Other fields	481	551	74	127	36	89	
Total	7,426	6,055	1,421	1,408	949	956	



VEDANTA LIMITEDRR Donnelley ProFilehkrdoc1 11.6.19HKR cotem0ma24-Jun-2015 03:32 EST942837 EX99_1 2565FORM 6-KSNGHTM ESS0

Page 1 of 1

Vedanta Limited (formerly known as Sesa Sterlite Ltd. / Sesa Goa Ltd.)

Annual Report 2014-15

Notes

forming part of the consolidated financial statements as at and for the year ended March 31, 2015

Cairn India Group's net working interest proved and probable reserves is as follows:

		Proved and probable reserves		probable eveloped)
Particulars	Oil (mmstb)	Gas (bscf)	Oil (mmstb)	Gas (bscf)
Reserves as of March 31, 2013*	279.57	18.58	182.38	17.17
Additions / revision during the period	31.41	59.53	34.84	7.95
Production during the period	49.00	6.85	49.00	6.85
Reserves as of March 31, 2014**	261.98	71.26	168.22	18.27
Additions / revision during the period	5.63	20.79	25.66	11.38
Production during the period	47.67	5.72	47.67	5.72
Reserves as of March 31, 2015***	219.94	86.33	146.21	23.93

^{*} Includes probable oil reserves of 74.07 mmstb (of which 35.76 mmstb is developed) and probable gas reserves of 11.06 bscf (of which 9.70 bscf is developed)

mmboe = million barrels of oil equivalent

mmstb = million stock tank barrels

bscf = billion standard cubic feet

1 million metric tonnes = 7.4 mmstb

1 standard cubic meter = 35.315 standard cubic feet

MBA = Mangala, Bhagyam & Aishwarya

EOR = Enhanced Oil Recovery

48 Employee Stock Option Plans of Cairn India Limited, subsidiary of the Company:

Cairn has provided various share based payment schemes to its employees. During the year ended March 31, 2015, the following schemes were in operation:

			CIESOP
CIPOP	CIESOP	CIPOP Phantom	Phantom
17-Nov-06	17-Nov-06	Not applicable	Not applicable
17-Nov-06	17-Nov-06	Not applicable	Not applicable
16,167,131	30,112,439	4,831,955	758,370
Equity	Equity	Cash	Cash
3 years from	3 years from	3 years from	3 years from
grant date	grant date	grant date	grant date
3 months from	7 years from	Immediately	Immediately
vesting date	vesting date	upon vesting	upon vesting
	17-Nov-06 17-Nov-06 16,167,131 Equity 3 years from grant date 3 months from	17-Nov-06 17-Nov-06 17-Nov-06 17-Nov-06 16,167,131 30,112,439 Equity Equity 3 years from grant date 3 years from grant date 3 months from 7 years from	17-Nov-0617-Nov-06Not applicable17-Nov-0617-Nov-06Not applicable16,167,13130,112,4394,831,955EquityEquityCash3 years from grant date3 years from grant date3 years from grant date3 months from7 years fromImmediately

Number of options granted till March 31, 2015

^{**} Includes probable oil reserves of 84.23 mmstb (of which 32.08 mmstb is developed) and probable gas reserves of 51.70 bscf (of which 9.15 bscf is developed)

^{***} Includes probable oil reserves of 67.81 mmstb (of which 23.43 mmstb is developed) and probable gas reserves of 62.71 bscf (of which 7.03 bscf is developed)



VEDANTA LIMITEDRR Donnelley ProFilehkrdoc1 11.6.19HKR aquim0ma24-Jun-2015 09:10 EST942837 EX99_1 2577FORM 6-KSNGrupee10 rupee8HTM ESS0

Page 1 of 1

We are VedantaCompany OverviewManagement ReviewStatutory ReportsFinancial StatementsConsolidated

Notes

forming part of the consolidated financial statements as at and for the year ended March 31, 2015

Particulars	CIPOP	CIESOP	CIPOP Phantom	CIESOP Phantom
Date of Grant				
24-Nov-06			_	
1-Jan-07	1,708,195	3,467,702	_	_
20-Sep-07	3,235,194	5,515,053		_
29-Jul-08	789,567	3,773,856	822,867	324,548
10-Dec-08		36,040		38,008
22-Jun-09	_		69,750	_
29-Jul-09	994,768	5,405,144	1,230,416*	211,362
27-Jul-10	584,144	3,027,463	614,999*	93,572
23-Dec-10			23,645	_
26-Jul-11	1,006,415	4,733,714	390,654	66,385
23-Jul-12	890,501	4,153,467	441,624	24,495
23-Jul-13	3,290,997	· · · · · · · · · · · · · · · · · · ·	432,259	<u> </u>
22-Jul-14	3,667,350		744,272	_
17-Nov-14			61,469	
Total	16,167,131	30,112,439	4,831,955	758,370

^{*} includes 169,944 & 260,288 options converted from CIPOP to CIPOP Phantom in 29-Jul-09 & 27-Jul-10 grants respectively during the financial year 2011-12.

The vesting conditions of the above plans are as under:

CIPOP Plan (including Phantom Options)

Options will vest (i.e., become exercisable) at the end of a "performance period" which has been set by the remuneration committee at the time of grant (although such period will not be less than three years). However, the percentage of an option which vests on this date will be determined by the extent to which pre-determined performance conditions have been satisfied. Phantom options are exercisable proportionate to the period of service rendered by the employee subject to completion of one year.

CIESOP Plan (including Phantom Options)

There are no specific vesting conditions under CIESOP plan other than completion of the minimum service period. Phantom options are exercisable proportionate to the period of service rendered by the employee subject to completion of one year.

Details of activities under employees stock option plans

	March 31, 2015 Weighted		Marc	h 31, 2014 Weighted
CIPOP Plan	Number of options	average exerciseprice in \(\bar{\chi}\)	Number of options	average exerciseprice in \bracetage
Outstanding at the beginning of the year	4,439,313	10.00	1,505,363	10.00
Granted during the year	3,667,350	10.00	3,290,997	10.00
Expired during the year	Nil	NA	Nil	NA
Exercised during the year	11,270	10.00	Nil	NA
Forfeited / cancelled during the year	1,895,753	10.00	357,047	10.00
Outstanding at the end of the year	6,199,640	10.00	4,439,313	10.00
Exercisable at the end of the year	Nil	NA	Nil	NA

Weighted average fair value of options granted on the date of grant is ₹300.67 (March 31, 2014: ₹265.08)

Weighted average share price at the date of exercise of stock options is ₹297.18 (March 31, 2014: NA)



VEDANTA LIMITEDRR Donnelley ProFilehkrdoc1
11.6.19HKR cotem0ma24-Jun-2015 04:28 EST942837 EX99_1 2585FORM 6-KSNGrupee10
rupee8HTM ESS00

Page 1 of 1

Vedanta Limited (formerly known as Sesa Sterlite Ltd. / Sesa Goa Ltd.)

Annual Report 2014-15

Notes

forming part of the consolidated financial statements as at and for the year ended March 31, 2015

	March 31, 2015		March 31, 2014	
	Number of	Weighted average exercise	Number of	Weighted average exercise
CIESOP Plan	options	price in ₹	options	price in ₹
Outstanding at the beginning of the year	12,523,078	300.76	13,971,816	298.51
Granted during the year	Nil	NA	Nil	NA
Expired during the year	Nil	NA	Nil	NA
Exercised during the year	644,901	227.68	662,266	223.66
Forfeited / cancelled during the year	1,489,747	313.80	786,472	325.70
Outstanding at the end of the year	10,388,430	303.43	12,523,078	300.76
Exercisable at the end of the year	7,425,117	294.08	5,499,118	266.86

Weighted average fair value of options granted on the date of grant is NA (March 31, 2014: NA)

Weighted average share price at the date of exercise of stock options is ₹320.24 (March 31, 2014: ₹314.11)

	March 31, 2015		Marc	ch 31, 2014
CIPOP Plan - Phantom Options	Number of options	Weighted average exercise price in ₹	Number of options	Weighted average exercise price in ₹
Outstanding at the beginning of the year	598,774	10.00	873,689	10.00
Granted during the year	805,741	10.00	432,259	10.00
Expired during the year	Nil	NA	Nil	NA
Exercised during the year	Nil	NA	236,392	10.00
Forfeited / cancelled during the year	358,014	10.00	470,782	10.00
Outstanding at the end of the year	1,046,501	10.00	598,774	10.00
Exercisable at the end of the year	Nil	NA	Nil	NA

Weighted average fair value of options granted on the date of grant is ₹ 180.27 (March 31, 2014: ₹ 280.30)

Weighted average share price at the date of exercise of stock options is ₹ NA (March 31, 2014: ₹ 303.45)

	March 31, 2015		Marc	ch 31, 2014
CIESOP Plan - Phantom Options	Number of options	Weighted average exercise price in ₹	Number of options	Weighted average exercise price in ₹
Outstanding at the beginning of the year	34,316	327.11	41,975	327.86
Granted during the year	Nil	NA	Nil	NA
Expired during the year	Nil	NA	Nil	NA
Exercised during the year	Nil	NA	Nil	NA
Forfeited / cancelled during the year	20,142	327.29	7,659	331.25
Outstanding at the end of the year	14,174	326.85	34,316	327.11
Exercisable at the end of the year	Nil	NA	Nil	NA



VEDANTA LIMITEDRR Donnelley ProFilehkrdoc1 11.6.19HKR aquim0ma24-Jun-2015 09:41 EST942837 EX99_1 2598*FORM 6-KSNGrupee10 rupee10 rupee80HTM ESSOC

Page 1 of 2

We are VedantaCompany OverviewManagement OverviewStatutory ReportsFinancial StatementsConsolidated

Notes

forming part of the consolidated financial statements as at and for the year ended March 31, 2015

The details of exercise price for stock options outstanding as at March 31, 2015 are:

Scheme	Range of exercise price in ▼	No. of options outstanding	Weighted average remaining contractual life of options (in years)	Weighted average exercise price in ₹
CIPOP Plan	10.00	6,199,640	2.58	10.00
CIESOP Plan	160-331.25	10,388,430	0.31	303.43
CIPOP Plan - Phantom options	10.00	1,046,501	1.91	10.00
CIESOP Plan - Phantom options	326.85	14,174	0.31	326.85
The details of exercise price for stock optionare:	ons outstanding as at N	March 31, 2014		
CIPOP Plan	10	4,439,313	1.89	10.00
CIESOP Plan	160-331.25	12,523,078	0.46	300.76
CIPOP Plan - Phantom options	10	598,774	1.78	10.00
CIESOP Plan - Phantom options	326.85-327.75	34,316	1.03	327.11

Effect of Employees Stock Option Plans on Financial Position

Effect of the employee share-based payment plans on the statement of profit and loss and on its financial position of Cairn is as below:

		(₹ In Crore)
Particulars	March 31, 2015	March 31, 2014
Total Employee Compensation Cost pertaining to share-		
based payment plans	28.86	201.10
Compensation Cost pertaining to equity-settled employee		
share-based payment plan included above	29.27	198.68
Compensation Cost pertaining to cash-settled employee		
share-based payment plan included above	(0.41)	2.42
Equity settled employee stock options outstanding as at		
year end	229.13	208.04
Liability for cash settled employee stock options		
outstanding as at year end	7.17	7.78

Inputsfor Fair valuation of Employees Stock Option Plans

The Share Options have been fair valued using an Option Pricing Model (Black Scholes Model). The main inputs to the model and the Fair Value of the options granted during the current year and previous year, based on an independent valuation, are as under:

Variables - CIPOP	X 1 22 2014	X 1 22 2012
Grant date Stock Price/feir volve of the equity shares on the date of	July 22, 2014	July 23, 2013
Stock Price/fair value of the equity shares on the date of grant (₹)	345.35	306.70
Vesting date	July 22, 2017	July 23, 2016
Vesting %	Refer vesting	Refer vesting
	conditions	conditions
Volatility	27.95%	28.30%
Risk free rate	8.36%	8.47%
Time to maturity (years)	3.13	3.13
Exercise price (₹)	10.00	10.00
Fair Value of the options (?)	300.67	265.08

Variables - CIPOP Phantom

Grant date Nov 17, 2014 July 22, 2014 July 23, 2013

Stock Price/Fair value of the equity shares on the



VEDANTA LIMITEDRR Donnelley ProFilehkrdoc1 11.6.19HKR aquim0ma24-Jun-2015 09:41 EST942837 EX99_1 2598*FORM 6-KSNGrupee10 rupee8HTM ESS0CPage 2 of 2

reporting date (₹)	213.85	213.85	213.85
Vesting date	Nov 17, 2017	July 22, 2017	July 23, 2016
Vesting %	Refer vesting	Refer vesting	Refer vesting
	conditions	conditions	conditions
Volatility	26.36%	27.07%	28.23%
Risk free rate	7.83%	7.83%	7.86%
Time to maturity (years)	2.64	2.31	1.32
Exercise price (7)	10.00	10.00	10.00
Fair Value of the options (₹)	177.46	180.50	190.23

Volatility is the measure of the amount by which the price has fluctuated or is expected to fluctuate during the period. The measure of volatility used in Black-Scholes option-pricing model is the annualized standard deviation of the continuously compounded rates of return on the stock over a period of time. Time to maturity /expected life of options is the period for which the Cairn expects the options to be live. Time to maturity has been calculated as an average of the minimum and maximum life of the options.



 VEDANTA LIMITED
 RR Donnelley ProFile
 hkrdoc1 11.6.19
 HKR racot0ma
 23-Jun-2015 23:39 EST
 942837 EX99_1 260
 6

 FORM 6-K
 SNG
 rupee8
 HTM ESS
 0

Page 1 of 2

Vedanta Limited (formerly known as Sesa Sterlite Ltd. / Sesa Goa Ltd.)

Annual Report 2014-15

Notes

forming part of the consolidated financial statements as at and for the year ended March 31, 2015

49 Financial information pursuant to Schedule III of Companies Act, 2013

	Net Assets (Total assets les March 31, 20		Share in profit or March 31, 201	
S.	As % of consolidated net		As % of consolidated profit/	-
No Name of the entity	assets/(liabilities)	Amount (₹ Crore)	(loss)	Amount (₹ Crore
Parent				
Vedanta Limited	63.22%	34,057.87	12.32%	1,927.2
Indian Subsidiaries				
Hindustan Zinc Limited	80.47%	43,353.07	52.27%	8,178.0
Bharat Aluminium Company Limited	8.11%	4,370.37	0.04%	6.0
MALCO Energy Limited (Earlier				
Vedanta Aluminium Limited)	0.37%	199.88	(0.28%)	(44.5
Sterlite Infra Limited (SIL) ^b	_	_	_	-
Talwandi Sabo Power Limited	5.72%	3,081.47	(0.25%)	(38.6
Sesa Resources Limited	3.05%	1,643.71	(0.11%)	(17.4
Sesa Mining Corporation Limited	0.03%	16.78	(0.39%)	(61.1
Goa Energy Limited ^b	_	_	· · · · · · · · · · · · · · · · · · ·	_
Sterlite Ports Limited	(0.01%)	(2.93)	(0.00%)	(0.2
0 Vizag General Cargo Berth Private	· · · · · ·	Ì	· · · · ·	Ì
Limited	(0.04%)	(20.23)	(0.01%)	(0.8
1 Paradip Multi Cargo Berth Private	,	,	· /	•
Limited	(0.00%)	(0.93)	(0.00%)	(0.0)
2 Maritime Ventures Private Limited	0.00%	2.17	0.03%	4.3
3 Sterlite Infraventures Limited	(0.00%)	(2.19)	(0.01%)	(1.9
4 Cairn India Limited	68.77%	37,051.10	8.44%	1,320.0
Foreign Subsidiaries		-)		,
Copper Mines of Tasmania Pty				
Limited	0.02%	8.22	(1.99%)	(311.1
2 Thalanga copper mines Pty Limited	(0.00%)	(0.89)	(0.01%)	(1.6
Monte Cello B.V. (MOBV)	3.74%	2,016.34	0.16%	25.0
Bloom Fountain Limited	2.59%	1,394.67	(0.00%)	(0.0
Twin Star Energy Holdings Limited	0.00%	(0.48)	(0.23%)	(36.7
Twin Star Mauritius Holdings Limited		(13,610.29)	(57.51%)	
Western Clusters Limited	(0.01%)	(5.38)	(0.03%)	(5.2
S Sterlite (USA) Inc.	0.00%	0.00	(0.03 /0)	(3.2
Fujairah Gold FZC	0.20%	107.42	(0.11%)	(17.5
0 THL Zinc Ventures Ltd	0.11%	58.78	(0.1170) $(0.00%)$	(0.0
1 THL Zinc Ltd	1.06%	570.38	2.17%	340.1
2 THL Zinc Holding B.V.	7.40%	3,987.63	1.78%	277.7
3 THL Zinc Namibia Holdings	7.40 /0	3,767.03	1.7870	211.1
	1.20%	644.96	2.17%	340.2
(Proprietary) Limited	0.01%		2.18%	
4 Skorpion Zinc (Proprietary) Limited	0.0176	2.78	2.18%	340.7
5 Skorpion Mining Company	(0.999/)	(472.70)	(1.540/)	(241.1
(Proprietary) Limited	(0.88%)	(473.79)	(1.54%)	(241.1
6 Namzinc (Proprietary) Limited	0.31%	166.35	0.28%	43.8
7 Amica Guesthouse (Proprietary)	(0.000/)	(0.00)	0.000/	0.2
Limited	(0.00%)	(0.00)	0.00%	0.3
8 Rosh Pinah Health Care (Proprietary)	0.040/	• • •	0.010/	0.0
Limited	0.01%	2.92	0.01%	0.9
9 Black Mountain Mining (Proprietary)			0 = 404	
Limited	1.33%	716.31	0.51%	79. 4
20 Vedanta Lisheen Holdings Limited				
(earlier Vedanta Lisheen Finance				
Limited)	0.01%	6.04	2.17%	339.3
21 Vedanta Lisheen Mining Limited	0.09%	47.15	0.33%	52.2
22 Killoran Lisheen Mining Limited	0.05%	26.57	0.44%	68.5



VEDANTA LIMITED RR Donnelley ProFile	hkrdoc1 11.6.19	HKR racot0ma	23-Jun-2015 23:39 EST		EX99_1 260
FORM 6-K		SNG		rupee8	HTM ESS
					Page 2 of
23 Killoran Lisheen Finance Limited		0.00%	1.71	_	_
24 Lisheen Milling Limited		0.52%	280.86	0.47%	73.11
25 Lakomasko B.V.		0.00%	1.08	(0.00%)	(0.22)
26 Pecvest 17 Proprietary Limited		0.00%	0.00	_	_
27 Vedanta Exploration Ireland Limited					
(Date of Incorporation - 16.05.2013)		0.00%	0.00	_	_
28 Cairn India Holdings Limited					
('CIHL')		35.04%	18,879.08	17.16%	2,684.86
29 Cairn Energy Hydrocarbons Limited		18.25%	9,831.68	12.23%	1,912.78
30 Cairn Lanka (Pvt) Limited		(0.73%)	(395.61)	(3.54%)	(553.61)
31 Cairn South Africa Proprietary		` ´	,	, ,	, ,
Limited		0.01%	6.09	(0.17%)	(27.02)



VEDANTA LIMITEDRR Donnelley ProFilehkrdoc1 11.6.19HKR aquim0ma24-Jun-2015 09:11 EST942837 EX99_1 2619*FORM 6-KSNGrupee8HTM ESSOC

Page 1 of 2

We are VedantaCompany OverviewManagement OverviewStatutory ReportsFinancial StatementsConsolidated

Notes

		Net Assets (Total assets less	s total liabilities)	Share in profit or	loss
		March 31, 20	15	March 31, 201	5
S.		As % of consolidated net	_	As % of consolidated profit/	
	Name of the entity	assets/(liabilities)	Amount (₹ Crore)	(loss)	Amount (₹ Crore)
32	CIG Mauritius Holding Private Limited				
	('CMHPL')	0.00%	0.24	(6.06%)	(948.33)
	CIG Mauritius Private Limited	0.00%	0.70	(6.13%)	(958.38)
	Cairn Energy Australia Pty Limited	0.00%	0.90	0.00%	(0.23)
	Cairn Energy Holdings Limited	(0.00%)	(0.62)	0.05%	7.13
	Cairn Energy Discovery Limited	(0.00%)	(1.37)	(0.00%)	(0.07)
	Cairn Exploration (No. 2) Limited	(0.00%)	(0.15)		_
	Cairn Exploration (No. 6) Limited	(0.00%)	(0.02)	(0.00%)	(0.04)
	Cairn Energy Gujarat Block 1 Limited	0.00%	1.56	(0.05%)	(7.26)
40	Cairn Exploration (No. 7) Limited	0.00%	0.05	(0.00%)	(0.04)
41	Cairn Energy Netherlands Holdings				
	B.V.a			(0.00%)	(0.16)
42	Cairn Energy India Pty Limited		_	· <u> </u>	· <u> </u>
43	CEH Australia Limiteda	<u>—</u>	_	<u> </u>	_
44	Cairn Energy India West B.V.a	_	_	_	_
	Cairn Energy Gujarat B.V.a	<u> </u>	_	<u> </u>	_
46	Cairn Energy Cambay B.V.a	_	_	_	_
	Minority Interests in all subsidiaries	(65.95%)	(35,529.74)	(27.33%)	(4,276.38)
	Associates (Investment as per the	,	,	,	,
	equity method)				
	Indian				
1	Gaurav Overseas Private Limited	0.00%	0.07	(0.00%)	(0.01)
2	Raykal Aluminium Company Private			,	,
	Limited	0.00%	0.11	(0.00%)	(0.01)
	Foreign			(,	(***)
1	RoshSkor Township (Pty) Ltd	0.01%	6.49	0.03%	4.11
	Joint Ventures (as per proportionate	000-10			
	consolidation method)				
	Indian				
1	Madanpur South Coal Company				
-	Limited	0.01%	2.81	(0.00%)	(0.00)
2	Goa Maritime Private Limited	(0.00%)	(0.09)	(0.00%)	(0.01)
3	Rampia Coal Mines & Energy Private	(0.0070)	(0.07)	(0.0070)	(0.01)
5	Limited	0.00%	2.39	(0.00%)	(0.02)
	Consolidation Adjustments/	0.00/0	2.0)	(0.0070)	(0.02)
	Eliminations	(108.82%)	(58,628.80)	(109.44%)	(17,123.24)
	Total	100.00%	53,875.27	(100.00%)	(15,645.77)
	TOTAL	100.00%	55,875.27	(100.00%)	(15,045.77)

- a. Liquidated during the year.
- b. Cease to exist pursuant to Scheme of Amalgamation (Refer note no. 40).
- c. The above figures for Vedanta Limited, subsidiaries, associates and joint ventures are before intercompany eliminations and consolidation adjustments.
- 50 Previous year's figures have been regrouped / reclassified wherever necessary to conform with the current year's classification / disclosure.



VEDANTA LIMITEDRR Donnelley ProFilehkrdoc1 11.6.19HKR aquim0ma24-Jun-2015 09:11 EST942837 EX99_1 2619*FORM 6-KSNGrupee8HTM ESS0C

Page 2 of 2

For and on behalf of Board of Directors

Navin Agarwal
Executive Chairman

D. D. JalanWhole Time Director &
Chief Financial Officer

Place: Mumbai Date: April 29, 2015 **Thomas Albanese** Chief Executive Officer

Rajiv Choubey Company Secretary



VEDANTA LIMITED FORM 6-K 942837 EX99_1 262 24-Jun-2015 01:16 EST RR Donnelley ProFile hkrdoc1 11.6.19 HKR racot0ma

Salient features of subsidiaries pursuant to first proviso to sub section (3) of section 129 read with rule 5 of Companies (Accounts) Rules, 2014

Annual Report 2014-15

VED FOR				_	<u>/// </u>		ע			KK	Donn	ielley	Profi	le ï	1.6.19		SNG		cotun	1a_			4-Jun-Z	JIb	UT	:16 E	51		rupee8	83/
	29	28 Ca				24 Lisheen Milling Limited	23 Killoran Lisheen Finance Limited	22 Killoran Lisheen Mining Limited									13	12	10 THL Zinc Ventures Ltd 11 THL Zinc Ltd		8 Talwandi Sabo Power Limited	Fu		5 Hindustan Zinc Limited	Z	 Thalanga Copper Mines Pty Limited 	_		Name of the S. Subsidiary No Company	
	April to March	April to March	April to March	April to March	April to March	April to March	April to March	January to December	April to March April to March	April to March	April to March	April to March	April to March	April to March	April to March	April to March	April to March	April to March	Reporting Period											
	USD	INR.	N R	INR	INR	USD	USD	USD	USD	USD	ZAR	NAD	NAD	NAD	NAD	NAD	NAD	USD	USD	USD	INR	AED	IN R	INR	USD	AUD	AUD	INR	Reporting Currency	
	3,555.54	1 874 85	32 11	0.13	0.05	0.01	0 00	0.00	0.00	0.00	0.00	0.00	0.00	0.00	0.00	0.00	497.00	79.05	62.59 56.34	0.00	3,206.61	116.52	4.67	845.06	0.14	2.76	0.00	220.62	Share Capital	
	15,323.54	35 176 25	(52 34)	(2.32)	(2.98)	280.85	1 71	26.57	47.15	6.04	716.31	2.92	(1.09)	166.35	(473.79)	2.78	147.96	3,908.58	(3.81) 514.04	1	(125.14)	(9.10)	195.21	42,508.01	2,016.21	(3.65)	8.22	4,149.75	Reserves & Surplus	
	18,619.30	42 403 98	595 45	0.38	0.32	486.19	102 19	89.09	229.08	249.09	1,099.30	3.34	0.37	791.98	515.10	511.30	659.10	3,995.73	4,440.66 14,036.51	0.00	11,507.07	962.72	416.21	48,992.00	2,023.20	4.09	227.16	11,794.40	Total Assets	
	18,619.30	42 403 98	595 45	0.38	0.32	486.19	102 19	89.09	229.08	249.09	1,099.30	3.34	0.37	791.98	515.10	511.30	659.10	3,995.73	4,440.66 14,036.51	0.00	11,507.07	962.72	416.21	48,992.00	2,023.20	4.09	227.16	11,794.40	Total Liabilities	
	2,927.49	12 302 94	24 88 24 88	ı	1	I	I	I	1	I	1	2.47	1	I	1	8.51	1	I		1	61.41	1	12.84	27,253.59	I		I	1	(excluding Investment in subsidiary)	Invostments
	- 10:000	7 806 81	165 91	ı	, 	1.334.17		79.00	79.00	I	813.27	0.52	1.26	1,327.03	209.59	I		ı		1	496.57	6,134.88	543.61	14,788.39	I		5.73	4,818.89	Turnover	
	2,684.86	1 594 36	(0.85)	(1.92)	(0.22)	105.33		95.09	70.20	347.38	107.06	(0.89)	(0.31)	41.09	(225.86)	319.13	318.70	292.54	(0.09) 375.76	1	(38.60)	(17.94)	(44.57)	9,570.12	32.46	(2.15)	(256.48)	(45.66)	Profit/ (Loss) before taxation	
	1 1 1 1 1 1	274 33		ı	1	30.50	l	24.89	16.69	I	32.67	I	I	I	I	I	l	8.27	27.70	1	ı	1			6.82	(0.64)	21.88	(51.66)	Provision for taxation	
	2,684.86	1 320 03	(0.85)	(1.92)	(0.22)	74.83		70.20	53.51	347.38	74.39	(0.89)	(0.31)	41.09	(225.86)	319.13	318.70	284.27	(0.09) 348.06	I	(38.60)	(17.94)	(44.57)	8,178.00	25.64	(1.51)	(278.36)	6.00	Profit after I	
	1	749 94	l	I	I	I	l	I	I	I	1	I	I	I	I	I	l	ı	11	1	I	I	[1,056.33	l		Ι	1	Proposed dividend	
	59.88	59.88	99 99	100.00	100.00	100.00	100 00	100.00	100.00	100.00	74.00	69.00	100.00	100.00	100.00	100.00	100.00	100.00	100.00	100.00	100.00	100.00	100.00	64.92	100.00	100.00	100.00	51.00	% of shareholding	(₹ in Crore)



9 1 262 8* 0C 2 30 Cairn Energy Hydrocarbons
HTM ESS of Limited
Pag 31 Cairn Lanka (Pvt) Limited
Proprietary Limited **VEDANTA LIMITED** 24-Jun-2015 01:16 EST 942837 EX99_1 262 RR Donnelley ProFile hkrdoc1 11.6.19 HKR racot0ma

FORM 6-K SNG rupee8

> April to March
> January to March April to March USD USD 2,139.95 829.74 201.02 7,691.73 (1,225.35) (194.93)17,589.53) 9.23 9.83 17,589.53 9.23 2.04 6,838.77 2,267.96 (553.61) (27.02)355.18 1,912.78 — (553.61) (27.02)11 59.88 59.88 59.88

260



VEDANTA LIMITED RR Donnelley ProFile hkrdoc1 11.6.19 HKR aquim0ma 24-Jun-2015 09:11 EST 942837 EX99_1 263 13
FORM 6-K SNG rupee8 HTM ESS 0

6-ŀ	(SN	G								rupee8		HTI	M ESS OC
	53	52	·	ن	49	. 4	47	4	45	4	43	42	41	4	. w	, v	3/	y (J	35	, ψ	υ.	17 m	Pa	ge 1 of 2
c	3 Twinstar Mauritius Holding Limited								Ç												3 CIG Mauritius Holding Private Limited	Name of the S. Subsidiary Company		We are Vedanta
•	April to March	April to March	April to March	April to March	April to March	April to March	January to December	April to March	January to December	April to March	April to March	Reporting Period												
	USD	INR	USD	USD	ZAR	INR	USD	USD	USD	USD	USD	USD	USD	USD	USD	USD	USD	USD	USD	USD	USD	Reporting Currency		
	37.55	1.25		243.54	0.00	0.01	I	I	I	l	I	I	1.83	1.43	0.07	3.64	0.20	1,902.68	3,696.08	948.10	949.76	Share Capital		
	(13,647.85)	1,642.46	(5.38)	1,151.13	I	(0.94)		l	I	I	I	I	(1.78)	0.13	(0.10)	(3.79)	(1.57)	(1,903.29)	(3,695.18)	(947.40)	(949.52)	Reserves & Surplus		
	28,244.75	1,846.11	635.87	1,409.20	0.00	3.62		l	I	l	I	I	0.06	1.58	0.07	2.02	(1.36)	31.84	0.96	0.80	0.27	Total Assets		
	28,244.75	1,846.11	635.87	1,409.20	0.00	3.62		l	I	I	I	I	0.06	1.58	0.07	2.02	(1.36)	31.84	0.96	0.80	0.27	Total Liabilities		
	l	22.68		I	I	I	I	l	I	I	I	I	1	I	I	Ι	1	I	0.95	I	I	Investments (excluding Investment in subsidiary)		Company Overview
	l	9.09		I	I	I	1	I	I	I	l	I	I	I	I	Ι	I	I	l	I	I	Turnover		
	(9,211.07)	(17.41)	(5.38)	(0.07)	I	(0.04)		l	I	I	(0.16)	(0.01)	(0.04)	(7.26)	(0.04)	Ι	(0.07)	7.11	(0.23)	(958.38)	(948.33)	Profit/ (Loss) before taxation		Management Review
	l	0.02		I	I	I	1	l	1	I	I	I	1	I	I	I	1	(0.02)	l	I	I	Provision for taxation		
	(9,211.07)	(17.43)	(5.38)	(0.07)	I	(0.04)		l	l	I	(0.16)	(0.01)	(0.04)	(7.26)	(0.04)	I	(0.07)	7.13	(0.23)	(958.38)	(948.33)	Profit after taxation		Statutory Reports
		I		I	I	I		l	l	I		I	1	I	1	I	l	I		I	1	Proposed dividend		F St Co
	100.00	100.00	100.00	100.00	100.00	74.00	59.88	59.88	59.88	59.88	59.88	59.88	59.88	59.88	59.88	59.88	59.88	59.88	59.88	59.88	59.88	% of shareholding	(₹ in Crore)	Financial Statements Consolidated



58 57 56

VEDANTA LIMITED 24-Jun-2015 09:11 EST 942837 EX99_1 263 13* RR Donnelley ProFile hkrdoc1 11.6.19 HKR aquim0ma OC FORM 6-K rupee8 HTM ESS SNG

Page 2 55 Sesa Mining
Corporation
Corporat Ireland Limited
Ireland Limited
IMaritime Ventures
Private Limited
Lakomasko B.V. Liquidated during the year

Sterlite Infra Limited and Goa Energy Limited ceased to exist pursuant to Scheme of Amalgamation

Sterlite Infra Limited and Goa Energy Limited ceased to exist pursuant to Scheme of Amalgamation

Exchange Rates as on 31.03.2015: 1 AUD = ₹47.7818, 1 USD = ₹62.5908, 1 AED = ₹17.0447, 1 NAD = ₹5.1768, 1 ZAR = ₹5.1768

Exchange Rates for Cairn India Group represented in S.No. 29 to 47 is 1 USD = ₹62.64 April to March INR USD USD USD IN 37.56 11.50 0.01 0.00 (38.04)2.16 1.08 282.06 10.68 3.19 1.13 0.00 282.06 10.68 3.19 1.13 0.00 0.15 61.17 5.05 (61.15)(37.63)5.34 (0.22) 1.04 0.01

(61.16)

100.00

100.00

4.30 (0.22)

11

100.00

(37.63)

100.00

261



VEDANTA LIMITEDRR Donnelley ProFilehkrdoc1 11.6.19HKR racot0ma24-Jun-2015 05:07 EST942837 EX99_1 26413'FORM 6-KSNGrupee10HTM ESS00

Page 1 of 1

Vedanta Limited (formerly known as Sesa Sterlite Ltd. / Sesa Goa Ltd.)

Annual Report 2014-15

Form AOC - I

Salient features of Associate companies and Joint Ventures pursuant to first proviso to sub section (3) of section 129 read with rule 5 of Companies (Accounts) Rules, 2014

S. <u>No</u>	Name of Associates/Joint Ventures	RoshSkor Township (Pty) Ltd	Gaurav Overseas Private Limited	Raykal Aluminium Company Private Limited	Madanpur South Coal Company Limited	Goa Maritime Private Limited	Rampia Coal Mines & Energy Private Limited
1	Latest audited Balance Sheet date	June 30,	March 31,	March 31,	March 31,	March 31,	March 31,
		2014	2015	2015	2015	2015	2015
2	Shares of Associate/Joint Ventures held by the Company on the year end						
	- Number	50	105,000	12,250	201,362	5,000	24,348,016
	- Amount of investment (₹ Crore)	6.00	0.11	200.94	2.81	0.01	2.43
	- % of holding	50.00%	50.00%	24.50%	18.05%	50.00%	17.39%
3	Description of how there is significant influence	By way of ownership	By way of ownership	By way of ownership	N.A.	N.A.	N.A.
4	Networth attributable to shareholding as per latest audited Balance sheet (₹ Crore)	3.34	0.07	0.11	2.81	(0.09)	2.39
5	Profit/Loss for the year considered in consolidation (₹ Crore)	4.11*	(0.01)	(0.01)	(0.00)	(0.01)	(0.02)

^{*} Considered till March 31, 2015

For and on behalf of the Board of Directors

Navin Agarwal	Thomas Albanese	D. D. Jalan	Rajiv Choubey
Executive Chairman	Chief Executive Officer	Whole Time Director & Chief Financial Officer	Company Secretary



Statutory Reports

Financial Statements

Statement of particulars of employees pursuant to provisions of Section 197(12) of the Companies Act, 2013 read the Companies (Appointment and Remuneration of Managerial Personnel) Rules, 2014

Employed throughout the financial year

FORM	6-K							11 001	mone	y i ioiiio	11.0	5.19		SNG	uqu	41111	0111	u	un	2010	00.10 E0	•
Pratik Agarwal	Umesh Mehta	Sandeep Agarwal	relet Buckley	Ashish Garg	Devendra Singh	Dayanidhi Behera	Sudhir Agrawal	Ramanathan V	P Ramnath	Ashwin Bajaj	A. Thirunavukkarasu	Pramod Unde	Amit Pradhan	Dilip Golani	M Siddiqi	Abhijit Pati	D D Jalan	Thomas Albanese	Sk Roongta	Tarun Jain	Navin Kumar Agarwal	Name
Director	Sr VP M1	Vice President M1	nead - Exploration	Vice President	Sr VP M1	Vice President M1	Sr VP M1	President P	Chief Executive Officer	Director	President	Chief Operating Officer - Iog & Vab	Coo - Iron & Coke Making	Director	Group Director	President P	Chief Financial Officer	CEO	MD	Director Finance	Chairman	Designation of the employee
17028862	17188501	17323596	1/8/1940	18095898	18546214	18776840	20100149	21086593	24853386	25764915	29112278	29839096	32074357	32087106	32721746	33163748	52298030	57999651	60442148	111207743	153123219	Remuneration Received
Regular	Regular	Regular	Contractual	Regular	Regular	Regular	Regular	Regular	Regular	Regular	Regular	Regular	Regular	Regular	Contractual	Regular	Contractual	Regular	Contractual	Regular	Regular	Nature of employment, whether contractual or otherwise
B.Sc EconCertify Securities & Derivatives	B Sc-Chemistry + Dip in Bus.Mngt	B Com, CA CS ICWA	Geophysics '93, B.Sc Honors - Geological Mapping'94	B.Com, CA	BE-Electrical	BE-Metallurgy & Materials	BE-Mech, Gr Dip Materials Mgt, MBA-Mktg	B Sc-Math, CA	B.Tech., (Chemical) PGDM (Marketing & Finance)	M Sc Engg-Manufacturing Mngt + PGHSM- System Mngt	BA, MSW	B.E.(Mechanical)'83, AMIE'83, ICWA INTER'86	MSc (Physics)	BE(Mech)MNR College, NITIE (Ind/Engg/), Mumbai	BE-Mechanical, MBA-HR	B.Tech(Chemical) + MBA	B. Com, CA	Bachelors Degree in Mineral Economics & Master in Mining Engineering from University of Alaska	BE	B.Com, ICWA, CA, CS	B.Com, Owner/ President Management Program Harvard University	Qualifications and experience of the employee
01.10.2004	27-Oct-03	1-Oct-01	3-Aug-11	24.02.2003	28-Sep-04	16-Oct-06	3-Sep-02	22-Jan-92	08.09.2011	26.10.2009	24.06.2010	3-Aug-09	15-Jan-90	03.04.2000	01.09.2011	11-Mar-08	15.12.2000	01.04.2014	2-Jun-11	01.04.1984	01.08.2003	Date of commencement of employment
33	57.0	44.2	4	1 6	57.9	55.3	54.6	55.0	55	40	54	51	60	49	61	51.3	59	57.5	2	55	53	Age of such
Manro Haydan Trading Co		Electrical Mfg. co. ltd as DGM	Eastern fron Limited, Sydney	Essar Oil Ltd	General Manager	NALCO as Sr.Engineer ALBA as Superitendent	Usha Beltron Ltd as DGM	Coimbatore Agro Industries Ltd. As Manager-A/cs	JK Paper LTD	GMAC FINANCIAL SERVICES	Apollo Hospitals Enterprise Limited	KCM, Zambia	Wholetime Director - Sesa Goa Ltd	Hindustan Lever Ltd	Hindustan Copper	Hindalco Ltd	Indo Gulf Corporation	Rio Tinto	SAIL	Kalapatru Constructions Overseas (P) Ltd	NA	Last employment held by such employee before joining the company



 VEDANTA LIMITED
 RR Donnelley ProFile
 hkrdoc1 11.6.19
 HKR aquim0ma
 24-Jun-2015 09:13 EST
 942837 EX99_1 265
 18*

FORM 6-K SNG HTM ESS OC

99 1 265 18*

HTM ESS 0C
Pag 2 O Sai Mangipudi
Pag Jayakrushna Mohanty
Subrata Banerjee Bimalanada Senapati Vice President M1 Vice President M1 Vice President M1 Vice President M1 Coo Operations Sr Vice President, Head-15317141 14621260 14351652 13965443 13429426 13401221 Regular Regular Regular Regular Regular Regular MBA-HR
B.Tech-Mining, PGD-Mkt &
Fin
BE-Mechanical
B.Tech., PGDBM
BSC-MCA B Tech- Chemical, M Tech - Chemical 23-Nov-06 06.01.2010 17-Jan-03 22-Aug-95 10-Nov-10 8-Dec-04 54.7 46 50.3 50.8 49.2 Hari Machines Ltd
Reliance Industries Ltd as
VP
NALCO as Chief Manager
United Breweries
ICI India Ltd as ERP
Manager
HINDALCO



VEDANTA LIMITED FORM 6-K 942837 EX99_1 266 RR Donnelley ProFile hkrdoc1 11.6.19 HKR valdj0ma 24-Jun-2015 04:44 EST

TA L	_IIV	ЛIT	Έſ	<u> </u>				RR	Don	nell	ev	ProF	File	hkro 11.6	loc1			HKR	val	dj0ma	2/	1-Jı		2015 ()4:44	EST		_		20			KoutJg(37 EX99 1 2	266
-K								1			-1			11.0	.10			SNG		-Jenn			6								_		HTM	ESS
	Sarada Mohanty	Lalita Correia Afonso	Jigar Shah	Vivek Saxena	Hunny Wadhwani	Rajeev Sharma	V Rajendran.	D Dhanavel	Uttam Nayak	Shailesh Mittal	Bhabani Acharya	Sauvick Mazumdar	Roma Balwani	Arun Bhatt	Anna Acronol	Aniruddha Ioshi	Vijay Gupta Ianmejaya Dalai	Jajneswar Dash	Asok Nayak Srinivas Narkedamalli	Bijneswar Mohanty	N Day	Sarvjit Singh Bedi K K Dave	Deepak Kumar	Deodatta Padgaonkar	Rajeev Nayan	Ra Arockiam	Gobinda Pal	K A Chowdarv	Ankit Agarwal	Rahul Sharma	Athar Shahab Anshu Goel	G.venkat Keddy	Page	
	General Manager M2	Associate Vice President - Corp	Agm	General Manager M2	General Manager	General Manager M2	Head – Asset Optimisation, Projects And Industrial Engineering	Associate Vice President	General Manager M2	Associate Vice President	Associate GM M3	Deputy Chief Operating Officer	Executive Vice President	Associate VP M2	Affairs Vice President	Vice President - Cornorate	Vice President General Manager M2	General Manager M2	Associate VP M2 Associate VP M2	General Manager M2	COO es di anca i rodinati	General Manager	Associate VP M2	Vice President	Vice President M1	Vice President - Commercial	Associate VP M2	Vice President M1	Associate Vice President	Sr VP M1	Associate Vice President	Vice President MI	Designation of the employee	Annual Report 2014-15
	7816326	7889213	7990612	7992205	8057408	8133708	8261111	8369344	8679811	8851069	8895928	9292291	9346623	9422992	0570001	0636631	9762223 9742887	9863156	9866495	11198336	11210270	11534966	11541361	11810547	11818105	12155958	12178260	12755975	12789869	12915079	13295569	13310963	Remuneration Received	
	Regular	Regular	Regular	Regular	Regular	Regular	Regular	Regular	Regular	Regular	Regular	Regular	Contractual	Regular	Pogular	Regular	Regular	Regular	Regular	Regular	rogum	Regular	Regular	Regular	Regular	Regular	Regular	Regular	Regular	Regular	Regular	Regular	Nature of employment, whether contractual or otherwise	
	B Sc ICWA	CA'87	CA	BE-Metallurgy & Materials	CA '04 (May)	BE-Mechanical, MBA-Material	B.E.(Mechanical) ² 88	BE-Mettalurgy	BE-Mechanical	Msc, (physics, Electronics)	BE-Metallurgy	B Tech (Mining)'94, I cls	PGD in Maketing	PGDIP-Social Work & PGDIP-Mass Comm	MMC'85	B Tech - Mining 78 1st cle	CA '92 B Sc Engo-Metallurov	BE-Mechanical	BE-Instrumentation B Sc Engg-Metallurgy	BE-Electrical, PGDM- Marketing	Mining, 1989 PGDIM - Management & Marketing, 2000	CA '01, MBA '07	B Com CA, CS & CFA	BE (Chem) '95, MBA (Mkt)	Phd-Industrial Sociology, MSW	PGHSM'93 & M.Sc Engg (Eng Mfg. Mngt)'03	BE-Metallurgy & Materials	BE-Mechanical	BBA; International	BE - Electrical	BE PGDM	BE - Electrical	Qualifications and experience of the employee	
	22-Jun-07	1-Jun-90	11-Dec-04	21-Jan-98	4-Oct-04	31-Aug-09	6-Jan-10	5-Aug-96	27-Sep-10	26-Aug-91	10-Jun-10	1-Sep-94	1-Apr-14	2-Jun-11	18 In. 10	3-Ind-93	11-Dec-09	20-Sep-07	24-Nov-04 1-Aug-13	1-Oct-07	10 9411-12	28.12.2011 16-Jan-12	22-Mar-12	26-Feb-01	26-Jul-11	1-Sep-13	18-Aug-11	18-Dec-03	1-Oct-07	10-Jul-98	2-Dec-13	12-Dec-08	Date of commencement of employment	
	47.9	51	36	42.6	34	42.3	48	41	45.8	47	50.2	43	62.0	54.7	4 5	50	49 52 9	46.8	53.8	45.8	ţ	37 49	37.3	41	54.2	46	49.2	44.8	32	41.9	4/ 37	48.8	Age of such employee	
Dy.Mgr	Neelachal Ispat Nigan Ltd as	Winco Limited		•	•	Grasim Industries Ltd as	Sterlite Industries (India) Ltd, Tuticorin		Hindalco Industries Ltd as GM-Engg		NALCO MOZAL	Nii	Mahindra	Jindal Group as Head-Corp	VAI Theremande	Vizag Steel Plant	NAI CO as Sr Engineer	NALCO as Manager	BHP Billiton	NALCO as Manager	Food Minney	Credit Suisse Fissel Mining & Industries	E&Y	Herdillia Chemicals Ltd	Grasim Industries Ltd as sr VP-HRM	VAL - Jharsuguda	NALCO as Sr.Mgr	Hindalco Ltd	Deutsche Bank	AKSH Optical fibre Limited	City Groun	PI Indorama as Business Head	Last employment held by such employee before joining the company	



942837 EX99 1 267 12* **VEDANTA LIMITED** 24-Jun-2015 09:13 EST RR Donnelley ProFile hkrdoc1 11.6.19 HKR aquim0ma FORM 6-K

OC HTM ESS Page 1 of We are Vedanta Sandeep Modi Rohit Parmar Sidharth Mande Sanjay Kumar Karn Kamal Dewangan Rajiv Choubey V. Krishnan V Prem Kumar Sambasiva Rao Gadde Rajiv Dubey Ather Khusro Balla Soma Sankar Sreen Navanath Vhatte D Ravindranath Shivanand Gadag Dilip Kumar Mohanty Mr P Divakaran Suresh S Suresh Bose Manoj Agarwal Vivek Mishra Deepak Bhatt Mr Kamal Jain Rama Sankara Rao Ajay Kumar Jajoo Chandrasekhar Sahoo Subhendu Mishra Deepak Kumar Singh oseph Chettupuzha /inod P Wagh ooja Somani .sumathi Associate GM M3 General Manager General Manager Associate GM M3 Associate Vice President General Manager General Manager M2 General Manager Associate VP M2 General Manager M2 General Manager M2 General Manager M2 Associate Vice President Head - Value Addition General Manager - Projects General Manager Associate GM M3 Associate Vice President General Manager General Manager M2 General Manager Vice President - Corporate Aff Associate GM M3 Avp - Projects Vice President Associate VP M2 Business Exploration Associate Vice President -General Manager Associate Vice President -Associate Vice President General Manager M2 Head - Iron Ore Karnataka Designation of the 6268834 6251931 6241218 6616549 6572106 7060275 6983185 6803969 7292586 7288721 7279311 7313590 7313508 7774481 6642566 7349980 7463400 6216918 6221962 6452314 6553148 7510274 Remuneration 7069149 7246204 7354267 7567308 7612960 746559 7501389 1697543 Received Regular Regulai Regular Regular Regulai Regular Regular Regulai Regular Regular Regulai Regular Regular employment, whether or otherwise contractual Nature of CA BE, PGDMM Marketing MBA BE-Electronics & Communication CA BE-Electrical BE-Mechanical, MBA-Mkting BE-Civil BE-Mechanical MSc (Geology)'88 B.E.(Chemical), MBA B.Com., CA BE-Mechanical B Sc - Chemistry BMS BE-Mechanical BE-Mechanical **BCOM LLB ACS** Dip. In Safety &Security B.Tech., MS (CHEMICAL) BE, MBA BE- Mechanical BE-Mechanical Dip Elec Engg'84, PGDM'00 B.Sc-Engineering-Mechanical B Com CA CS BE(Mining) 94 1 MMC 99, PGDPM 04 BE-Electronics BE - Mechanical BE-Chemical Finance'97, CFA'00 BA Socialogy, MA HR (Marketing) ICWA'97, MBA – Overview Company Qualifications and experience of the AMIE'89 Management Review 5-Oct-87 22-Aug-12 9-Jun-97 7-May-99 23-Feb-05 29-Nov-07 17-Sep-99 12-Feb-01 29-Aug-11 26-Jul-94 30-Dec-93 9-Jun-03 7-Sep-07 14-01-85 2-Mar-92 1-Jun-01 1-Jul-11 01-02-02 2-May-05 30-Oct-06 2-Feb-06 1-Apr-14 5-Jun-03 23-Feb-09 1-Mar-84 27-Sep-10 17-Nov-0² 1-Feb-94 11-Oct-02 18-Aug-04 19-Oct-06 10-Nov-98 of employment commencement Date of Statutory Reports employee 42 Age of such 46.8 55.9 41.9 40.8 57 43 48.2 37 42.9 46.9 45 45.9 41 53.3 35 39 32. 54 51 44.7 44.6 42.5 33 49 53 51 57 34 50 40 46 NALCO M/s Indo Rama Synthetics 6 Indsil Electrosmelts Ltd Kalyani Steels Ltd ISRO H R Doddanavar, Doni Iron Ore Mines NA Ltd Caterpillar India Pvt L & T Cements Ltd as Mech as GM - Legal & CS Sterlite Industries India Ltd AP Rayon, Kamalapuram as SISCOL Sterlite Industries (India) IPCL Nestle India Engineer Indian Navy Mahendra Holidays and Chief Mgr-F A/cs Alpha Overseas Compy) Century Textiles & Limited EIH Ltd as Dy.Project Asst. Mgr Ltd, Tuticorin Division (B.K.Birla group Industries Limited – Cement International (P) Ltd as Last employment employee before held by such Statements Financial



942837 EX99 1 268 12* **VEDANTA LIMITED** RR Donnelley ProFile 24-Jun-2015 04:44 EST hkrdoc1 11.6.19 HKR valdj0ma OC FORM 6-K SNG HTM ESS

Vedanta Limited (formerly known as Sesa Sterlite Ltd. / Sesa Goa Ltd.)

Annual Report 2014-15

eg

eg Sanjiv Kothari Manish Patil Name Pratap Rane 7 Pankaj Singh Ashok Goyal C Prabakaran Gr Arun Kumai Keith Mendes Goutam Das Ashesh Padhy Rajesh Sonka Suresh Rathi Jaydev Saha Chandra Sekhar Chitnis Harjinder Singh Vikas Goswami Satish Thaipurat Satyajit Ganguly P K Narasimha Raghavan Mathews Pinto Anand Soni Neha Bhandari Employees who were employed for the part period of the year – with remuneration above 5 Lakhs/pm Associate GM M3
Associate VP M2
Associate GM M3 Company Secretary & AVP HSEC Sr VP M1 Head - Infrastructure and Associate GM M3 VICE PRESIDENT Associate VP M2 Deputy CFO Associate General Manager Associate GM M3 Ship building Head- Marine Operations & Vice President M1 AGM-Plant Maintenance PRESIDENT Vice President M1 Associate GM M3 Associate GM M3 Logistics ASSOCIATE VICE Associate Vice President Vice President Head Administration - Vh Designation of the Designation of the employee 5113648 4202807 5162575 8392533 3311628 2936984 6568819 8459603 8497395 8487113 6050038 6167768 6558898 9381515 Remuneration Remuneration 5996561 7098113 7887016 7889661 14712798 6071207 7907956 Received Received Regular or otherwise employment, or otherwise employment, contractual contractual Nature of Nature of whether whether BE-Mechanical BE-Electrical B COM CA CS CA B Sc Engg-Electrical BCom CA BE - Mech, MBA- HR, BTech (Hons) Mech'85, MBA Finance'88 LLB'79, ACS'85 B Sc,Phd Ecology & Environment'94, PGDM BE-Metallurgy & Materials Diploma in Engineering Engineering'77 Diploma Mechanical CA, ICWA M.Sc. Agriculture '90, PGD-B Sc - Botany Examination **Boilers Operation Engineers** PhD Anthropology Engineering'74 Diploma Mechanical PGDBM-Finance BE-Mechanical Qualifications and Qualifications and experience of the experience of the employee employee 01-Jun-02 06-Dec-07 02-Jun-03 01-Aug-13 30-Sep-95 7-May-02 19-May-01 18-Jan-13 09-01-80 04-23-01 02-Dec-10 02-15-94 07-02-79 05 - 12 - 9904 - 15 - 9103-Oct-13 2-May-13 16-Jun-03 19-Apr-08 14-Feb-83 3-Oct-2003 1-Feb-14 of employment commencement of employment Date of Date of Age of such employee 57 55.3 employee 45.0 such Age of 43.0 43.0 58.1 50.8 34.8 36.1 44 58.0 53 37.8 58.0 58. 59 60 58 39 GE NA Rangara Industries Pvt Ltd Zuari Agro Chemicals Ltd. Hindalco Industries Ltd MACT Bhopal NTPC Ltd Hindalco Industries Ltd MALCO Herdillia Chemicals Ltd Goa Shipyard L.td LANCO Power Mandovi Pellets Ltd Adani Mines Mukund Ltd Marico Kape, Bahrain Eicher Farm Machinery Essem Coated Steels oining the company oining the company employee before Last employment employee before Last employment held by such held by such



 VEDANTA LIMITED
 RR Donnelley ProFile
 hkrdoc1 11.6.19
 HKR aquim0ma
 24-Jun-2015 09:13 EST
 942837 EX99_1 269
 15*

 FORM 6-K
 SNG
 HTM ESS
 0C

4

Page 1 of 1

We are Vedanta Name Rashmi Mohanty Kamal Pal Hoda Manish Gupta Sharad Gargiya Niranjan Kumar Gupta Phillip Turner Rajesh Padmanabhan Neelesh Talathi Kishore Kumar President & Group CHRO Chief Financial Officer AVP Group Head S & O Health Head Group Treasury (SVP) AGM Logistics CEO - Iron Ore Business Head - Marketing & Sr VP M1 Designation of the 2833079 710536 11786229 11306448 8156400 Remuneration Received 4823264 16868253 5639259 15310970 Regular Regular Regular Regular Regular Regular Regular Regular Nature of employment, whether Contract or otherwise contractual BE, PGDM CA BE-Production'91 ACS B.Com, CA'85 MBA ICWA'94, CA'96 management B COM ACA, AICWA, Occupational hazard Occupational Hygiene and Applied Science, Diploma in Overview Company Qualifications and experience of the employee Management Review 16-Jun-14 07-01-14 05-Aug-98 07-01-14 2-Feb-15 12-Mar-15 09-17-14 02-01-15 01-Jul-14 commencement of employment Date of Statutory Reports employee 57.6 Age of such 53424047 4 42 34 52 Household category, Unilever London from '12-Jun'14 Aggeneys Philips India Udaipur Capgemini JK Tech Hindustan Zinc Limited, Unilever Global Finance director, Zinc International, joining the company Last employment held by such employee before Statements Financial

 ω Percentage of equity share held by the employee in the Company within the meaning of clause (iii) of sub rule (2) above - Not Applicable

Whether any such employee is a relative of any director or manager of the Company and if so, name of such director or manager - Nil



VEDANTA LIMITED HKR laydl0ma 24-Jun-2015 12:20 EST 942837 EX99 RR Donnelley ProFile FORM 6-K

CRISIL RESEARCH

SNG

Portfolio Credit Quality Analysis

Very Good

Portfolio Credit Quality

Sesa Sterlite Limited

CRISIL Research certifies that for the Financial Year 2014-15, the overall credit quality of Sesa Sterlite Limited's treasury portfolio of fixed income investments has been evaluated as 'Very Good' (highest safety from credit default on CRISIL's 4 point scale*)

Sandeep Sabharwal

Sandeep Sabharwal Senior Director, CRISIL Research

The credit quality of fixed income investments is classified into a 4 point scale of 'Very Good', 'Good', 'Average' and 'Below Average'

Disclaimer: CRISIL Research, a division of CRISIL Limited (CRISIL, a Standard and Poor's Company) has taken due care and caution in the portfolio credit quality analysis (Analysis). Information has been obtained by CRISIL from sources which it considers reliable. However, CRISIL does not guarantee the accuracy, adequacy or completeness of any information and is not responsible for any errors or omissions or for the results obtained from the use of data. CRISIL especially states that it has no financial liability whatsoever to the subscribers/users/transmitters/distributors of the Analysis.



VEDANTA LIMITEDRR Donnelley ProFilehkrdoc1 11.6HKR malig0ma24-Jun-2015 00:04 EST942837 EX99_1 2711*FORM 6-KSNGHTM IFV00

Page 1 of 1

Vedanta Limited

(formerly known as Sesa Sterlite Ltd. / Sesa Goa Ltd.)

CIN: L13209GA1965PLC00044 Sesa Ghor, 20 EDC Complex, Patto, Panaii

Patto, Panaji, Goa 403001, India. Tel. +91 832 2460601